



CORE VALUES

ACCOUNTABILITY

Wigton is transparent, accountable and committed to always acting in the best interest of its stakeholders, to include its shareholders and employees.

RESPECT AND TEAMWORK

Wigton strongly believes that as a team the Company achieves more. As a team we drive positive behaviours and demonstrate respect for each other.

INTEGRITY

Wigton, its Directors and team members demonstrate sound moral/ethical principles which are the foundation on which the Company engenders responsible action as well as strong relationships and trust.

SAFETY FIRST

Wigton firmly believes that a successful company must have an excellent safety programme and record. At Wigton, safety is paramount and integral in day-to-day activities.

ENVIRONMENTALLY RESPONSIBLE

Wigton maintains a clean energy wind energy generation facility. All operations of the Company seek to preserve the environment and alleviate the negative effects of climate change. Wigton's current wind energy generation also accounts for a reduction in the use of fossil fuels by more than 100,000 barrels of oil per year and avoids emittance of more than 120,000 tonnes of carbon dioxide annually.







CONTENTS

1. ABOUT US	1
Wind Generation	3
Training Lab	3
Diversification	3
2. NOTICE OF ANNUAL GENERAL MEETING	5
3. DIRECTORS	
Chairman's Message	7
Directors' Profiles	9
Directors' Report	15
4. CORPORATE DATA	17
5. GOVERNANCE	
Corporate Governance Report	21
6. REPORTS OF THE BOARD SUB-COMMITTEES	32
7. BUSINESS OPERATIONS	
Managing Director's Message	41
Management Team	43
Human Resources	45
Corporate Social Responsibility	47
Health, Safety and Environmental Management	48
Performance Highlights	49
Six Year Statistical Review	50
8. MANAGEMENT DISCUSSION & ANALYSIS	51
9. SHAREHOLDINGS	63
10. FINANCIAL STATEMENTS	65



Wigton acknowledges the need to diversify, this includes projects and initiatives in other sources of renewable energy, green energy & clean technologies.

WIND ENERGY GENERATION

Wigton owns and operates a 62.7MW wind energy generation facility situated in Rose Hill Manchester which supplies electricity to the Jamaica Public Service Company Limited and by extension the national grid. The facility is comprised of three (3) wind energy generation plants, more particularly described below.

	Capacity	Year of Installation	Number of Wind Turbines	Rating of Wind Turbines	Type of Wind Turbine
Wigton I	20.7MW	2004	23	900kW	NEG Micon NM52
Wigton II	18MW	2010	9	2000kW	Vestas V80
Wigton III	24MW	2016	12	2000kW	Gamesa G80

During the year, the Company was able to sell carbon credits verified from certain years of its Wigton I and II renewable energy operations. The Company sold 308,000 tonnage of carbon credits for a total of \$137.4Mn.

TRAINING LAB

The Wigton Renewable Energy Training Lab which was established in 2016 is a modern and advanced training facility situated at Wigton's wind energy generation facility in Rose Hill, Manchester. The Training Lab offers practical and theoretical courses in the core areas of renewable energy with training being offered through workshops, seminars, lectures, practical lab work and tours of the facility.

The courses offered at the Training Lab are assured and recognized by City and Guilds and are therefore in accordance recognized globally standards which meet the expectations of organizations across the world.

During the year Wigton facilitated a number of training sessions to organisation and institutions such as the Human Employment and Resource Trust/National Training Service and Training Agency. Tours were also facilitated for representatives of the Canadian High Commission to Jamaica and the University of Technology, Jamaica - Caribbean Sustainable Energy and Innovation Institute.

DIVERSIFICATION

Wigton has acknowledged the need to diversify its business, this includes undertaking or getting involved in projects and initiatives in other sources of renewable energy, green energy and clean technologies either on its own or through partnerships.



L-R: Alan Abad, Senior Project Manager of ABB Limited, Juan Mosquera, Consultant of FMCL, Zachary Harding, Director of FMCL and Carev Escoffery, Director and Chief Financial Officer of FMCL accept equipment from ABB Limited, FMCL's charge infrastructure supplier.

INVESTMENT IN JOINT VENTURES

In April 2022 Wigton partnered with Innovative Energy Company DBA IEC SPEI Limited (IEC).

A contractual joint venture specifically for the design, supply, installation, testing and commissioning of a two-megawatt (2MW) solar photovoltaic system at the Norman Manley International Airport was established by Wigton and IEC. The project was successfully completed during the year and resulted in a profitable return on the working capital contribution of the Company.

Wigton and IEC also established the Wigton-IEC Joint Venture, a registered business name, which will implement green energy projects locally. During the year, the Joint Venture was successful in its bid to Design, Supply and Install Distributive Solar Photovoltaic Systems plus Storage at certain Essex Valley Agriculture Development Project locations. The completion of which is currently underway.

The Joint Venture continues to pursue green energy projects which will yield significant returns.

As Wigton continues its diversification strategy and plans, it will continue to seek opportunities for its sole undertaking and collaboration(s) on projects with experienced firms.

INVESTMENT IN ASSOCIATES

Wigton in March 2022 invested in Flash Holdings Limited (FHL) by acquiring a twenty-one percent (21%) shareholding in the entity. FHL is a St. Lucian company that is the sole shareholder of Flash Motors Company Limited (FMCL), a Jamaican company, that distributes electric vehicles.

From the commencement of business operations up to March 31, 2023, FMCL completed the sale of overfifty (50) electric motor vehicles in Jamaica and executed charge infrastructure implementation at relevant locations of entities, including the Inter-American Development Bank (Jamaica), the Jamaica Public Service Company Limited, Carreras Limited and the University of the West Indies, Mona.

FHL continues to actively develop its electric motor vehicle distribution and charge infrastructure development business locally and regionally and projects future profitability in the industry.





Supply of solar panels for the Essex Valley Agriculture Development Project; a solar photovoltaic implementation project being executed by the Wiaton-IEC Joint Venture under contract with the Ministry of Agriculture and Fisheries.

AMENDED AND RESTATED NOTICE OF ANNUAL GENERAL MEETING

NOTICE is hereby given that the 2023 Annual General Meeting of the Company will be held virtually on the 22nd day of March, 2024 at 11 a.m. to consider and, if thought fit, pass the following Resolutions:

To receive the Audited Financial Statements

Resolution No. 1: "THAT the Audited Financial Statements for the year ended March 31, 2023 and the Reports of the Auditors and Directors thereon be and are hereby adopted."

To ratify and declare Dividends

Resolution No. 2: "THAT the dividend of J\$0.005455 per ordinary share paid on January 6, 2023 be and is hereby ratified and declared final for the year ended March 31, 2023."

To elect Directors

Resolution No. 3: "THAT M. Georgia Gibson Henlin, who retires by rotation, be and is hereby re-elected a Director of the Company."

Resolution No. 4: "THAT Jacqueline M. Stewart Lechler, who retires by rotation, be and is hereby re-elected a Director of the Company."

Resolution No. 5: "THAT Omar Azan, who retires by rotation, be and is hereby re- To appoint Auditors and authorize the Directors elected a Director of the Company."

In accordance with Article 105 of the Company's Articles of Incorporation, Mrs. Allison Philbert and Mr. Joseph Issa, having been appointed by the Board of Directors effective February 5, 2024, retire from office and being eligible, offer themselves for re-election and appointment.

Resolution No. 6: "THAT Allison Philbert, retiring pursuant to Article 105 of the Company's Articles of Incorporation, be and is hereby re-elected a Director of the Company."

Resolution No. 7: "THAT Joseph Issa, retiring pursuant to Article 105 of the Company's Articles of Incorporation, be and is hereby re-elected a Director of the Company."

To fix the remuneration of the Directors

Resolution No. 8: "THAT the amount included in the Audited Financial Statements of the Company for the year ended March 31, 2023 as remuneration to the Non-executive Directors for their services as Directors be and is hereby approved."

Resolution No. 9: "THAT the fees of the Non-executive Directors for the year ended March 31, 2025 be fixed by the Nominations, Compensation and Human Resources Committee of the Board of Directors."

to fix the remuneration of the Auditors

Resolution No. 10: "THAT Pricewaterhouse -Coopers, Chartered Accountants, having agreed to continue in office as Auditors, be and are hereby appointed Auditors for the Company to hold office until the conclusion of the next Annual General Meeting at a remuneration to be fixed by the Directors of the Company.

To consider any other business which may properly be transacted at an Annual General Meeting of the Company.

Dated this 28th day of February, 2024

BY ORDER OF THE BOARD

Shaneek Clacken Company Secretary

Registered Office: 36 Trafalgar Road, Kingston 10, St. Andrew

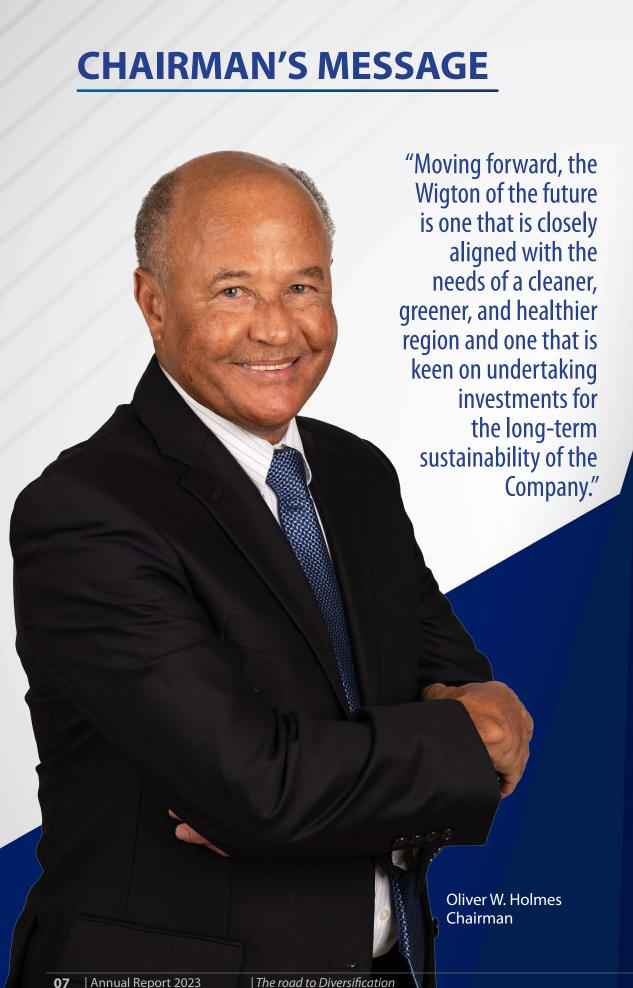
IMPORTANT NOTICE TO ALL **SHAREHOLDERS:**

This Annual General Meeting will be a virtual meeting in respect of which the following shall

- (a) Attendance: All shareholders of the Company wishing to attend the meeting may join the said meeting by electronic means.
- (b) Electronic Access to the Meeting: All shareholders may register their interest in attending the meeting virtually at https:// iteneri.com/wigton. For more information on how to access the meeting by electronic means please visit the Company's website at www. wwfja.com.
- (c) Voting by shareholders at this Annual General Meeting shall take place in the following manner:
 - (i) Upon registering to attend the meeting at https://iteneri.com/wigton whereby voting may be done prior to or during the meeting;

- (ii) Completion of the Form of Proxy circulated herewith and accessible from the Company's website at www.wwfja.com indicating their Proxy, to include the Tax Registration Number of the Proxy, and how the shareholder wishes to vote in respect of each of the resolutions set out in the Amended and Restated Notice of the Annual General Meeting.
- (d) Shareholders voting by way of the Form of Proxy may complete the Form of Proxy. The person so authorized as proxy shall be entitled to exercise the same powers as the shareholder whom he/ she represents. The shareholder must deposit the completed Form of Proxy in the drop box at 36 Trafalgar Road, Kingston 10, St. Andrew, Jamaica or via email to wigton.info@wwfja.com no later than forty-eight (48) hours before the date of the meeting. The Form of Proxy should bear stamp duty of \$100.00 which may be paid by adhesive stamps which are to be cancelled by the person signing the Form of Proxy.
- (e) Shareholders may submit questions to the Company by email at wigton.info@wwfja.com. Questions received prior to and during the meeting will be answered in the meeting in the time allotted by the Chairman for questions. Otherwise, answers to questions will be posted on our website at www.wwfja.com after the meeting.
- (f) Updates: Please consult the Company's website for updates regarding this Annual General Meeting.

05 | Annual Report 2023 The road to Diversification Annual Report 2023



Dear Shareholders,

2022/2023 Annual Report.

by its key objective of overseeing the execution of plans to transition the Company to a more diverse income generating platform for shareholders.

While the Board is cognisant of the overarching deliverable of profitable operations and returns, it remains committed to ethical, transparent and accountable operations. Accordingly, to ensure appropriate corporate governance and the exercise of the functions of the Board, the Board reviewed the Corporate Governance Structure policy document and also started the preparation and review process for policies related to sexual harassment and data protection, during the In 2022/2023, we continued our altruistic and year. It is noted that the Company continues to meet its statutory and compliance obligations and continues to maintain safe and profitable operations.

In an effort to strengthen the capacity of the Board of Directors and to ensure diversity and strategic leadership, a new Director, Mrs. Mariame McIntosh Robinson, was appointed to the Board effective November 1, 2022 and was reappointed by you our shareholders at the Annual General Meeting conglomerate with successful clean energy and of the Company held on April 5, 2023. While we welcomed a new Director, we later had to express our farewell to Mr. Gregory Shirley who retired from the Board of Directors effective May 24, 2023 by virtue of having reached the retirement age for Board Directors. Mr. Shirley served in all respects with excellence, and we thank him for his guidance, support and contribution during his tenure.

Exchange, the Company has always endeavoured to declare a dividend for the benefit of shareholders which it has done, save for the financial year ended March 31, 2021. The Board is, therefore, pleased to have paid out a dividend of J\$0.005455 per Sincerely, ordinary share on January 6, 2023 representing an annual dividend yield of 0.727%.

The Company focuses on deleveraging and practices appropriate financial management and capital allocation. To this end, the Company

continues to see the benefits of the restatement of its Bonds in 2022 through the reduction in Finance On behalf of the Board of Directors, I present the Expenses by \$39.3Mn or 8.5% during the year notwithstanding an overall increase reflected in the Audited Financial Statements due to the gain on The Board of Directors of Wigton has been driven the said restatement in 2022. Additionally, during the period, the Company received a reaffirmation of its creditworthiness ratings by Caribbean Information and Credit Rating Services Limited. The ratings on the Company's Bonds remain as jmA (Local Currency Rating) on the Jamaica/ national scale and CariBBB (Local Currency Rating) on the regional rating scale. The ratings remain driven by the Company's leading position as an independent renewable power producer in Jamaica, its solid track record of profitability and above-average return metrics, healthy liquidity and strong debt servicing capacities.

> corporate social responsibility initiatives, focusing mainly on education and community development.

> Moving forward, the Wigton of the future is one that is closely aligned with the needs of a cleaner, greener, and healthier region and one that is keen on undertaking investments for the long-term sustainability of the Company. We still have a long way to go, but with more projects, we will achieve the vision of being a profitable, regional other investments.

I conclude by thanking all our stakeholders for continuing to repose their faith in Wigton and commit, once more, to the strategic positioning of the Company to take advantage of opportunities and partnerships that will spur growth. I also thank our passionate and talented team members for their continued dedication to driving the success Since Wigton's listing on the Jamaica Stock of Wigton and, to my fellow Board members, thank you for your collaboration and commitment. We look forward to continuing on this journey on the road to diversification and long-term growth.

Oliver W. Holmes Chairman

DIRECTORS' PROFILES



Oliver W. Holmes, B.Sc., M.Sc. Chairman



Earlintgon Barrett, B.Sc.Managing Director



Gregory Shirley, B.A., MBA



Jacqueline M. Stewart Lechler, CD, J.P.

Appointed: January, 2019

Mr. Holmes is a finance and management specialist who has contributed significantly to the development of the financial and commercial sectors of the Jamaican economy over several decades. His career includes executive and leadership roles at Citibank Jamaica, where he led the bank's operations in the areas of corporate banking, lease financing, centralized operations, financial control and as head of the Bank's regional internal audit team.

Following his career at Citibank Jamaica, Mr. Holmes assumed the position of Chief Operating Officer at Manufacturers' Merchant Bank Limited where he participated in growing the bank into one of the leading merchant banks in Jamaica. In his current role as Managing Director of Capital Options Limited, a financial advisory firm he founded in 1997, he leads transactions in capital raising, mergers and acquisition, private equity, real estate development and financial advisory services for the firm's corporate clients.

Mr. Holmes contributes to the Jamaican market through directorships on publicly listed and private companies. He also serves on the Boards of Allied Insurance Brokers Limited, as Chairman, and Barnett Limited and Bagatelle Limited, as a Director.

He is a former guest lecturer in the Department of Management Studies at the University of the West Indies, Mona (UWI) and the University of Wales, MBA Programme. He holds a Bachelor of Science Degree in Management Studies and a Master of Science Degree in Accounting from the UWI. A sports enthusiast, Mr. Holmes has competed in several sporting activities in Jamaica.

Mr. Barrett, an engineer with over forty (40) years of experience, has been at the helm of Wigton for more than twelve (12) years. He holds a Bachelor of Science Degree in Electrical Engineering from the Milwaukee School of Engineering, Wisconsin, USA. He received senior management training from the Kellogg Graduate School of Management, Northwestern University and the University of Illinois at Urbana-Champaign.

Mr. Barrett is a lifetime member of the Institute of Electrical and Electronic Engineering and a Past Chairman of the Electrical Engineering Practices Committee of the Bureau of Standards Jamaica.

Appointed: January, 2019

Mr. Shirley holds a Bachelor of Arts Degree in Economics from the University of Arkansas and a Master of Business Administration Degree from Michigan State University. He has over thirty (30) years of experience as a management consultant at KPMG where he rose to Partner-in-Charge of Advisory Services for KPMG CARICOM. In that capacity he provided business advisory services to firms in a wide range of industries across the Caribbean region including banking and finance, utilities, manufacturing and the service sector. Prior to joining KPMG in 1976, he served as Manager of Human Resources Planning and Development for a major United States utility company.

Mr. Shirley also serves on the Boards of Jamaica Broilers Group Limited, JMMB Bank Limited and Phoenix Printery Limited. He served on numerous Public Sector Boards, including, Port Authority of Jamaica as a Director and Kingston Container Terminals Limited as Chairman. He is currently a trustee of the Munro and Dickenson Trust and was formerly Chairman of the Munro College School Board.

Appointed: January, 2019

Mrs. Stewart Lechleris the Managing Director of the Stewart's Automotive Group of Companies, which comprises Stewart's Auto Sales Limited, Silver Star Motors Limited, Budget Car Rental, Automotive Art, Amber Solutions, Simpson Finance Jamaica Limited, JAMECO Equipment Company Limited and the Richard and Diana Stewart Foundation. She has over thirty-five (35) years of experience in the automotive industry and in the fields of Accounting, Sales, Marketing, and Human Resources.

Mrs. Stewart Lechler serves as a Director of several entities within the Stewart's Automotive Group of Companies and also as the Chairperson of the Island Traffic Authority and a Director of the Jamaica Promotions Corporation.

Mr. Shirley retired from the Board of Directors of the Company effective May 24, 2023, having reached the retirement age for Board Directors.

09 | Annual Report 2023 | The road to Diversification |









M. Georgia Gibson Henlin, KC.

Hugh G. Johnson

Dennis Chung FCA, M.Sc., J.P.

Appointed: January, 2019

Mrs. Gibson Henlin is the Managing Partner of the law firm, Henlin Gibson Henlin. She has practised at the Jamaican Bar since 1993 and was appointed Queen's Counsel (QC) in 2015. In addition, she is called to the Bar in Ontario, Canada and New York, USA. She practices as a commercial litigator with a focus on information and communications technologies, intellectual property, data protection and privacy and cybersecurity.

Mrs. Gibson Henlin is a Fellow of the Chartered Institute of Arbitrators, a Certified Computer Forensics Examiner, and a Certified Information Privacy Professional with specialisation in the GDPR (CIPP/E, CIPM). She is a member of the Jamaican Bar Association, the International Bar Association, the American Bar Association, the International Trademark Association and the International Technology Law Association. Mrs. Gibson Henlin has published several articles in international journals on intellectual property law issues and technology and she speaks on these subjects and numerous other issues at local and international law conferences.

Mrs. Gibson Henlin also serves as a Director of the Urban Development Corporation, eGov Jamaica Limited and the Human Employment and Resource Training/National Service Training Agency Trust.

Appointed: January, 2019

Mr. Johnson is a certified automotive engineer who spent several years working in the field of motor vehicle assessment before embarking on a career in agriculture. For the last twenty (20) years Mr. Johnson has been a broiler farmer and prior to that he raised livestock. He is active in organic agriculture, having served for over twenty-five (25) years as Managing Director and later as Chief Executive Officer of Johnson and Sons Organic Fertilizer Company Limited. For his contribution to sustainable agriculture in 2008 he received a Food and Agriculture Organization of the United Nations award for food security and biodiversity; and he was an Inter-American Institute for Corporation in Agriculture regional hemispheric farmer nominee in 2009.

Mr. Johnson is the immediate Past President of the Small Business Association of Jamaica, Vice President of the World Cocoa Farmers Organization and a founding member of the Jamaica Organic Agricultural Movement. He also serves as a Director of the Jamaica Business Development Corporation and is the Vice Prime Minister of the State of the African Diaspora.

Appointed: January, 2019

Mr. Davy is an entrepreneur and energy professional with over thirty (30) years of experience in the energy sector. He currently serves as Managing Director of Innovative Energy Company Limited, an engineering, energy and construction company which conducts operations in Jamaica and the Caribbean and which he founded in the early 2000s.

Prior to instituting his own company, Mr. Davy developed, financed, constructed and operated over fifteen (15) cogeneration and energy infrastructure projects in the United States of America, Central America and Jamaica.

A qualified Aeronautical Engineer and Commercial Pilot, Mr. Davy earned a Bachelor of Technology Degree from the College of Aeronautics in New York and holds several certificates in Electrical Power Generation Management, Power Systems Harmonics and Power Plant Management. He is also the holder of several professional licenses from the Federal Aviation Administration and Federal Communication Commission.

Mr. Davy also serves as Chairman of Ciboney Group Limited and as a Director of Innovative Energy Company DBA IEC SPEI Limited, Flash Holdings Limited and Flash Motors Company Limited.

Appointed: January, 2020

A chartered accountant by profession, Mr. Chung is currently the General Secretary of the Jamaica Football Federation and serves as Chairman of GK Capital Management Limited and the National Solid Waste Management Authority. He is also a Director at Petrojam Limited and Strategic Alignment Limited and is a Justice of the Peace, for the parish of St. Andrew.

Prior to his current appointments, Mr. Chung was Chief Executive Officer of Supreme Ventures Limited and the Private Sector Organization of Jamaica and served on numerous public and private sector boards, including the Bank of Jamaica, and more recently the Pension Industries Association of Jamaica. A former Chairman of National Integrity Action, Mr. Chung is also a Past President and a Fellow of the Institute of Chartered Accountants of Jamaica and a Past Director of the Institute of Chartered Accountants of the Caribbean.

A graduate of Jamaica College, Mr. Chung completed a Bachelor of Science degree and a Master of Science degree in Accounting, in 1987 and 1989 respectively, at the University of the West Indies, and the Certified Public Accountant exams in 1990 in California, USA. He has authored two books; Charting Jamaica's Economic and Social Development — A much needed paradigm shift; and Achieving Life's Equilibrium — balancing health, wealth, and happiness for optimal living.

11 | Annual Report 2023 | The road to Diversification | 1



Omar Azan, J.P.

Dan Theoc, FCA, MBA

Mariame McIntosh Robinson

Appointed: September, 2020

Mr. Azan, an entrepreneur for over fifteen (15) years, is the Chairman and Chief Executive Officer of Boss Furniture Company Limited, a leading manufacturing company with local and regional customers and an employ of over 200 Jamaicans. He also served in various capacities, including Vice President, Treasurer, Deputy President and President, at the Jamaica Manufacturers' Association for over a period of ten (10) years.

Mr. Azan is a recipient of the Prime Minister's Medal of Appreciation for service to Jamaica (2013) and several other awards including the Private Sector Organisation of Jamaica 50 under Fifty Business Leader Award (2012), the NCB Nation Builder Award (2008), the Ministry of Labour and Social Security Award for Leadership, Advocacy and Patronage (2011) and the Jamaica Observer Business Leader Award (2003).

As an avid believer of offering your service for the development of your country, Mr. Azan is a lifetime member of the Jamaica Manufacturers' Association and currently also serves on the Boards of the Jamaica Broilers Group Limited, Inter-American Development Bank Civil Society, Phoenix Printery Limited and EdgeChem Jamaica Limited.

Appointed: September, 2020

Mr. Theoc is a Chartered Accountant licensed by the Institute of Chartered Accountants of England and Wales and is the holder of a Master of Business Administration (Finance) Degree from the University of Manchester.

He began his career in 1990 with KPMG, gaining eleven (11) years of invaluable experience in areas such as auditing, accounting, taxation, business plan development and other assurance related services. He thereafter served as Financial Controller, Vice President of Finance and Chief Financial Officer at the Jamaica Public Service Company Limited (JPSCo) over a total period of sixteen (16) years and as General Manager of the JPSCo subsidiary, South Jamaica Power Company Limited (SJPC) for eighteen (18) months. This saw him being responsible for financial reporting and planning, corporate financing and treasury, tax and strategic planning, pension administration, regulatory and tariff submissions, and procurement at JPSCo and playing a critical role in the successful execution of the financial structuring for a major development/project of SJPC.

Mr. Theoc is currently Senior Vice President of Investment Banking at Mayberry Investments Limited and prides himself in being an energy and finance expert with a strong focus on promoting the growth and development of the Jamaican economy.

Over the years, Mr. Theoc has served as a Director on the Boards of various entities and is currently also a Director of MCS Group Limited, a wholly owned subsidiary of Jamaica National Group Limited.

Appointed: November 1, 2022

Mrs. Mariame McIntosh Robinson is a global financial services leader with over twenty (20) years' experience as a profit and loss leader, investor, board member and advisor to leading companies in the United States of America and the Caribbean. She is currently Managing Director at Qenta Inc, a global fintech firm focused on digitizing assets and transactions to elevate global citizens, headquartered in Houston, Texas. Prior to this, she was the President & Chief Executive Officer for six (6) years at First Global Bank in Jamaica.

Mrs. Robinson currently serves as a Trustee on United Way Worldwide Board and is the National Secretary for the Jamaica Rhodes Scholarship. In 2014, she was named a Young Global Leader with the World Economic Forum.

She holds a Bachelor of Science in Electrical Engineering from Massachusetts Institute of Technology (MIT), a Master of Business Administration from Harvard Business School and a Master of Philosophy in Economics from Oxford University where she attended as the 1998 Jamaica Rhodes Scholar.

The focus at Wigton is to build a resilient company that can thrive in a rapidly changing energy and commercial landscape.

13 | Annual Report 2023 | The road to Diversification | The road to Diversification | 1

DIRECTORS' REPORT

The Directors of Wigton Windfarm Limited submit herewith their Report and Audited Financial Statements for the year ended March 31, 2023.

Total Revenues

\$2,544,802

FINANCIAL RESULTS \$'000

\$636,593

\$308,645

DIVIDEND

The Directors have recommended that the dividend of J\$0.005455 per ordinary share paid on January 6, 2023 be declared final for the year ended March 31, 2023.

BOARD OF DIRECTORS

The Directors as at March 31, 2023 were as follows:

Oliver W. Holmes, B.Sc., M.Sc. - Chairman

Earlington Barrett, B.Sc. - Managing Director

Dennis Chung, FCA, M.Sc., J.P.

Nigel Davy, B.T., J.P.

M. Georgia Gibson Henlin, KC.

Hugh G. Johnson

Gregory Shirley, B.A., MBA

Jacqueline M. Stewart Lechler, J.P.

Dan Theoc, FCA, MBA

Omar Azan, J.P.

Mariame McIntosh Robinson

Pursuant to Article 101 of the Company's Articles of Incorporation, one-third of the Directors (or the number nearest to one-third) will retire at the Annual General Meeting and being eligible may offer themselves for re-election. The Directors retiring, who being eligible, offer themselves for re-election are M. Georgia Gibson Henlin, Jacqueline M. Stewart Lechler and Omar Azan.

EXTERNAL AUDITORS

Messrs. PricewaterhouseCoopers have signified their willingness to continue in office pursuant to Section 154 of the Companies Act, 2004.

The Directors wish to express gratitude for the continued confidence of our shareholders and to the management and staff for their performance during the year.

Dated this 29TH day of September, 2023

BY ORDER OF THE BOARD

Oliver W. Holmes Chairman

CORPORATE DATA

REGISTERED OFFICE

36 Trafalgar Road Kingston 10 St. Andrew, Jamaica Tel: (876) 960-0568/3994 Email: wigton.info@wwfja.com Website: www.wwfja.com

OPERATING LOCATION

Wigton Phases I, II and III Rose Hill Manchester, Jamaica

INVESTOR RELATIONS

Shaneek Clacken, Company Secretary shareholder.info@wwfja.com

AUDITORS

PricewaterhouseCoopers Jamaica

Scotiabank Centre Corner Duke and Port Royal Streets Kingston, Jamaica

REGISTRAR AND TRANSFER AGENT

Jamaica Central Securities Depository Limited

40 Harbour Street Kingston, Jamaica

PRINCIPAL BANKERS

First Global Bank Limited

2 St. Lucia Avenue, Kingston 5 St. Andrew, Jamaica

ATTORNEYS-AT-LAW

Nerine Small

Chambers LexFORTE
Suite 7, Building A
80 Lady Musgrave Road
Kingston 10
St. Andrew, Jamaica

Patterson Mair Hamilton

Temple Court 85 Hope Road Kingston 6 St. Andrew, Jamaica

MH&CO.

7 Barbados Avenue Kingston 5 St. Andrew, Jamaica

ASSOCIATE

Flash Holdings Limited

Bourbon House Bourbon Street P.O. Box 1695 Castries, St. Lucia

JOINT VENTURE

Wigton-IEC Joint Venture

A joint venture of Wigton Windfarm Limited and Innovative Energy Company DBA IEC SPEI Limited 36 Trafalgar Road Kingston 10 St. Andrew, Jamaica

NON-EXECUTIVE DIRECTORS

Oliver W. Holmes, B.Sc., M.Sc. Chairman

Dennis Chung, J.P., FCA, M.Sc.

Nigel Davy, B.T., J.P.

M. Georgia Gibson Henlin, KC.

Hugh G. Johnson

Gregory Shirley, B.A., MBA

Jacqueline M. Stewart Lechler, J.P.

Dan Theoc, FCA, MBA

Omar Azan, J.P.

Mariame McIntosh Robinson

EXECUTIVE DIRECTOR

Earlington Barrett, B.Sc.Managing Director

COMPANY SECRETARY

Shaneek Clacken, LLB (Hons)



17 | Annual Report 2023 | The road to Diversification Annual Report 2023 | The road to Diversification



CORPORATE GOVERNANCE REPORT

Wigton and its Board believe that good corporate governance is central to achieving the Company's objectives and maximising shareholder value and are committed to high standards of corporate governance.

The Company expects all its directors and employees to act with integrity and fairness. The Company is committed to acting in accordance with the laws and customs of the countries in which it operates, adopting proper standards of business practice and procedure and operating with openness and honestly. In this regard, the Board has adopted a Corporate Governance structure as set out below.



BOARD OF DIRECTORS

Wigton's Articles of Incorporation stipulates that the Board of Directors shall consist of a minimum of five (5) and a maximum of twelve (12) members. As of the end of the year, the Board was comprised of eleven (11) members, ten (10) of which, including the Chairman, were independent/non-executive Directors.

Non-executive/independent Directors is defined in the Company's Corporate Governance Structure policy document as "a director who is free of any interest, position, association or relationship that

might influence or reasonably be perceived to influence, in a material respect his or her capacity to bring an independent judgment to bear on issues before the board and to act in the best interest of the entity and its shareholders generally." The Board Charter which is accessible at https://wwfja.com/corporate-governance/ also stipulates that "An independent nonexecutive director is someone who:

is not, and has not been, employed by the Company or any of its related entities at any time during the past three (3) years

- to the Company, or has not acted in such capacity at any time during the past three (3) years
- is not and has not been affiliated with any significant supplier or contractor of the Company at any time during the past three (3) years. A significant supplier or contractor is one that makes payments to, or receives payments from the Company for goods or services in an amount to be agreed upon
- does not currently have, nor has had any personal service contracts with the Company or its senior management at any time during the past three (3) years
- does not receive and has not received any additional remuneration from the Company apart from a Director's remuneration, nor participates in the Company's performance-related payment plans
- is not a member of the immediate family of any individual who is, or had been at any time during the past three years, employed by the Company as a senior executive officer
- is not, nor has been at any time during the past three (3) years, affiliated with or employed by a present or former Auditor of the Company
- Does not represent a shareholder owning more than ten percent (10%) of the voting shares of the Company."

is not, and has not been affiliated with an During the period, Mariame McIntosh entity that acts as an advisor or consultant Robinson was added as a new member of the Board of Directors effective November 1, 2022. New Directors are onboarded by the Company Secretary which commences with a formal letter of appointment and the grant of electronic access to a Board package which includes, the Company's Code of Ethics and Guidelines for Business Conduct as well as business and financial information on the Company. One-on-one meetings with the Chairman and Managing Director are also held, where additional information and clarification are provided.

> An annual review of the Directors' interests in which all potential or perceived conflicts, including time commitments, length of service and other issues relevant to their independence, is done. It is the Board's view that an independent non-executive director also needs to be able to present an objective, rigorous and constructive challenge to management, drawing on his/her wider experiences to question assumptions and viewpoints and where necessary defend their beliefs. To be effective, an independent non-executive director needs to acquire a sound understanding of the industry and the Company to be able to evaluate properly the information provided. Having considered the matter carefully the Board is of the opinion that all the current independent non-executive directors are independent and free from any relationship or circumstances that could affect, or appear to affect, their independent judgement.

Type of Directorship	Number	Percentage
Independent/Non-executive	10	90%
Executive	1	10%

21 | Annual Report 2023 Annual Report 2023 | The road to Diversification The road to Diversification

BOARD COMPETENCY

Wigton possesses a diverse Board. No individual or group of individuals dominate the Board's decision-making. Collectively, the Directors bring a wide range of experience and expertise as the members possess the requisite competences necessary for effective and efficient leadership and oversight which are more particularly described below.

Name of Director	Senior Management and Business Leadership	Accounting and Finance	Legal	Human Resource Management, Change Management & Performance Management	Corporate Governance
Oliver W. Holmes					
Earlington Barrett					
Dennis Chung					
Nigel Davy					
M. Georgia Gibson Henlin					
Hugh G. Johnson					
Jacqueline M. Stewart Lechler					
Gregory Shirley					
Omar Azan					
Dan Theoc					
Mariame McIntosh Robinson					

Name of Director	Technical/ Energy	Business Development and Business Acquisitions	Strategic Planning	Risk Management	Cyber Risk and Technology
Oliver W. Holmes					
Earlington Barrett					
Dennis Chung					
Nigel Davy					
M. Georgia Gibson Henlin					
Hugh G. Johnson					
Jacqueline M. Stewart Lechler					
Gregory Shirley					
Omar Azan					
Dan Theoc					
Mariame McIntosh Robinson					

Wigton also ensures that its Board composition served as Company Secretary but effective as promotes gender diversity. As at March 31, of September 1, 2023, Miss Shaneek Clacken, 2023 the gender diversity percentage of the who is also the Legal Officer of Wigton, was Board of Directors of the Company was a appointed Company Secretary. follows:

Gender	Number	Percentage
Female	3	27.3%
Male	8	72.7%

The size, structure and composition of the Board remained appropriate, and all the non-executive Directors continued to fulfil the criteria of independence and were able to commit the required time for the proper performance of their duties.

Chairman of the Board of Directors

The Chairman of the Board is responsible for leading the Board and for ensuring its effectiveness. Accurate, timely and clear information is provided to all Directors and the Chairman is satisfied that effective communication is undertaken. The Board plays its part by constructively challenging and contributing to the development of strategy, the monitoring of the performance of management and the integrity of financial information and effectiveness of financial controls within the Company.

Company Secretary

The Company Secretary is an officer of the Company and provides support to the Board, in particular the Chairman, on governancerelated matters, and oversees the Company's compliance with governance procedures and policies, as well as its legal, regulatory, and financial obligations. The Company Secretary's role extends to the filing of statutory documents and communicating with regulatory bodies, including the Jamaica Stock Exchange, on which the Company is listed. During the period, Mrs. Shaun Treasure

BOARD SUB-COMMITTEES

In keeping with the Board's strategic leadership and oversight role and responsibility, at the commencement of the 2022/2023 financial year the Board had in place four (4) subcommittees with members as follows:

AUDIT, FINANCE AND INVESTMENT COMMITTEE

Dennis Chung (Chairman); Nigel Davy; Jacqueline M. Stewart Lechler; Dan Theoc: and **Earlington Barrett**

CORPORATE GOVERNANCE COMMITTEE

M. Georgia Gibson Henlin (Chairperson); Gregory Shirley; Hugh G. Johnson; Omar Azan; and **Earlington Barrett**

NOMINATIONS, COMPENSATION AND **HUMAN RESOURCES COMMITTEE**

Gregory Shirley (Chairman); Jacqueline M. Stewart Lechler; Omar Azan: and **Earlington Barrett**

TECHNICAL COMMITTEE

Earlington Barrett (Chairman); Nigel Davy; Hugh G. Johnson; and Dan Theoc

23 | Annual Report 2023 The road to Diversification Annual Report 2023 The road to Diversification

Wigton's AGM is the primary forum for the Board and Management to interact with the shareholders.

The Board underwent a rationalization and restructuring exercise of its sub-committees driven by the need to ensure greater alignment of the Board and its oversight responsibility with the strategic direction of Wigton. The rationalisation and restructuring exercise resulted in the following new and/or restructured sub-committees and membership effective as of February 8, 2023:

Audit and Risk Committee

Dennis Chung (Chairman); Gregory Shirley; Jacqueline M. Stewart Lechler; Nigel Davy; and Omar Azan

Finance and Investment Committee

Mariame McIntosh Robinson (Chairperson); Hugh G. Johnson; Nigel Davy; Dan Theoc; and **Earlington Barrett**

Corporate Governance Committee

M. Georgia Gibson Henlin (Chairperson); Hugh G. Johnson; Earlington Barrett; Dan Theoc; and Mariame McIntosh Robinson

Nominations, Compensation and **Human Resources Committee**

Gregory Shirley (Chairman); Jacqueline M. Stewart Lechler; Earlington Barrett; Omar Azan; and **Dennis Chung**

On the retirement of Gregory Shirley, **Omar Azan was appointed Chairman** of the Nominations, Compensation and **Human Resources Committee effective** August 9, 2023.

With the review and rationalisation of the Sub-committees, the Board Charter and the Terms of Reference of the Sub-committees were revised and developed, as applicable and may be acessed from:

https://wwfja.com/corporate-governance/

MEETINGS AND ATTENDANCE

ended March 31, 2022 was held on April 5, 2023. The AGM was livestreamed, and shareholders were allowed to join the meeting virtually.

Wigton's AGM is the primary forum for the Board and Management to interact with the shareholders of the Company with the aim of gaining a deeper understanding of their views and providing the opportunity for them to express concerns and queries on the performance of the Company. The chairperson of each of the Board Sub-committees is available to answer questions at the AGM, and all Directors are expected to attend the AGM.

The shareholders having the right to attend the AGM were notified on March

13, 2023 via the local newspapers, the The Annual General Meeting (AGM) of the Jamaica Stock Exchange's website, the Company in respect of the financial year social media pages of the Company and via email to the email addresses on record of shareholders at the appointed date. The relevant documents were also made available to shareholders via the Company's website. Shareholders were also given the opportunity to participate at the AGM by appointing a representative. Proxy forms were made available in this regard. Shareholders were also allowed to submit their questions prior to and during the AGM. Responses were provided to those guestions that could be answered based on the time allotted for question and answer on the AGM's agenda. The notice, relevant information and the recording of the AGM may be accessed from the Company's website at

https://wwfja.com/annual-general-meeting/



Wigton's Michelle Chin Lenn, Earlington Barrett (Managing Director), Shaun Treasure, Oliver Holmes (Chairman) and Shaneek Clacken pose for the cameras post the successful 2022 AGM of the Company held on April 5, 2023.

The road to Diversification 25 | Annual Report 2023 Annual Report 2023 The road to Diversification and the Finance Manager, as the position financing.

The Board and the Sub-Committees of the then was, provided a detailed review of Board have established minimum annual the Company's financial position. The meeting requirements. In keeping with Board, during the period also considered the requirements, scheduled meetings at Board meetings, the continued strategic were held as well as special meetings development of the Company and projects/ to address interim matters. During the investments, dividends, regulatory and period, meetings of the Directors were governance issues, new Board member held virtually. At each Board meeting the appointments, Board Sub-Committee Managing Director provided a review of restructuring, data protection, protection the business and how it was performing, of information technology resources, and

April 1, 2022 to February 7, 2023

Director	Executive (E) / Non- Executive (NE)	Board (10)	Audit, Finance and Investment Committee (6)	Corporate Governance Committee (4)	Nominations, Compensation and Human Resources Committee (4)	Technical Committee (3)
Oliver W. Holmes	NE	10/10				
Earlington Barrett	Е	7/10	6/6	3/4	3/4	2/3
Dennis Chung	NE	10/10	6/6			
Nigel Davy	NE	7/10	6/6			2/3
M. Georgia Gibson Henlin	NE	8/10		4/4		
Hugh G. Johnson	NE	10/10		4/4		3/3
Gregory Shirley	NE	10/10		4/4	4/4	
Jacqueline M. Stewart Lechler	NE	7/10	6/6		4/4	
Omar Azan	NE	10/10		4/4	4/4	2/3
Dan Theoc	NE	8/10	5/6			3/3
Mariame McIntosh Robinson [#]	NE	2/2				

NOT A MEMBER

Mariame McIntosh Robinson was appointed to the Board of Directors effective November 1, 2022. As of her appointment date and during the period which the table represents, two (2) Board meetings were held.

February 8, 2023 to March 31, 2023 (including AGM held on April 5, 2023)

Director	Executive (E)/Non- Executive (NE)	AGM (1)	Board (1)	Audit and Risk Committee (1)	Finance and Investment Committee (2)	Corporate Governance Committee (0)	Nominations, Compensation and Human Resources Committee (1)
Oliver W. Holmes	NE	1/1	1/1		1/2		1/1
Earlington Barrett	Е	1/1	1/1		2/2		1/1
Dennis Chung	NE	1/1	1/1	1/1			1/1
Nigel Davy	NE	1/1	1/1	1/1	2/2		
M. Georgia Gibson Henlin	NE	1/1	1/1				
Hugh G. Johnson	NE	1/1	1/1		2/2		
Gregory Shirley	NE	1/1	1/1	1/1			1/1
Jacqueline M. Stewart Lechler	NE	1/1	1/1	1/1			1/1
Omar Azan	NE	1/1	1/1	1/1			1/1
Dan Theoc	NE	1/1	1/1		2/2		
Mariame McIntosh Robinson	NE	1/1	1/1		2/2		

NOT A MEMBER

Where Directors are unable to attend meetings due to conflicts in their schedule, they receive the papers for consideration at the meetings, and have the opportunity to relay their comments in advance, and if necessary, follow up with the relevant Chairperson of the meeting.

Each Director withdrew from any meeting where a matter was being discussed or considered which presented a conflict or potential conflict of interest to that Director.

Other invitees to the meetings during the period included the Company Secretary, Assistant Company Secretary and other members of the Senior Management Team, as necessary.

The road to Diversification 27 | Annual Report 2023 The road to Diversification Annual Report 2023

STRATEGIC PLANNING

took a fresh look at the Company's progress accountability and board effectiveness, on the four-year strategic plan and its the performance of our Board and its Suborganisational strength to drive the fulfilment Committees is evaluated annually. of the 2035 vision of the Company.

in energy/clean technologies and other investments.

BOARD TRAINING & DEVELOPMENT

Wigton expects its Directors to be well informed and knowledgeable about the operations of the Company and the energy sector in which the Company operates. Directors should also be aware of and knowledgeable about corporate governance best practices and matters that generally touch and concern the effective and efficient running of the Company. Directors are accordingly afforded training and development opportunities through attendance/participation at workshops or conferences, presentations at Board meetings and the sharing of publications.

During the period, all the Directors received training in leadership and governance (Strategy and Fiduciary responsibilities), balancing stakeholder interests and environmental, social and governance metric and requirements by an external facilitator.

The areas of training for Directors are assessed annually and are tailored towards the maintenance of appropriate governance standards as well as the relevant support and issues the Directors are expected to provide and address.

BOARD PERFORMANCE EVALUATION

During the year the Board and Management In order to engender transparency,

During the year, the Board considered the The Board and Management remain of the merit of utilising an independent process. view that the plan is one that will advance Accordingly, an independent external the Company's interests and will continue to application was utilised with the assistance respectively monitor and implement the plan of an external consultant. Through the for the achievement of diverse operations application, Directors were asked to respond to sixty-eight (68) questions in the areas of Board Composition, Strategic Planning, Board Procedures, Board Interaction, Board Information, Board Committees, Board and CEO Effectiveness and Board and CEO Compensation. The results were compiled by the application and showed an overall Board performance and effectiveness score of eighty-one percent (81%).

> The Directors have concluded that, following the evaluation, the Board and its Subcommittees operate effectively and also consider that each Director is contributing effectively and demonstrates commitment to the role.

The Board believes that it is important that evaluations be completed to assess the health of the Board and to ensure that it continues to perform at an optimal level. Evaluations will, therefore, continue to be completed on an annual basis and results appropriately considered and any gaps identified duly closed through necessary action.

BOARD REMUNERATION

The Nominations, Compensation and Human Wigton is committed to a reliable process establishing the remuneration of the Nonexecutive Directors. The remuneration is established having regard to the time, commitment, and responsibilities of such Directors and no share options or profitsharing elements are applicable. Additionally, Executive Directors do not receive directors' remuneration.

During the period, the Independent/Nonexecutive Directors were remunerated as set out in the table below.

April 1, 2022 – March 31, 2023 \$150,000.00 Board meeting per meeting Board Chairman Any other \$75,000.00 meeting per meeting \$100,000.00 Board meeting per meeting Sub-Committee Sub-\$75,000.00 meeting which is Committee per meeting chaired Chairperson Any other \$50,000.00 meeting per meeting \$75,000.00 Board per meeting Director **Sub-Committee** \$37,500.00 or any other

The total amount paid to the Non-executive Directors was \$12.2Mn.

meeting

per meeting

WHISTLEBLOWING

Resources Committee is responsible for through which breaches, irregularities or concerns over any wrongdoing occurring within the Company may be reported. The Company has a Whistleblowing Policy in place that is aligned with the Protected Disclosures Act, 2011. This enables employees to, in confidence, raise concerns about possible improprieties relating to the Company's operations by way of a confidential e-mail facility that has been provided to protect the identity of employees in these circumstances. The Policy was reviewed by the Corporate Governance Committee, approved by the Board and is deemed adequate. The Whistleblower Policy may be found on the Company's website: https://wwfja.com/corporate-governance/.

CODE OF ETHICS AND GUIDELINES FOR BUSINESS CONDUCT

Wigton's Code of Ethics and Guidelines for Business Conduct outlines the Company's rules and expectations regarding proper business conduct and ethical behaviour of Directors, officers, and employees of the Company.

Wigton's drive to uphold the highest standards of good corporate governance is founded on the principles and standards by which the Company, its Directors, officers, employees, and agents are expected to operate. The Company's guiding principles of legal compliance, corporate fiduciary adherence and transparency, personal integrity, accountability and professionalism, fair dealings and confidentiality have engendered the confidence of its sole customer, partners, other stakeholders and the communities in which it operates. These values are embodied in the Code of Ethics and Guidelines for Business Conduct. Compliance with the Code of Ethics and Guidelines for Business Conduct

The road to Diversification 29 | Annual Report 2023 Annual Report 20 The road to Diversification Wigton makes every effort to ensure shareholders are able to readily access information in relation to the Company. W

is an important matter. Breaches or potential Shareholders are encouraged to utilise the breaches of the Code of Ethics and Guidelines communication platform at for Business Conduct must also be reported, https://wwfja.com/shareholder-communication/ and infractions are taken seriously and may queries to the Investor Relations Officer c/o result in disciplinary action in the case of 36 Trafalgar Road, Kingston 10, St. Andrew or officers or employees, and termination or nonrenewal of the term in the case of a Director.

The Code of Ethics and Guidelines for Business Conduct may be found on the Company's website at: https://wwfja.com/corporate-governance/.

In addition to the Code of Ethics and Guidelines for Business Conduct, Wigton has developed several other policies to guide and determine business conduct and practice, protect and Wigton makes every effort to ensure its business interests, mitigate risks, and ensure compliance with applicable laws and regulations. These polices are shared with staff using one easily accessible location allowing for greater transparency, accountability, and improved governance.

COMMUNICATION WITH SHAREHOLDERS

Since its shares were listed on the Jamaica Stock Exchange, the Company has been working to develop processes to support an effective dialogue with its shareholders.

The Company maintains a comprehensive Investor Relations tab on its website that provides, amongst other things, information on the Company, its policies, corporate documents and a platform by which shareholders are able to submit questions, concerns and request information.

or submit direct email shareholder.info@wwfja.com.

Additionally, all material information is reported on a timely basis via the Jamaica Stock Exchange's regulatory news service and other updates are published on the Company's website.

Communication with our Shareholders remain an important governance philosophy shareholders are able to readily access information in relation to the Company.

CORPORATE GOVERNANCE RATING

Wigton continuously reviews and seeks to enhance, its governance model and framework. The Company notably moved from a corporate governance score of 77.63/ BB rating in 2021 to a score of 84.25/A rating in 2022. The Company will continue to assess its rating year over year and ensure that its governance model and framework are robust and sustained at a high standard.

CAPITAL OVERVIEW

Total Issued Capital:	11,000,000,000
Total Units Owned by Top Ten Shareholders:	4,727,393,256
Percentage Owned by Top Ten Shareholders:	42.9763%

REPORTS OF THE BOARD SUB-COMMITTEES.

AUDIT, FINANCE AND INVESTMENT COMMITTEE (April 1, 2022 to February 7, 2023)						
MEMBERS	Dennis Chung (Chairman) Nigel Davy Jacqueline M. Stewart Lechler Dan Theoc Earlington Barrett					

PRIMARY FUNCTIONS

- Assist the Board in overseeing the financial risk management strategies, policies and treasury matters of Wigton.
- Ensure that Wigton adheres to its governance mandate in the specific areas of enterprise risk management, auditing policies and internal controls.
- Provide critical service to the Board by bringing to the Board's attention pertinent information raised by Internal and External Audits as well as from the Committee's review and assessment of all risks faced by the Company.
- Evaluate and make recommendations about proposed financing of new projects that require funding approval by the Board.
- Examine and recommend for Board approval the acquisition and disposal of assets (to include machinery, furniture, equipment, motor vehicles) and investments within the guidelines established by the Board.

31 | Annual Report 2023 The road to Diversification Annual Report 2023 The road to Diversification

AUDIT, FINANCE AND INVESTMENT COMMITTEE

(April 1, 2022 to February 7, 2023)

2022/2023 Report

During the period represented above the Committee consisted of four (4) non-executive members and one (1) executive member of the Board of Directors, one of whom was a qualified accountant registered under the Public Accountancy Act with significant, recent and relevant financial, audit and risk management experience and knowledge and the others, financially literate as required by the Committee's Terms of Reference.

The Committee met six (6) times during the year. The matters addressed by the Committee are highlighted as follows:

- Reviewed the audited Financial Statements for the year ended March 31, 2022 as well as the
 quarterly unaudited Financial Statements during the year and recommended to the Board
 their release to the Jamaica Stock Exchange being satisfied, after relevant consultations
 with management and the external auditors, that the financial statements complied with
 International Financial Reporting Standards;
- Reviewed and approved the continuation of PricewaterhouseCoopers as external Auditors and reviewed the proposed audit fee;
- Monitored the activities of the Internal Auditor, Ernst and Young, which during the period
 concluded and provided an internal audit report to the Committee on operations policies
 and procedures; production; maintenance of wind turbines and substations; security and
 safety standards; and the management of standby generators. The report was reviewed by
 the Committee and recommendations for improvements were noted, accepted, and either
 implemented or are in the process of being implemented;
- Reviewed the Dividend Policy and evaluated and made recommendations to the Board on the payment of a dividend to shareholders;
- Reviewed and made recommendations to the Board for the adoption of a Limits of Authority policy document;
- Reviewed and recommended to the Board the investments in the acquisition of property situate at Lot 28 Ferry Pen in the parish of St. Andrew, Jamaica;
- Reviewed the external audit plan/strategy for the 2022/2023 Financial Statements; and
- Received and scrutinized reports from management on significant regulatory, risk management, financial covenants compliance, the Company's Four-Year Strategic Plan, the Company's Caribbean Information and Credit Rating Services Limited rating and investment matters.

	AUDIT AND RISK COMMITTEE (February 8, 2023 to March 31, 2023)						
MEMBERS	Dennis Chung (Chairman) Gregory Shirley Jacqueline M. Stewart Lechler Nigel Davy Omar Azan						

PRIMARY FUNCTIONS

- Review and make recommendations to the Board on the Audited Financial Statements of the Company.
- Review all recommendations of the external auditors and, where appropriate, recommend or ascertain that necessary corrective actions have been taken.
- Review and make recommendations to the Board on the quarterly financial statements to be submitted to the Jamaica Stock Exchange.
- Oversee any internal audit function of the Company.
- Review and approve the annual internal audit plan and all major changes to the plan.
- Review related party transactions and take actions as are appropriate.
- Consider the adequacy of risk management and internal controls systems as well as the accuracy of financial reporting.
- Assess and mitigate the risks that data collection and processing may raise to individuals, including weighing the risk of the information use against its benefits.

2022/2023 Report

During the period represented above the Committee consisted of five (5) non-executive members of the Board of Directors, one of whom was a qualified accountant registered under the Public Accountancy Act with significant, recent and relevant financial, audit and risk management experience and knowledge and the others, financially literate as required by the Committee's Terms of Reference.

The newly constituted Committee met on one (1) occasion during the period to consider and recommend its Terms of Reference to the Board for approval and adoption.

33 | Annual Report 2023 | The road to Diversification | Annual Report 2023 | The road to Diversification |

	FINANCE AND INVESTMENT COMMITTEE (February 8, 2023 to March 31, 2023)							
MEMBERS	Mariame McIntosh Robinson (Chairperson) Hugh G. Johnson Nigel Davy Dan Theoc Earlington Barrett							

PRIMARY FUNCTIONS

- Assist the Board of Directors in overseeing the financial risk management strategies, policies and treasury matters of Wigton.
- Assess management's recommendations on investments in line with Wigton's Investment Policy and make recommendations to the Board.
- Monitor performance of the investment portfolio to ensure risk-adjusted return objectives are being met and provide input on risk mitigation strategies for underperforming investments.
- Review management's proposals on the financing of new projects that require funding and make recommendations to the Board.
- Review and recommend for Board approval the acquisition and disposal of assets (to include machinery, furniture, equipment, motor vehicles) and investments within the guidelines established by the Board.
- Provide oversight and make recommendations to the Board on financing arrangements and borrowing based on management's recommendations.
- Periodically review and approve policies related to financial management, investment, and risk management.
- Monitor and review the financial performance and health of the Company.

2022/2023 Report

- Met two (2) times since it was constituted during the year; and
- Discussed and provided input on three (3) ongoing projects.

CORPORATE GOVERNANCE COMMITTEE
(April 1, 2022 to March 31, 2023)

	April 1, 2022 to February 7, 2023	February 8, 2023 to March 31, 2023	
		M. Georgia Gibson Henlin (Chairperson)	
	Gregory Shirley Hugh G. Johnson	Hugh G. Johnson Earlington Barrett	
	Omar Azan	Dan Theoc	
	Earlington Barrett	Mariame McIntosh Robinson	

PRIMARY FUNCTIONS

- Monitor adherence to laws and regulations to ensure that the Board is and remains in compliance with the Companies Act; the Jamaica Stock Exchange Rules, Wigton's Board Charter and all other applicable laws and regulations.
- Review the corporate governance practices and policies of Wigton.
- Monitor company operations to ensure ethical conduct and adherence to principles of good corporate governance.
- Consider all matters pertaining to conflict of interest and related party transactions and make recommendations to the Board, as required.
- Oversee evaluations of the performance of the Offer oversight for data protection Board and all its committees.
- Support the Board Chairman with the assessment of the performance and contribution of Directors and assist the Chairman with providing

- guidance and support for those who may not be performing at the required level.
- Monitor the annual JSE Corporate Governance Index score of WWFL and make recommendations to the Board, as required.
- Recommend appropriate related short professional development programmes for Directors, within budget, that will assist the Board to effectively perform its functions.
- Recommend appropriate related short professional development programmes for Directors, within budget, that will assist the Board to effectively perform its functions.
- implementation and the responsible use of data, including governance, buy-in from all levels of management and reporting to management and the Board.

2022/2023 Report

- Met four (4) times during the year;
- Conducted a gap analysis on Wigton's corporate governance index rating and recommended • Recommended the leadership and governance areas for improvement;
- Monitored the drafting/preparation of the Communicable and Infectious Diseases Policy;
- Reviewed and recommended the relevant Board appointment during the year;
- Reviewed and recommended the relevant Board Sub-committee restructuring that was implemented during the year;

- Monitored the Company's data protection readiness plan during the year;
- training that was completed by the Board and management; and
- · Recommended the conduct of the annual board performance evaluation through an independent third party as part of the strategic planning and leadership training process.

35 | Annual Report 2023 The road to Diversification Annual Report 2023 The road to Diversification

NOMINATIONS, COMPENSATION AND HUMAN RESOURCES COMMITTEE (April 1, 2022 to March 31, 2023)							
	April 1, 2022 to February 7, 2023	February 7, 2023 to March 31, 2023					
MEMBERS	Gregory Shirley (Chairman) Jacqueline M. Stewart Lechler Omar Azan Earlington Barrett	Gregory Shirley (Chairman) Jacqueline M. Stewart Lechler Earlington Barrett Omar Azan Dennis Chung					

PRIMARY FUNCTIONS

- Identify and nominate candidates for appointments to fill vacancies on the Board.
- Make recommendations for the re-appointment of non-executive/independent Directors at the end of the stated term of office, considering the Director's performance on the Board.
- Develop and annually review a succession plan for Directors, the Managing Director and the Chairman and review and make recommendations in respect of the succession plan for the senior management team.
- Oversee the Company's compensation and benefits structure in keeping with its strategic direction and organizational goals and to ensure that WWFL is competitive in the job market and capable of engaging and retaining talent.
- Review and recommend the approval of all human resource policies and programmes to the Board of Directors through the Corporate Governance Committee.
- Recommend mechanisms for continuous improvement in employee relations.
- Research and make recommendations on the remuneration of non-executive/independent Directors for their time, commitment, and responsibilities.
- Enforce and monitor the Company's Whistleblowing Policy ensuring the anonymity or confidentiality and impartiality of the process associated therewith.
- Review and recommend the approval of all human resource policies and programmes to the Board of Directors through the Corporate Governance Committee.

2022/2023 Report

- Met five (5) times during the year;
- Undertook the develop of a Succession Plan for the Board of Directors and Management;
- Commenced discussions on organisational structuring and staff compensation during the year for implementation in the near future;
- Commenced a review of the Company's Performance Incentive Policy;
- · Considered and recommended the relevant Board appointment during the year; and
- Considered and recommended the relevant Board Sub-committee restructuring that was implemented during the year.

TECHNICAL COMMITTEE (April 1, 2022 to February 7, 2023)						
MEMBERS	Earlington Barrett (Chairman) Nigel Davy Hugh G. Johnson Dan Theoc					

PRIMARY FUNCTIONS

- Assist the Board in fulfilling its oversight responsibilities on specific technical matters which are beyond the scope or expertise of non-technical Directors.
- Provide oversight when projects or technical jobs within the Company move to the active development and implementation phases.
- Where specific technical skills can be harnessed to advance matters or projects beyond initial hurdles, assist with exploratory project functions such as strategic planning and business development.
- Report to the Board on issues and matters of a technical nature for the function of the Board's mandate, as necessary.ompany.

2022/2023 Report

- Met three (3) times during the year; and
- Monitored planning and due diligence in respect of seven (7) projects that were actively pursued by the Company during the year. Of the seven (7), the sale of carbon credits was completed, the acquisition of land at Ferry Pen in Saint Andrew completed, the Minister of Energy issued a new 20-year Generation Licence in respect of Wigton Phase I and an Agreement was executed with the Ministry of Agriculture and Fisheries and the Wigton-IEC Joint Venture for the supply and installation of solar photovoltaic systems at certain locations.

The specific policy framework, functions and responsibilities of the Board and its current Sub-committees are set out in the Board Charter and Sub-committee Terms of References which are publicly available and may be accessed from the Company's website: www.wwfja.com.

37 | Annual Report 2023 | The road to Diversification Annual Report 2023 | The road to Diversification 3





...we are steadfast in our commitment to achieving our own targets, reinforcing our dedication to a sustainable and greener future and ensuring strong shareholder value. W

Dear Shareholders,

Wigton's Balance Sheet and Profit and Loss Statement showed exemplary performance in our Sales and Net Profit before Taxation at \$2.2Bn and \$637Mn respectively. This was despite being faced with the unexpected proverbial stumbling block on the matter of the income tax rate applicable to the Company, which impacted our Net Profit.

Subsequent to the end of the financial year, Wigton received formal correspondence from the Tax Administration Jamaica stating that the tax rate applicable for certain independent power producers regulated by the Office of Utilities Regulation, including Wigton, will be amended to a standard corporate income tax rate of 25%, from the higher tax rate of 33 1/3%. Wigton had always paid its income tax at a rate of 25% without any prior objections. Given the correspondence, however, efforts were made to regularise the income tax rate payable and so the Audited Financial Statements for the year ended March 31, 2023 reflect an income tax rate of 33 1/3% through the restatement of the 2020/2021 and 2021/2022 financial years and the application of same to the 2022/2023 financial year.

It is, however, expected that the income tax. As Wigton acknowledges that in the current rate of 33 1/3% in the financial outcome for the technologyand energy environments, no company 2022/2023 financial year will be reversed or can work in isolation, its strategic partnerships seen for its true representation in the 2023/2024 financial statements through a tax credit, or such the Company continues to work closely with IEC other representation, of approximately \$393Mn. in respect of the Wigton-IEC Joint Venture for the The resultant lower than expected Net Profit after Taxation of approximately \$309Mn in 2022/2023 is therefore largely due to the tax adjustments and is not a direct reflection of the otherwise successful operations of the business during the year. The Company saw an 8.3% increase in Sales to success and so the Company continues to seek from its core business when compared to the prior year and Profit before Taxation increased by 17.5% when compared to the prior year.

Our results for the year reflect the work of our team and the oversight and guidance provided by our Board of Directors. The professionalism and commitment of the team resulted in our ability to extract maximum generation from current Through operational and business development, operations, to enter into strategic collaborations and sustain our prudent expense management.

Significant strides were made during the year in the Company's diversification efforts as profits were posted from the Company's contractual joint venture on the Norman Manley International Airport Phase I project with Innovative Energy Company DBA IEC SPEI Limited (IEC) and the value. sale of carbon credits. The Company continues to actively pursue these types of projects under Sincerely, its diversification plan and anticipates further developments.

and collaborations are a priority. In this regard development and implementation of green energy projects locally and monitors its investment in Flash Holdings Limited on the distribution of electric vehicles and the installation of charge stations locally and regionally. Collaborations are crucial out and identify ideal partners for collaboration.

Wigton notes the Government of Jamaica's accelerated drive towards energy sustainability and anticipates the call for energy from renewable energy sources in the 2023/2024 financial year in which it will seek to participate.

the focus at Wigton is to build a resilient company that can thrive in a rapidly changing energy and commercial landscape.

As we look ahead, we are steadfast in our commitment to achieving our own targets, reinforcing our dedication to a sustainable and greener future and ensuring strong shareholder

Earlington Barrett Managing Director

MANAGEMENT TEAM



Earlington 'Earl' Barrett, B.Sc. **Managing Director**

Mr. Barrett, an engineer with over forty (40) years of experience, has been at the helm of Wigton for more than twelve (12) years. He holds a Bachelor of Science Degree in Electrical Engineering from the Milwaukee School of Engineering, Wisconsin, USA. He received senior management training from the Kellogg Graduate School of Management, Northwestern University and the University of Illinois at Urbana-Champaign.

Mr. Barrett is a lifetime member of the Institute of Electrical and Electronic Engineering (IEEE) and a Past Chairman of the Electrical Engineering Practices Committee of the Bureau of Standards Jamaica.

Shaun Treasure, FCCA **Chief Financial Officer**

Mrs. Treasure is a Chartered Accountant designated by the Institute of Chartered Accountants of Jamaica with more than twenty-seven (27) years of experience in Accounting and Auditing. Mrs. Treasure has been a member of the Wigton Management Team for approximately nineteen (19) years. She was appointed Chief Financial Officer on September 1, 2023, after serving in various positions within the entity from 2003, to include that of Finance Manager and was also the Company Secretary of the Company from 2010 to August, 2023.

Mrs. Treasure is a Fellow of the Institute of Chartered Accountants of Jamaica.

Michelle Chin Lenn, B.Sc. (Hons.), M.Sc. Head of Energy

Ms. Chin Lenn is an engineer who holds a Bachelor of Science (Hons.) Degree in Chemical Engineering from the University of Waterloo, Canada and a Master of Science Degree in Engineering Management from Florida International University. Ms. Chin Lenn has been a key member of the Wigton Management Team for the past seventeen (17) years. She served as Project Manager for the 18 MW Wigton II Project and the 24 MW Wigton III Expansion and also spearheaded the establishment of the Wigton Renewable Energy Training Lab. She is currently responsible for Wigton's project diversification, scoping and planning activities.

Ms. Chin Lenn has served on various national energy committees including the Generation Code Review Committee, which she chaired and the Jamaican Energy Council Secretariat. She is currently a Director of Flash Holdings Limited and Flash Motors Company Limited.

Shaneek Clacken, LL.B (Hons.) Legal Officer and Company Secretary

Ms. Clacken is an Attorney-at-Law who holds a Bachelor of Laws (Hons.) from the University of Technology, Jamaica and Legal Education Certificate from the Norman Manley Law School. She joined Wigton in the position of Corporate Services Manager and Assistant Company Secretary in March 2021 and as of September 1, 2023 is the Legal Officer and Company Secretary of Wigton.

Ms. Clacken is a member of the Jamaican Bar Association and serves as a Director on the Boards of Independence Park Limited and Creative Production and Training Centre Limited.

HUMAN RESOURCES



During the year Wigton continued to ensure staff engagement. Effective communication was critical to inspiring the team on the Company's goals and for maintaining team connection and camaraderie. The team benefited from virtual staff meetings and company updates and policy sensitization through our utilization of platforms such as Microsoft Teams, SharePoint and network services. The Company facilitated regular talks at its weekly safety meetings on team and operational safety and staff self-awareness. The team also endeavoured to undertake certain team building activities to boost staff morale and cohesion.

Wigton's staff training and development initiative also continued during the year with team members being trained in the areas safety training (access and rescue) and high voltage switching, data protection, ethics,

finance (International Reporting Standards) and technical areas. Leadership development remained a priority as Wigton maintained its focus on building its leadership to continue to drive the achievement of the Company's strategic plan. Eight (8) managers/supervisors were exposed to training and professional development workshops covering leadership and governance.

The Company considers the team members critical to the success of the Company and its operations and treats matters concerning their wellbeing, safety and satisfaction and fulfilment at work a priority. The Company has, in addition to the other policies currently in effect, implemented its Employee Assistance Programme (EAP) during the year. The EAP promotes the health and well-being of team of operational safety (wind turbine height members by supporting those who require external, independent, confidential and professional counselling services.

Team members during their annual safety training, specifically the use of torque machines and bolting operations.



Team member going through a test of a hydraulic torque



L-R: Sheldon Harris, Richard Page, Sanja Simmonds and Jonoy Daye go through bolting techniques.

The Company, being cognizant of the fact that human resources is critical to the entity and there should be channels by which team members may raise matters with the Board, continues to have as a standing agenda item, the update on human resources to the Nominations, Compensation and Human Resources Committee of the Board.

As Wigton evolves to respond to the changing environment in which it operates and in line with its strategic plan, the Company remains committed to maintaining consistently high levels of performance and productivity, innovation, accountability and teamwork through its dedicated team members.

At present there are no share option schemes or profit-sharing elements applicable to senior managers or staff members.



L-R: Daniel DeSouza, Sanja Simmonds, Gordon-Brett Burrowes, Jonoy Daye and Nicholas Reid during the theoretical aspect of their safety training.



Senior Engineer, Oswald King

The road to Diversification Annual Report 2023 | 45 | Annual Report 2023 The road to Diversification

CORPORATE SOCIAL RESPONSIBILITY

WIGTON'S ORGANIZATIONAL VIRTUE

Company is driven by long-term success while providing benefits and that its business undertakings are conducted in an ethical manner; facilitating a positive social and environmental impact on our stakeholders.

Wigton has in place a Corporate Social Responsibility Policy which is available on the Company's website at https://wwfja.com/ corporate-social-responsibility-communityimpact/. The Corporate Social Responsibility Policy outlines the thinking of the Company regarding its corporate social responsibility, relations with stakeholders, employee wellbeing and development, sponsorships/ donations and, importantly, environmental sustainability.

TheCompanyhashighlightedcertainfocusareas of its corporate social responsibility initiatives and being mindful of the responsibility to give back to the community in which it operates focuses on contributions to education, crime prevention, community development and environmental protection/preservation.

Wigton is committed to ensuring that the During the year the Company participated in the Each One Give One initiative of the UWI Development and Endowment Fund (Mona) by donating laptop computers to two (2) University of the West Indies, Mona students completing studies within the Faculty of Science and Technology. Education is our passport to the future and Wigton views its contributions in this regard as paramount.

> The Company also continued its contribution to community development as it provided a donation to the Cross Keys Police Station specifically for extensive repairs to one of its fleet vehicles. Wigton extended the donation as the policing of our communities is a serious matter and will, by extension, support public safety.

The Company remains committed to its guiding principles of corporate social responsibility and establishing as the Company's virtue a culture of giving back to our Jamaican community.




Representatives of the Wigton team, UWI Development and Endowment Fund and the Faculty of Science and Technology of the University of the West Indies, Mona during the handing over of two (2) laptop computers to Josiah-John Green, a Software Engineering student and Alexia Brooks, a Computer Science student (represented by Danielle Mullings, past President of the UWI, Mona Guild).

HEALTH, SAFETY AND ENVIRONMENTAL MANAGEMENT

The Company maintained its safety record with no serious injuries or activities during the year and actively continues to implement responsible management for environmental appropriate safety strategies in its day-to-day operations.

and the solutions and services it implements and provides, contributes to the socioeconomic and environmental development of Jamaica.



The Company is a strong proponent of sustainable development aimed at social and economic progress and environmental preservation. Accordingly, Wigton aims to achieve continuous improvement in

our environmental performance, ensuring compliance with sustainability principles and matters. This it does in accordance with its Environmental Policy which may be accessed here: https://wwfja.com/wp-content/uploads/2023/08/Environmental-Policy-August-2023.pdf and Wigton through its clean energy operations which outlines the following key guidelines and objectives:

- Continued compliance with environmental laws, policies, permits and procedures and placing great importance on protecting the environment as a good corporate
- Establishing and measuring the significant environmental impact of the Company's operations.
- Engaging with our suppliers and other stakeholders on environmental issues and promoting, whenever possible, the environmental development of such suppliers and stakeholders.
- · Placing great importance on mitigating climate change and adapting to its impact.
- Training and motivating team members on the importance of environmental protection and preservation.
- Promoting environmental education and communication related to environmental issues by holding or supporting events and seminars related to environmental conservation and promoting the effective use of environmental management systems.

47 | Annual Report 2023 The road to Diversification Annual Report 2023 The road to Diversification

PERFORMANCE HIGHLIGHTS

Change: 2022 2023 **SALES** \$2.22 **\$0.17** Billion \$2.05 **REVENUE** 8.3% Billion Billion 2023 2022 Change: **GROSS** \$1.36 \$1.23 \$0.13 Billion **PROFIT** 10.6% **Billion** Billion Change: ²⁰²² **\$541.96** \$636.59 **NET PROFIT** \$94.63 Million **BEFORE** 17.5% **Million** Million **TAXATION** Change: 2022 2023 (\$128.8 Million) \$308.64 \$437.40 **PROFIT** (29.4%) Million **Million** 2023 2022 Change: **SHAREHOLDERS** \$4.18 \$0.25 Billion **EQUITY** 6.0% **Billion Billion** Change: ²⁰²³ **\$0.03** 2022 **EARNINGS PER** (\$0.Õ1) \$0.04 (25%)

SIX YEAR FINANCIAL REVIEW

		RESTATED		AS PRE	VIOUSLY REPO	RTED
Audited Financial Highlights	Year Ended March 31, 2023	Year Ended March 31, 2022	Year Ended March 31, 2021	Year Ended March 31, 2020	Year Ended March 31, 2019	Year Ended March 31, 2018
	F	inancial Perfo	rmances ('000)		
Revenue	2,218,435	2,049,232	2,592,054	2,416,753	2,447,595	2,356,766
Cost of Sales	860,330	819,572	789,097	763,852	740,162	704,416
Gross Profits	1,358,105	1,229,660	1,802,957	1,652,901	1,707,433	1,652,350
Other Income	326,367	255,615	217,846	220,889	502,994	636,920
General administrative expenses	619,127	607,784	490,708	478,577	433,539	404,121
Operating Profit	1,065,345	877,491	1,530,095	1,395,213	1,776,888	1,885,149
Finance Expense	424,371	335,494	503,089	526,643	1,049,526	877,356
Profit Before Tax	636,593	541,957	1,027,006	868,570	727,362	1,007,793
Net Profit	308,645	437,400	792,701	662,748	493,594	767,538
Dividend	60,005	200,200	27,500	N/A	N/A	N/A
		Financial Po	sition ('000)			
Assets	10,975,227	10,941,389	10,746,844	10,597,935	9,650,915	9,356,641
Liabilities	6,546,018	6,761,322	6,818,956	7,140,840	6,857,840	7,076,263
Shareholder Equity	4,429,209	4,180,067	3,927,888	3,457,095	2,793,075	2,280,378
		Key Finan	cial Ratios			
Gross Profit Margin (%)	61%	60%	70%	68%	70%	70%
Operating Margin (%)	48%	43%	59%	58%	73%	80%
PAT Margin (%)	14%	21%	31%	27%	20%	33%
ROCE	11%	9%	14%	14%	19%	22%
Return on Assets (%)	3%	4%	7%	6%	5%	8%
Return on Equity (%)	7%	10%	20%	19%	18%	34%
Dividend Payout Ratio	19.4%	45.8%	3.5%	N/A	N/A	N/A
Debt to TNW Ratio (x)	1.05	1.27	1.43	1.82	2.25	2.95
		Bond Cove	nant Ratios			
Debt/EBITDA (x)	2.6	3.4	2.5	3.0	2.6	2.7
Interest Coverage (x)	4.2	4.7	4.4	3.9	2.3	2.9
Current Ratio (x)	3.9	3.5	26.0	3.5	9.7	1.0

The previously reported numbers for the financial years 2018-2020, would be impacted by the restatement done in 2023 to account for the changes in the income tax rate.

49 | Annual Report 2023 | The road to Diversification 50

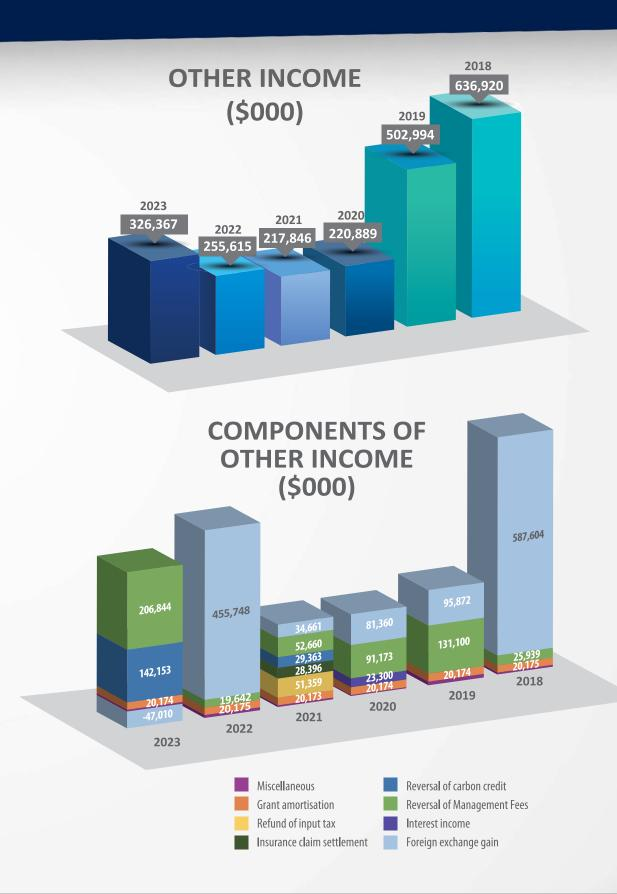
MANAGEMENT'S DISCUSSION & ANALYSIS _____

TOTAL REVENUE

Wigton's total revenue for the year was \$2.54 billion, an increase of \$0.24 billion, or 10.4%, when compared to prior year's \$2.3 billion. The increase in total revenue was directly linked to the increases in sales from the generation of energy and other income. Sales revenue was \$2.22 billion, an 8.3% or \$0.17 billion increase compared to the \$2.05 billion earned in the prior year and a 27.7% or \$70.8 million increase in other income of \$326.4 million compared to the \$255.6 million earned in the prior year.

TOTAL REVENUE								
	March 2023	March 2022	Absolute Change	Percentage Change				
	\$'000	\$'000	\$ ′000	%				
Sales from Generation of Energy	2,218,435	2,049,232	169,203	8.3				
Grant amortisation	20,174	20,174	-	0.0				
Interest income	206,844	131,100	75,744	57.8				
Income from sale of carbon credits	142,153	-	142,153	100.0				
Income from Training Centre	4,206	8,469	(4,263)	(50.3)				
Foreign exchange (loss)/gain	(47,010)	95,872	(142,882)	(149.0)				
Total Revenue	2,544,802	2,304,847	239,955	10.4				

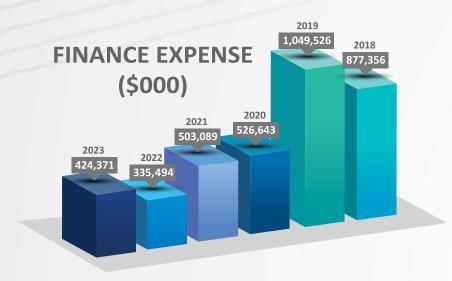




51 | Annual Report 2023 | The road to Diversification 52

TOTAL EXPENSE

Wigton reported a marginal increase in total expenses. Total expenses were \$1.480 billion, a 3.7% or \$0.05 billion increase compared to prior year's \$1.427 billion. The increase in expenses was attributable to depreciation, insurance premium, electricity cost and taxation.



FINANCE EXPENSE

Finance expense increased by \$88.9 million or 26.5% due to the gain of \$128.2 million that existed as a result of the restatement of the bonds in March 2022. Notwithstanding the increase, the actual expense reduced by \$39.3 million or 8.5%.

FINANCE EXPENSE									
	2023	2022	Change	Change					
	\$'000	\$'000	\$'000	%					
Amortisation of upfront fees on loan (Note 24)	47,673	15,734	(31,939)	(203.0)					
Interest charge on lease liability (Note 25)	9,169	5,771	(3,398)	(58.9)					
Interest expense on loans (Note 24)	367,504	442,165	74,661	16.9					
Others	25		(25)	(100.0)					
	424,371	463,670	39,299	8.5					
Gain on restatement of long-term liabilities (Note 24)		(128,176)	(128,176)	(100.0)					
	424,371	335,494	(88,877)	(26.5)					

NET PROFIT BEFORE TAXATION

Net profit before taxation (NPBT) was \$0.637 billion, a 17.5% or \$0.1 billion increase over the corresponding period's \$0.542 billion. Despite the increase in NPBT, net profit was impacted by an adjustment to the income tax rate payable by the Company.

Wigton had always paid income tax at a rate of 25%. In 2023, the Tax Administration Jamaica (TAJ) communicated to the Company that independent power producers (IPPs) regulated by the Office of Utilities Regulation (OUR) are subject to an income tax rate of 33 1/3%. However, based on an advisory from the Minister of Finance and the Public Service to the TAJ, IPPs who generate electricity wholly or mainly from renewable energy sources, including Wigton, will be subject to income tax at a rate of 25% as of the 2023 tax year.

The impact of the income tax rate at 33 1/3% was buffered by an income tax refund of \$282.97 million which was netted off against the total tax expense. Prior to the Company being listed on the Jamaica Stock Exchange in May 2019 and while it was a wholly owned subsidiary of the Petroleum Corporation of Jamaica, a Government of Jamaica entity, it paid income tax at a rate of 25% when it was subject to an income tax rate of 0%.

The foregoing has resulted in no recognition of income tax during the financial years prior to May 2019 and income tax at a rate of 33 1/3% thereafter, with the further expectation that as of 2023 an income tax rate of 25% will obtain.

Net profit was \$308.6 billion, a decline of \$128.8 million or 29.4% when compared to prior year.

		The Group		
	Balances determined under 33 1/3% tax rate	Balances determined under 25% tax rate	Change	
	\$′000	\$′000	\$'000	
Profit before taxation	636,593	636,593	-	
Income tax (expense)/credit	(327,948)	65,370	393,318	
Net profit for the year	308,645	701,963	393,318	
Other comprehensive income, net of taxes	502	564	62	
Total comprehensive income	309,147	702,527	393,380	
Taxation recoverable	281,330	310,150	28,820	
Deferred tax liabilities	1,458,241	1,093,681	(364,560)	





Annual Report 2023 | The road to Diversification | The road to Diversification

Wigton Windfarm Limited Audited Statement of Comprehensive Income March 31, 2018 - March 31, 2023 (expressed in Jamaican dollars)

		RESTATED		AS PR	REVIOUSLY REPO	ORTED
	2023	2022	2021	2020	2019	2018
	\$'000	\$'000	\$'000	\$'000	\$'000	\$'000
Sales	2,218,435	2,049,232	2,592,054	2,416,753	2,447,595	2,356,766
Cost of sales	(860,330)	<u>(819,572)</u>	(789,097)	<u>(763,852)</u>	<u>(740,162)</u>	<u>(704,416)</u>
Gross Profit	1,358,105	1,229,660	1,802,957	1,652,901	1,707,433	1,652,350
Other Income	326,367	255,615	217,846	220,889	502,994	636,920
General administrative expenses	(619,127)	<u>(607,784)</u>	(490,708)	<u>(478,577)</u>	(433,539)	<u>(404,121)</u>
Operating profit	1,065,345	877,491	1,530,095	1,395,213	1,776,888	1,885,149
Finance expense	(424,371)	(335,494)	(503,089)	(526,643)	(1,049,526)	(877,356)
Share of net profit of Joint Venture	5,007					-
Share of net loss of associate	<u>(9,388)</u>	<u>(40)</u>	<u>-</u>		_	<u>-</u>
Projected net profit/(loss) before taxation	636,593	541,957	1,027,006	868,570	727,362	1,007,793
Taxation	(327,948)	(104,557)	(234,305)	(205,822)	(233,768)	(240,255)
Net Profit	308,645	437,400	792,701	662,748	493,594	767,538
Other comprehensive Income-						-
Changes in fair value of equity investments at fair value through other comprehensive income	(4,828)	(2,073)	-	-	-	-
Remeasurements of pension and other post-employment benefits	<u>5,330</u>	<u>17,052</u>	(3,323)	<u>1,272</u>	<u>19,103</u>	<u>7,941</u>
Total other comprehensive income, net of taxes	<u>502</u>	<u>14,979</u>	(3,323)	<u>1,272</u>	<u>19,103</u>	<u>7,941</u>
Total Comprehensive Income	309,146	<u>452,379</u>	789,378	664,020	<u>512,697</u>	<u>775,479</u>
Earning per stock unit for profit attributable to the equity holders of the company during the year	\$0.03	<u>\$0.04</u>	<u>\$0.07</u>	<u>\$0.06</u>	<u>\$0.04</u>	<u>\$0.07</u>

Wigton Windfarm Limited Audited Statement of Financial Position March 31, 2018 - March 31, 2023

	RESTATED			AS PR	EVIOUSLY REPO	RTED
	2023	2022	2021	2020	2019	2018
	\$'000	\$'000	\$'000	\$'000	\$'000	\$'000
Non-Current Assets						
Property, plant and equipment	6,059,000	6,442,605	6,913,397	7,434,593	7,997,089	8,363,008
Investment in associate	128,104	137,492	-	-	-	-
Right-of-use assets	100,660	105,698	149,936	165,032	-	-
Pension plan asset	7,343	10,014	-	-	82,702	67,499
Financial assets at fair value through other comprehensive Income	9,647	<u>16,890</u>	-	_	_=	=
	6,304,754	6,712,699	7,063,333	7,599,625	8,079,791	8,430,507
Current Assets						
Inventory	32,591	22,563	8,033	6,930	-	-
Accounts receivable	222,744	311,794	434,051	289,392	134,815	175,176
Taxation recoverable	281,330	64,398	-	22,244	59,710	60,591
Cash subject to restrictions	311,078	-	-	-	-	-
Cash and cash equivalents	3,822,730	3,829,935	3,241,427	<u>2,679,744</u>	<u>1,376,599</u>	690,367
	4,670,473	4,228,690	3,683,511	2,998,310	1,571,124	926,134

55 | Annual Report 2023 | The road to Diversification | 56

Wigton Windfarm Limited Audited Statement of Financial Position March 31, 2018 - March 31, 2023

		RESTATED		AS PR	EVIOUSLY REPO	RTED
	2023	2022	2021	2020	2019	2018
	\$'000	\$'000	\$'000	\$'000	\$'000	\$′000
Current Liabilities						
Due to former parent company	-	-	-	19,459	19,459	24,485
Accounts payable	306,465	306,121	79,743	82,105	119,498	100,947
Taxation Payable	-	-	24,929			-
Current portion of lease liabilities	19,802	19,802	16,405	15,248	-	-
Current portion of long- term liabilities	<u>869,812</u>	886,408	20,760	730,258	22,546	770,475
	<u>1,196,079</u>	1,212,331	<u>141,837</u>	847,070	161,503	<u>895,907</u>
Net Current Assets	3,474,394	3,016,359	<u>3,541,674</u>	2,151,240	1,409,621	30,227
	9,779,148	9,729,058	10,605,007	9,750,865	9,489,412	8,460,734
Shareholders' Equity						-
Share capital	202,598	202,598	202,598	202,598	202,598	202,598
Retained earnings	4,226,611	3,977,469	3,725,290	3,254,497	2,590,477	2,077,780
	4,429,209	4,180,067	3,927,888	3,457,095	2,793,075	2,280,378
Non-Current Liabilities						
Capital grants	22,395	42,569	62,743	82,917	103,090	123,265
Lease liabilities	95,258	97,964	145,905	158,899	-	-
Long term liabilities	3,765,208	4,425,180	5,579,241	5,559,986	6,250,731	5,945,690
Post-employment benefit obligation	8,837	20,919	33,158	25,357	26,925	30,164
Pension plan liability	-	-	818	5,279	-	-
Deferred tax liabilities	1,458,241	962,359	<u>855,254</u>	461,332	315,591	<u>81,237</u>
Total Liabilities	5,349,939	5,548,991	<u>6,677,119</u>	6,293,770	6,696,337	6,180,356
	9,779,148	9,729,058	10,605,007	9,750,865	9,489,412	8,460,734

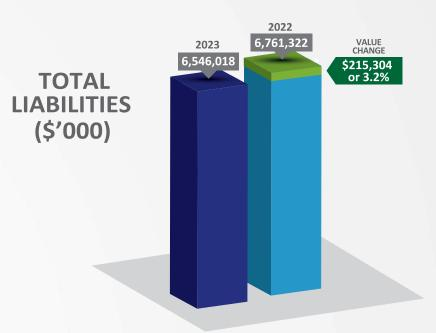
The previously reported numbers for the financial years 2018-2020, would be impacted by the restatement done in 2023 to account for the changes in the income tax rate.

TOTAL ASSETS

Total assets grew by \$0.3 billion or 0.3% to \$10.975 billion over the prior year's \$10.941 billion. During the year Wigton acquired land at Ferry Pen, in the parish of St. Andrew, Jamaica.

TOTAL LIABILITIES

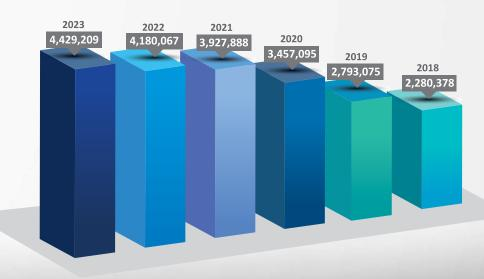
Total liabilities declined by 3.2% or \$0.22 billion to \$6.546 billion over the prior year \$6.761 billion as Wigton continued to make principal repayments on Bond A.



SHAREHOLDERS' EQUITY

Shareholders' Equity at year end was \$4.429 billion or 6.0% above the previous year's equity of \$4.180 billion.

SHAREHOLDERS EQUITY (\$'000)



57 Annual Report 2023 The road to Diversification Annual Report 2023 The road to Diversification



22-May-19 7-Aug-19 18-Oct-19 7-Jan-20 20-Mar-20 5-Jun-20 19-Aug-20 2-Nov-20 25-Jan-21 12-Apr-21 24-Jun-21 8-Sep-21 22-Nov-21 3-Feb-22 5-Jul-22 16-Sep-22 30-Nov-22 15-Feb-23

RISK MANAGEMENT

Wigton recognizes that in an era of ever- Operational Risk evolving change, the success and longevity of the Company is dependent on the ability of ineffective or failed internal processes, to implement risk management techniques people, systems, or external events which that will aid in the operations and its longterm strategic plans. Further, the ability to achieve critical business objectives is greatly enhanced by identifying and addressing risks that could negatively impact the Company's operational performance.

Wigton has identified a wide range of risks mitigation is not just a business expense; it to include operational, strategic, natural disasters and regulatory/compliance risks. Company to ensure minimum disruption to Accordingly, the Company's risk management business operations. is enhanced by the continuous review to analyse, implement mitigating strategies, monitor, and report on, these risks that could impact the operation or strategic objectives of the Company and which will change as the Company evolves and successfully embarks on new goals and objectives.

The Board of Directors has overall responsibility for the establishment of the risk culture and risk profile and approval of strategic objectives and future performance the risk and strategic initiatives. The Audit of the Company was accordingly done and and Risk Committee of the Board reviews and the action plans to mitigate the risks defined endorses the risk and the risk appetite.

Wigton knows that the nature of risk management demands continuous vigilance and if not managed well, risks could result in losses, regulatory sanctions and penalties, and damage to reputation, any of which may adversely impact the ability to efficiently execute the business' strategies. For these reasons, the risk governance is based on a proactive approach which is essential to the oversight and management of the identified risks at various levels.

Operational risk is the risk of loss as a result can disrupt the flow of business operations.

Wigton invests in technology, the training of its employees, robust internal processes, segregation of duties and the conduct of thorough risk assessments to identify potential vulnerabilities. Operational risk is an investment in the future success of the

Strategic Risk

The Company continues the implementation of its strategic plan. The plan focuses on the evaluation, execution, and continuous monitoring of the business, diversification of the Company into other renewable sources of energy both locally and regionally. A robust assessment of the key risks facing the Company, including those that impact the as key features of the plan.

59 | Annual Report 2023 The road to Diversification Annual Report 2023 The road to Diversification



Natural Disasters

The impact of the threat of more dangerous natural disasters on the Company's operations is also a critical risk consideration. To appropriately manage this risk the Company ensures that all its assets are appropriately insured against loss or damage and operational downtime. The Company also ensures that the availability of the wind turbines is maintained at industry standards to ensure the wind is captured once available.

The Company continues to face an increase in insurance premiums. Wigton actively monitors this risk associated with the potential negative impact of natural disasters and negotiates with insurers with the aim of realising the most effective insurance coverage and premiums. As the world continues to manoeuvre and manage the effects of the Covid-19 pandemic and the impact of the invasion on the Ukraine which continue to negatively impact the supply chain; backlog and increased cost associated with spare parts and equipment remains a key focus for the Company. Nevertheless, the impact of delays and increased costs so associated, are mitigated by Wigton's robust supply chain management and its relationships with suppliers.

Regulatory/Compliance Risk

Regulatory compliance is increasingly stringent. As a publicly listed entity, Wigton must comply with the regulatory requirements that could result in fines, legal penalties, and the suspension of business operations if not adhered to. By investing in risk mitigation, we not only protect the business from financial loss but also ensure that we remain in compliance with the law and regulatory requirements.

As Wigton continues to grow and achieve its strategic objectives, there is the commitment to proactive risk management to protect shareholder value and support the long-term sustainability of the business. By addressing the various risks and implementing strong internal controls, we aim to navigate the business successfully and capitalize on opportunities for growth.

OUTLOOK

Wigton's primary aim is to sustain its current operations, develop new assets, undertake new investments and increase the mix of renewable energy it offers to support affordable, reliable and cleaner energy. By doing so, the Company aims to generate additional value for its shareholders.

The Company is geared towards diversification and increasing its mix of energy offerings and is accordingly exploring business opportunities and partnerships that will see it as an energy solution company. In this regard Wigton will continue to offer and undertake solutions in wind, solar and other areas of renewables, clean technology solutions, as well as investment opportunities to ensure continued shareholder value. The Company looks forward to the request for proposals for the supply of renewable energy to the national grid by the Generation Procurement Entity of Jamaica and from which it may develop another renewable energy plant, where it is successful in the tender process. There are also projected plans to commercially develop the land at Ferry Pen, St. Andrew that the Company acquired during the period in order to further ensure a return on the Company's real estate investment.

In relation to its Wigton Phase I operations, the Company is still in discussions with stakeholders on the repowering of Wigton Phase I in order to implement newer and more efficient wind turbines at this plant. It is anticipated that discussions will conclude in the 2023/2024 financial year and a definitive position arrived at as to the financial viability of the project to sustain shareholder value.

Wigton continues to align its capital allocation to its strategy. This includes making appropriate choices between increasing distributions to shareholders, investing in the business and strengthening the balance sheet of the Company.

The Board and management never lose sight of the primary aim of the Company and the goal of ensuring viable, profitable, and safe operations for the growth of shareholder value.

The road to Diversification

The road to Diversification Annual Report 2023

SHAREHOLDINGS

TEN (10) LARGEST ORDINARY SHAREHOLDERS AS AT MARCH 31, 2023

	Shareholder	Units	Percentage
1	Mayberry Jamaican Equities Limited	1,100,000,000	10.0000%
2	Victoria Mutual Building Society	1,080,497,962	9.8227%
3	National Insurance Fund	706,797,283	6.4254%
4	ATL Group Pension Fund Trustees NOM Limited	598,872,710	5.4443%
5	Sagicor Investments Jamaica–Account #1388842	490,192,711	4.4563%
6	Prime Asset Management-Pooled Equity Fund	256,140,032	2.3258%
7	Geoffrey Ford	217,502,143	1.9773%
8	Sagicor Equity Fund	111,782,470	1.0162%
9	Mayberry Investment Ltd. Pension Scheme	85,668,509	0.7788%
10	MF&G Asset Management Limited-Jamaica Investment Fund	79,939,436	0.7267%

SHAREHOLDINGS OF DIRECTORS AND THEIR CONNECTED PARTIES AS AT MARCH 31, 2023

Name of Director	Direct Shareholding	Connected Parties' Shareholding	Total
Oliver Holmes	-	1,000,000	1,000,000
Earlington Barrett	2,000,000	-	2,000,000
Nigel Davy	-	1,940,000	1,940,000
Dennis Chung	2,500,000	-	2,500,000
Jacqueline M. Stewart Lechler	11,252,269	-	11,252,269
M. Georgia Gibson Henlin	-	600,000	600,000
Gregory Shirley	2,000,000	-	2,000,000
Hugh G. Johnson	160,000	-	160,000
Omar Azan	-	-	-
Dan Theoc	14,012,000	-	14,012,000
Mariame McIntosh Robinson	-	-	-

There has been no change in the Directors' shareholdings occurring between March 31, 2023 and the date of publication of this Annual Report.

At no time during or at the end of the financial year has any Director, had any *material* interest in any contract or arrangement in relation to the business of Wigton. It is noted, nevertheless, that Director Nigel Davy is a shareholder and director of Innovative Energy Company DBA IEC SPEI Limited, a company with which Wigton currently has a joint venture arrangement for the development of green energy projects.

SHAREHOLDINGS OF SENIOR MANAGEMENT AND THEIR CONNECTED PARTIES AS AT MARCH 31, 2023

	-		
Name of Senior Manager	Direct Shareholding	Connected Parties' Shareholding	Total
Earlington Barrett	2,000,000	-	2,000,000
Michelle Chin Lenn	800,000	-	800,000
Shaun Treasure	200,000	200,000	400,000
Shaneek Clacken	-	-	-

63 | Annual Report 2023 | The road to Diversification | The road to Diversification |





Financial Statements 31 March 2023

Wigton Windfarm Limited

Index 31 March 2023

	Page
Independent Auditor's Report to the Members	
Financial Statements	
Consolidated statement of comprehensive income	1
Consolidated statement of financial position	2 -3
Consolidated statement of changes in equity	4
Consolidated statement of cash flows	5
Company statement of comprehensive income	6
Company statement of financial position	7-8
Company statement of changes in equity	9
Company statement of cash flows	10
Notes to the financial statements	11 – 74



Independent auditor's report

To the Shareholders of Wigton Windfarm Limited

Report on the audit of the consolidated and stand-alone financial statements

Our opinion

In our opinion, the consolidated financial statements and the stand-alone financial statements give a true and fair view of the consolidated financial position of Wigton Windfarm Limited (the Company) and its affiliates (together 'the Group') and the stand-alone financial position of the Company as at 31 March 2023, and of their consolidated and stand-alone financial performance and their consolidated and stand-alone cash flows for the year then ended in accordance with International Financial Reporting Standards (IFRS) and with the requirements of the Jamaican Companies Act.

What we have audited

The Group's consolidated and stand-alone financial statements comprise:

- the consolidated statement of financial position as at 31 March 2023;
- the consolidated statement of comprehensive income for the year then ended;
- the consolidated statement of changes in equity for the year then ended;
- the consolidated statement of cash flows for the year then ended;
- the company statement of financial position as at 31 March 2023;
- the company statement of comprehensive income for the year then ended;
- the company statement of changes in equity for the year then ended;
- the company statement of cash flows for the year then ended; and
- the notes to the financial statements, which include significant accounting policies and other explanatory information.

Basis for opinion

We conducted our audit in accordance with International Standards on Auditing (ISAs). Our responsibilities under those standards are further described in the *Auditor's responsibilities for the audit of the consolidated and stand-alone financial statements* section of our report.

We believe that the audit evidence we have obtained is sufficient and appropriate to provide a basis for our opinion.

Independence

We are independent of the Group in accordance with the International Code of Ethics for Professional Accountants (including International Independence Standards) issued by the International Ethics Standards Board for Accountants (IESBA Code). We have fulfilled our other ethical responsibilities in accordance with the IESBA Code.

PricewaterhouseCoopers, Scotiabank Centre, Duke Street, Box 372, Kingston, Jamaica T: (876) 922 6230, F: 876) 922 7581, www.pwc.com/jm

B.L. Scott B.J. Denning G.A. Reece P.A. Williams R.S. Nathan C.I. Bell-Wisdom G.K. Moore T.N. Smith DaSilva K.D. Powell.



Emphasis of Matter

We draw attention to Note 29 to these financial statements, which indicates that subsequent to year-end, the Group's management received formal correspondence from the Tax Administration Jamaica (TAJ) stating that the tax rate applicable for certain independent power producers regulated by the Office of Utilities Regulation (OUR) will be amended to a standard corporate tax rate of 25%, from the higher tax rate of 33 1/3% imposed on certain regulated entities. As the correspondence was received subsequent to year-end, the tax balances of the Company have been determined using the 33 1/3% tax rate prevailing as at 31 March 2023. Our opinion is not modified in respect of this matter.

Our audit approach

Audit scope

As part of designing our audit, we determined materiality and assessed the risks of material misstatement in the consolidated and stand-alone financial statements. In particular, we considered where management made subjective judgements; for example, in respect of significant accounting estimates that involved making assumptions and considering future events that are inherently uncertain. As in all of our audits, we also addressed the risk of management override of internal controls, including, among other matters, consideration of whether there was evidence of bias that represented a risk of material misstatement due to fraud.

How we tailored our group audit scope

We tailored the scope of our audit in order to perform sufficient work to enable us to provide an opinion on the consolidated financial statements as a whole, taking into account the structure of the Group, the accounting processes and controls, and the industry in which the Group operates.

The Group comprises the parent company, Wigton Windfarm Limited, its investment in an associate, Flash Holdings Limited, which is incorporated in St. Lucia, as well as its interest in a joint arrangement.

Key audit matters

Key audit matters are those matters that, in our professional judgment, were of most significance in our audit of the consolidated and stand-alone financial statements of the current period. These matters were addressed in the context of our audit of the consolidated and stand-alone financial statements as a whole, and in forming our opinion thereon, and we do not provide a separate opinion on these matters.





Key audit matter

How our audit addressed the key audit matter

Impairment of investment in associate (Group and Company)

Refer to notes 2b, 4c, and 12 to the financial statements for disclosures of related accounting policies and balances.

On 8 March 2022, the Company acquired 21% of Flash Holdings Limited (Flash) and its subsidiary for a total consideration of \$138 million. As a result of the total shareholding and certain changes to the composition of Flash's board, management concluded that it has significant influence over Flash, and consequently, that Flash is an associate of the Company and Group.

The investment in associate accounts for \$128 million or 1.17% of total assets of the Group and \$138 million or 1.25% of total assets of the Company as at 31 March 2023.

Management considered impairment indicators, such as the fact that the carrying value of the investment in Flash exceeds the Group's share of the net assets of Flash, and accordingly performed an impairment analysis over the investment in associate balance at the statement of financial position date. The Group was assisted by external valuation experts in this process and utilised a discounted cash flow (DCF) model to determine the value in use.

We focused on this area due to the magnitude of the balance and because the impairment assessment involves significant judgement and estimation, which is sensitive to changes in key assumptions.

The key assumptions were assessed by management as being:

- Discount rate; and
- Terminal value growth rate.

With the assistance of our valuation expert, our approach to addressing the matter involved the following procedures, amongst others:

- Assessed the competence and capability of management's valuation expert.
- Obtained an understanding of the process used by management to determine the value in use of the investment in associate.
- Tested management's DCF model and the valuation assumptions and inputs by:
 - Referencing the 31 March 2023 base year financial information to current year results;
 - Assessing the reasonableness of management's forecasting by comparing the forecasted information to industry and independent economic data;
 - Evaluating the discount rate by recomputing the cost of capital; and
 - Evaluating the terminal value growth rate by reference to externally derived data where available.
- Tested the mathematical accuracy of management's discounted cash flows by reperforming the underlying calculations.

Based on the results of the procedures performed, management's assumptions and judgements relating to the carrying value of the investment in associate, in our view, were not unreasonable.

Other information

Management is responsible for the other information. The other information comprises the Annual Report (but does not include the consolidated and stand-alone financial statements and our auditor's report thereon), which is expected to be made available to us after the date of this auditor's report.

Our opinion on the consolidated and stand-alone financial statements does not cover the other information and we will not express any form of assurance conclusion thereon.

In connection with our audit of the consolidated and stand-alone financial statements, our responsibility is to read the other information identified above when it becomes available and, in doing so, consider whether the other information is materially inconsistent with the consolidated and stand-alone financial statements or our knowledge obtained in the audit, or otherwise appears to be materially misstated.

When we read the Annual Report, if we conclude that there is a material misstatement therein, we are required to communicate the matter to those charged with governance.

Responsibilities of management and those charged with governance for the consolidated and stand-alone financial statements

Management is responsible for the preparation of the consolidated and stand-alone financial statements that give a true and fair view in accordance with IFRS and with the requirements of the Jamaican Companies Act, and for such internal control as management determines is necessary to enable the preparation of consolidated and stand-alone financial statements that are free from material misstatement, whether due to fraud or error.

In preparing the consolidated and stand-alone financial statements, management is responsible for assessing the Group and Company's ability to continue as a going concern, disclosing, as applicable, matters related to going concern and using the going concern basis of accounting unless management either intends to liquidate the Group or the Company or to cease operations, or has no realistic alternative but to do so.

Those charged with governance are responsible for overseeing the Group and Company's financial reporting process.

Auditor's responsibilities for the audit of the consolidated and stand-alone financial statements

Our objectives are to obtain reasonable assurance about whether the consolidated and stand-alone financial statements as a whole are free from material misstatement, whether due to fraud or error, and to issue an auditor's report that includes our opinion. Reasonable assurance is a high level of assurance, but is not a guarantee that an audit conducted in accordance with ISAs will always detect a material misstatement when it exists. Misstatements can arise from fraud or error and are considered material if, individually or in the aggregate, they could reasonably be expected to influence the economic decisions of users taken on the basis of these consolidated and stand-alone financial statements.

69 | Annual Report 2023 | The road to Diversification | The road t



As part of an audit in accordance with ISAs, we exercise professional judgment and maintain professional scepticism throughout the audit. We also:

- Identify and assess the risks of material misstatement of the consolidated and stand-alone financial statements, whether due to fraud or error, design and perform audit procedures responsive to those risks, and obtain audit evidence that is sufficient and appropriate to provide a basis for our opinion. The risk of not detecting a material misstatement resulting from fraud is higher than for one resulting from error, as fraud may involve collusion, forgery, intentional omissions, misrepresentations, or the override of internal control.
- Obtain an understanding of internal control relevant to the audit in order to design audit procedures
 that are appropriate in the circumstances, but not for the purpose of expressing an opinion on the
 effectiveness of the Group and Company's internal control.
- Evaluate the appropriateness of accounting policies used and the reasonableness of accounting estimates and related disclosures made by management.
- Conclude on the appropriateness of management's use of the going concern basis of accounting and, based on the audit evidence obtained, whether a material uncertainty exists related to events or conditions that may cast significant doubt on the Group or Company's ability to continue as a going concern. If we conclude that a material uncertainty exists, we are required to draw attention in our auditor's report to the related disclosures in the consolidated and stand-alone financial statements or, if such disclosures are inadequate, to modify our opinion. Our conclusions are based on the audit evidence obtained up to the date of our auditor's report. However, future events or conditions may cause the Group or Company to cease to continue as a going concern.
- Evaluate the overall presentation, structure and content of the consolidated and stand-alone financial statements, including the disclosures, and whether the consolidated and stand-alone financial statements represent the underlying transactions and events in a manner that achieves fair presentation.
- Obtain sufficient appropriate audit evidence regarding the financial information of the entities or business activities within the Group to express an opinion on the consolidated financial statements.
 We are responsible for the direction, supervision and performance of the group audit. We remain solely responsible for our audit opinion.

We communicate with those charged with governance regarding, among other matters, the planned scope and timing of the audit and significant audit findings, including any significant deficiencies in internal control that we identify during our audit.

We also provide those charged with governance with a statement that we have complied with relevant ethical requirements regarding independence, and to communicate with them all relationships and other matters that may reasonably be thought to bear on our independence, and where applicable, actions taken to eliminate threats or safeguards applied.



From the matters communicated with those charged with governance, we determine those matters that were of most significance in the audit of the consolidated and stand-alone financial statements of the current period and are therefore the key audit matters. We describe these matters in our auditor's report unless law or regulation precludes public disclosure about the matter or when, in extremely rare circumstances, we determine that a matter should not be communicated in our report because the adverse consequences of doing so would reasonably be expected to outweigh the public interest benefits of such communication.

Report on other legal and regulatory requirements

As required by the Jamaican Companies Act, we have obtained all the information and explanations which, to the best of our knowledge and belief, were necessary for the purposes of our audit.

In our opinion, proper accounting records have been kept, so far as appears from our examination of those records, and the accompanying consolidated and stand-alone financial statements are in agreement therewith and give the information required by the Jamaican Companies Act, in the manner so required.

The engagement partner on the audit resulting in this independent auditor's report is Tricia-Ann Smith DaSilva.

Chartered Accountants Kingston, Jamaica 28 July 2023

Consolidated Statement of Comprehensive Income Year ended 31 March 2023

(expressed in Jamaican dollars unless otherwise indicated)

	Note	2023 \$'000	Restated 2022 \$'000
Sales		2,218,435	2,049,232
Cost of sales	7	(860,330)	(819,572)
Gross Profit		1,358,105	1,229,660
Other income	6	326,367	255,615
General administrative expenses	7	(619,127)	(607,784)
Operating Profit		1,065,345	877,491
Finance expense, net	9	(424,371)	(335,494)
Share of net profit of joint venture	12	5,007	-
Share of net loss of associate	12	(9,388)	(40)
Profit before Taxation		636,593	541,957
Income tax expense	4(a), 10, 29	(327,948)	(104,557)
Net Profit		308,645	437,400
Other Comprehensive Income, net of taxes -			
Items that will not be reclassified to profit or loss - Changes in the fair value of equity investments at fair value			
through other comprehensive income	16	(4,828)	(2,073)
Remeasurements of pension and other post-employment benefits	16	5,330	17,052
Total other comprehensive income, net of taxes		502	14,979
Total Comprehensive Income		309,147	452,379
Earnings per stock unit	14	\$0.03	\$0.04

Refer to Note 29 for a description of the subsequent event detailing incoming changes to the applicable tax rate that would be used from financial year ending 31 March 2024 onwards.

Wigton Windfarm Limited

Consolidated Statement of Financial Position 31 March 2023

(expressed in Jamaican dollars unless otherwise indicated)

Non-current assets	Note	2023 \$'000	Restated 2022 \$'000	Restated 1 April 2021 \$'000
	11	6,059,000	6,442,605	6,913,397
Property, plant and equipment Investment in associate and joint operations	12	128,104	137,492	0,913,397
• • •	25	100,660	105,698	149,936
Right-of-use assets	25 15	7,343	105,696	149,936
Pension plan assets Financial assets at fair value through other	15	7,343	10,014	-
comprehensive income	13	9,647	16,890	_
Total non-current assets		6,304,754	6,712,699	7,063,333
Current assets				
Inventories	18	32,591	22,563	8,033
Accounts receivable	17	222,744	311,794	434,051
Taxation recoverable	29	281,330	· ·	434,031
	29 12		64,398	-
Cash subject to restrictions		311,078	2 020 025	2 244 427
Cash and cash equivalents Total current assets	20	3,822,730 4,670,473	3,829,935 4,228,690	3,241,427 3,683,511
Total current assets		4,070,473	4,228,090	3,003,511
Current liabilities				
Accounts payable	21	306,465	306,121	79,743
Taxation payable		-	-	24,929
Current portion of lease liabilities	25	19,802	19,802	16,405
Current portion of long-term liabilities	24	869,812	886,408	20,760
Total current liabilities		1,196,079	1,212,331	141,837
Net current assets		3,474,394	3,016,359	3,541,674
Total assets, net of current liabilities		9,779,148	9,729,058	10,605,007

Wigton Windfarm Limited

Consolidated Statement of Financial Position 31 March 2023

(expressed in Jamaican dollars unless otherwise indicated)

	Note	2023 \$'000	Restated 2022 \$'000	Restated 1 April 2021 \$'000
Equity				
Share capital	22	202,598	202,598	202,598
Retained earnings		4,226,611	3,977,469	3,725,290
Total equity		4,429,209	4,180,067	3,927,888
Non-current liabilities				
Capital grants	23	22,395	42,569	62,743
Lease liabilities	25	95,258	97,964	145,905
Long-term liabilities	24	3,765,208	4,425,180	5,579,241
Post-employment benefit obligation	15	8,837	20,919	33,158
Pension plan liability	15	-	-	818
Deferred tax liabilities	16, 29	1,458,241	962,359	855,254
Total non-current liabilities		5,349,939	5,548,991	6,677,119
Total equity and non-current liabilities		9,779,148	9,729,058	10,605,007

Approved for issue by the Board of Directors on 26 July 2023 and signed on its behalf:

Oliver W. Holmes

Chairman

Earlington Barrett

Managing Director

Wigton Windfarm Limited

Consolidated Statement of Changes in Equity Year ended 31 March 2023

(expressed in Jamaican dollars unless otherwise indicated)

	Note	Number of Shares '000	Share Capital \$'000	Retained Earnings \$'000	Total \$'000
Balance at 1 April 2021, as previously stated	_	11,000,000	202,598	4,016,375	4,218,973
Restatement	28	-	-	(291,085)	(291,085)
Balance at 1 April 2021, as restated		11,000,000	202,598	3,725,290	3,927,888
Net profit, as restated		-	-	437,400	437,400
Other comprehensive income, as restated		-	-	14,979	14,979
Total comprehensive income, as restated	_	-	-	452,379	452,379
Transaction with owners					
Dividends paid	26		-	(200,200)	(200,200)
Balance at 31 March 2022, as restated	_	11,000,000	202,598	3,977,469	4,180,067
Net profit		-	-	308,645	308,645
Other comprehensive income		-	-	502	502
Total comprehensive income	_	-	-	309,147	309,147
Transaction with owners					
Dividends paid	26_	-		(60,005)	(60,005)
Balance at 31 March 2023	_	11,000,000	202,598	4,226,611	4,429,209

75 | Annual Report 2023 | The road to Diversification | The road t

Wigton Windfarm Limited

Consolidated Statement of Cash Flows Year ended 31 March 2023

(expressed in Jamaican dollars unless otherwise indicated)

	Note	2023 \$'000	Restated 2022 \$'000
SOURCES OF CASH:		•	•
Operating Activities			
Cash provided by operating activities	27	1,659,284	1,578,004
Financing Activities			
Loans repaid	24	(868,000)	-
Lease repaid during the year	25	(21,204)	(19,228)
Additional loans proceeds received during the year	24	161,758	-
Payment of debt issuance costs	24	-	(173,797)
Interest paid	24	(385,503)	(444,339)
Dividend paid	26	(60,005)	(200,200)
Cash used in financing activities		(1,172,954)	(837,564)
Investing Activities			
Purchase of property, plant and equipment	11	(347,174)	(222,087)
Proceeds from sale of property plant and equipment		-	714
Acquisition of investment in associate	12	-	(137,532)
Acquisition of investment in joint venture	12	(30,664)	-
Proceeds from return of investment in joint venture	12	35,671	-
Cash received from contract and placed on restricted deposit	12	(201,178)	
Payment for performance bond and placed on restricted deposit Acquisition of financial assets at fair value through other	12	(109,900)	
comprehensive income	13	-	(19,999)
Interest received		206,844	131,100
Cash used in investing activities		(446,401)	(247,804)
Increase in cash and cash equivalents		39,929	492,636
Exchange (losses)/gains on cash and cash equivalents		(47,134)	95,872
Cash and cash equivalents at beginning of year		3,829,935	3,241,427
CASH AND CASH EQUIVALENTS AT END OF THE YEAR	20	3,822,730	3,829,935

Wigton Windfarm Limited

Company Statement of Comprehensive Income Year ended 31 March 2023

(expressed in Jamaican dollars unless otherwise indicated)

	Note	2023 \$'000	Restated 2022 \$'000
Sales		2,218,435	2,049,232
Cost of sales	7	(860,330)	(819,572)
Gross Profit		1,358,105	1,229,660
Other income	6	331,374	255,615
General administrative expenses	7	(611,628)	(607,784)
Operating Profit		1,077,851	877,491
Finance expense, net	9	(424,371)	(335,494)
Profit before Taxation		653,480	541,997
Income tax expense	4(a), 10, 29	(327,948)	(104,557)
Net Profit		325,532	437,440
Other Comprehensive Income, net of taxes -			
Items that will not be reclassified to profit or loss - Changes in the fair value of equity investments at fair value			
through other comprehensive income	16	(4,828)	(2,073)
Remeasurements of pension and other post-employment benefits	16	5,330	17,052
Total other comprehensive income, net of taxes		502	14,979
Total Comprehensive Income		326,034	452,419

Refer to Note 29 for a description of the subsequent event detailing incoming changes to the applicable tax rate that would be used from financial year ending 31 March 2024 onwards.

Wigton Windfarm Limited

Company Statement of Financial Position 31 March 2023

(expressed in Jamaican dollars unless otherwise indicated)

	Note	2023 \$'000	Restated 2022 \$'000	Restated 1 April 2021 \$'000
Non-current assets				
Property, plant and equipment	11	6,059,000	6,442,605	6,913,397
Investment in associate and joint operations	12	138,522	137,532	-
Right-of-use assets	25	100,660	105,698	149,936
Pension plan assets	15	7,343	10,014	-
Financial assets at fair value through other				
comprehensive income	13	9,647	16,890	
Total non-current assets		6,315,172	6,712,739	7,063,333
Current assets				
Inventories	18	19,529	22,563	8,033
Accounts receivable	17	222,744	311,794	434,051
Taxation recoverable	29	281,330	64,398	_
Cash subject to restrictions	12	311,078	-	-
Cash and cash equivalents	20	3,822,730	3,829,935	3,241,427
Total current assets		4,657,411	4,228,690	3,683,511
Current liabilities				
Accounts payable	21	286,894	306,121	79,743
Taxation payable		-	-	24,929
Current portion of lease liabilities	25	19,802	19,802	16,405
Current portion of long-term liabilities	24	869,812	886,408	20,760
Total current liabilities		1,176,508	1,212,331	141,837
Net current assets		3,480,903	3,016,359	3,541,674
Total assets, net of current liabilities		9,796,075	9,729,098	10,605,007

Wigton Windfarm Limited

Company Statement of Financial Position 31 March 2023

(expressed in Jamaican dollars unless otherwise indicated)

	Note	2023 \$'000	Restated 2022 \$'000	Restated 1 April 2021 \$'000
Equity				
Share capital	22	202,598	202,598	202,598
Retained earnings		4,243,538	3,977,509	3,725,290
Total equity		4,446,136	4,180,107	3,927,888
Non-current liabilities				
Capital grants	23	22,395	42,569	62,743
Lease liabilities	25	95,258	97,964	145,905
Long-term liabilities	24	3,765,208	4,425,180	5,579,241
Post-employment benefit obligation	15	8,837	20,919	33,158
Pension plan liability	15	-	-	818
Deferred tax liabilities	16, 29	1,458,241	962,359	855,254
Total non-current liabilities		5,349,939	5,548,991	6,677,119
Total equity and non-current liabilities		9,796,075	9,729,098	10,605,007

Approved for issue by the Board of Directors on 26 July 2023 and signed on its behalf:

Oliver W. Holmes Ch

Chairman

Earlington Barrett

Managing Director

Wigton Windfarm Limited

Company Statement of Changes in Equity
Year ended 31 March 2023

(expressed in Jamaican dollars unless otherwise indicated)

	Note_	Number of Shares '000	Share Capital \$'000	Retained Earnings \$'000	Total \$'000
Balance at 1 April 2021, as previously stated		11,000,000	202,598	4,016,375	4,218,973
Restatement	28	-	-	(291,085)	(291,085)
Balance at 1 April 2021, as restated	_	11,000,000	202,598	3,725,290	3,927,888
Net profit, as restated		-	-	437,440	437,440
Other comprehensive income, as restated		-	-	14,979	14,979
Total comprehensive income, as restated	_	-	-	452,419	452,419
Transaction with owners					
Dividends paid	26	-	-	(200,200)	(200,200)
Balance at 31 March 2022, as restated	_	11,000,000	202,598	3,977,509	4,180,107
Net profit		-	-	325,532	325,532
Other comprehensive income		-	-	502	502
Total comprehensive income	_	-	-	326,034	326,034
Transaction with owners					
Dividends paid	26	-	-	(60,005)	(60,005)
Balance at 31 March 2023	_	11,000,000	202,598	4,243,538	4,446,136

Wigton Windfarm Limited

Company Statement of Cash Flows Year ended 31 March 2023

(expressed in Jamaican dollars unless otherwise indicated)

	Note	2023 \$'000	Restated 2022 \$'000
SOURCES OF CASH:			
Operating Activities			
Cash provided by operating activities	27	1,665,281	1,578,004
Financing Activities			
Loans repaid	24	(868,000)	-
Lease repaid during the year	25	(21,204)	(19,228)
Additional loans proceeds received during the year	24	161,758	-
Payment of debt issuance costs	24	-	(173,797)
Interest paid	24	(385,503)	(444,339)
Dividend paid	26	(60,005)	(200,200)
Cash used in financing activities		(1,172,954)	(837,564)
Investing Activities			
Purchase of property, plant and equipment	11	(347,174)	(222,087)
Proceeds from sale of property plant and equipment		-	714
Acquisition of investment in associate	12	-	(137,532)
Acquisition of investment in subsidiary	12	(990)	-
Capital investment in joint venture	12	(30,664)	-
Proceeds from return of investment in joint venture	12	30,664	-
Cash received from contract and placed on restricted deposit	12	(201,178)	-
Payment for performance bond and placed on restricted deposit Acquisition of financial assets at fair value through other	12	(109,900)	-
comprehensive income	13	-	(19,999)
Interest received		206,844	131,100
Cash used in investing activities		(452,398)	(247,804)
Increase in cash and cash equivalents		39,929	492,636
Exchange (losses)/gains on cash and cash equivalents		(47,134)	95,872
Cash and cash equivalents at beginning of year		3,829,935	3,241,427
CASH AND CASH EQUIVALENTS AT END OF THE YEAR	20	3,822,730	3,829,935

Wigton Windfarm Limited

Notes to the Financial Statements 31 March 2023

(expressed in Jamaican dollars unless otherwise indicated)

1. Identification and Activities

Wigton Windfarm Limited (the Company) is incorporated and domiciled in Jamaica. The Company was incorporated on 12 April 2000. It was formerly a wholly owned subsidiary of the Petroleum Corporation of Jamaica. On 22 May 2019, the Company became a publicly listed entity on the Jamaica Stock Exchange's Main Market. The Company's registered office is located at 36 Trafalgar Road, Kingston 10.

The principal activity of the Company is the generation and sale of electricity from wind technology.

The Company, together with its interests in an associated company and joint arrangement (Note 12), are referred to as "the Group".

2. Summary of Significant Accounting Policies

The principal accounting policies applied in the preparation of these financial statements are set out below. These policies have been consistently applied to all the years presented, unless otherwise stated.

(a) Basis of preparation

The consolidated financial statements of the Group and the financial statements of the Company standing alone (together referred to as the financial statements) have been prepared in accordance with and comply with International Financial Reporting Standards (IFRS) and have been prepared under the historical cost convention, as modified by the revaluation of financial assets at fair value through other comprehensive income.

The preparation of financial statements in conformity with IFRS requires the use of certain critical accounting estimates. It also requires management to exercise its judgement in the process of applying the Group's accounting policies. Although these estimates are based on managements' best knowledge of current events and action, actual results could differ from those estimates. The areas involving a higher degree of judgement or complexity, or areas where assumptions and estimates are significant to the financial statements are disclosed in Note 4.

Standards, interpretations and amendments to published standards effective in the current year

Certain new standards, interpretations and amendments to existing standards that have been published, became effective during the current financial year. The Group has assessed the relevance of all such new standards, interpretations and amendments and has put into effect the following IFRS, which are immediately relevant to its operations.

• Amendments to IFRS 3, IAS 16, IAS 17 and some annual improvements on IFRS 1, IFRS 9, IAS 41 and IFRS 16 (effective for annual periods beginning on or after 1 January 2022). Amendments to IFRS 3, 'Business combinations' update a reference in IFRS 3 to the Conceptual Framework for Financial Reporting without changing the accounting requirements for business combinations. Amendments to IAS 16, 'Property, plant and equipment' prohibit a company from deducting from the cost of property, plant and equipment amounts received from selling items produced while the company is preparing the asset for its intended use. Instead, a company will recognise such sales proceeds and related cost in profit or loss. Amendments to IAS 37, 'Provisions, contingent liabilities and contingent assets' specify which costs a company includes when assessing whether a contract will be loss-making. Annual improvements make minor amendments to IFRS 1, 'First-time Adoption of IFRS', IFRS 9, 'Financial instruments', and the illustrative examples accompanying IFRS 16, 'Leases'. The adoption of these amendments did not have a significant impact on the financial statements of the Group.

Wigton Windfarm Limited

Notes to the Financial Statements **31 March 2023**

(expressed in Jamaican dollars unless otherwise indicated)

2. Summary of Significant Accounting Policies (Continued)

(a) Basis of preparation (continued)

Standards, interpretations and amendments to published standards that are not yet effective and have not been early adopted by the Group

Page 12

At the date of authorisation of these financial statements, the following standards, amendments and interpretations to existing standards have been issued which are mandatory for the Group's accounting periods beginning on or after 1 April 2022 or later periods, but were not effective at the year-end date, and which the Group has not early adopted.

- Narrow scope amendments to IAS 1, Presentation of financial statements', Practice statement 2 and IAS 8 (effective for annual periods beginning on or after 1 January 2023). The amendments to IAS 1 require companies to disclose their material accounting policy information rather than their significant accounting policies. The amendments to IFRS Practice Statement 2 provide guidance on how to apply the concept of materiality to accounting policy disclosures. The amendments aim to improve accounting policy disclosures and to help users of the financial statements to distinguish between changes in accounting estimates and changes in accounting policies. The amendment is not expected to have a significant impact on the financial statements of the Group.
- Amendment to IAS 12 Deferred tax related to assets and liabilities arising from a single transaction (effective for annual periods beginning on or after 1 January 2023). In specified circumstances, companies are exempt from servicing deferred tax when they recognise assets or liabilities for the first time. Previously, there had been some uncertainty about whether the exemption applied to transactions such as leases and decommissioning obligations-transactions for which companies recognise both an asset and a liability. The amendments clarify that the exemption does not apply and that companies are required to recognise deferred tax on such transactions. The aim of the amendments is to reduce diversity in the reporting of deferred tax on leases and decommissioning obligations. The amendment is not expected to have a significant impact on the financial statements of the Group.
- Amendment to IFRS 16 Leases on sale and leaseback (effective for annual periods beginning on or after 1 January 2024). These amendments include requirements for sale and leaseback transactions in IFRS 16 to explain how an entity accounts for a sale and leaseback after the date of the transaction. Sale and leaseback transactions where some or all the lease payments are variable lease payments that do not depend on an index or rate are most likely to be impacted. The amendment is not expected to have a significant impact on the financial statements of the Group.
- Amendment to IAS 1 Non-current liabilities with covenants (effective for annual periods beginning
 on or after 1 January 2023). These amendments clarify how conditions with which an entity must comply
 within twelve months after the reporting period affect the classification of a liability. The amendments also
 aim to improve information an entity provides related to liabilities subject to these conditions. The
 amendment is not expected to have a significant impact on the financial statements of the Group.

Wigton Windfarm Limited

Notes to the Financial Statements 31 March 2023

(expressed in Jamaican dollars unless otherwise indicated)

2. Summary of Significant Accounting Policies (Continued)

(b) Basis of consolidation

The Company qualifies as an entity that is not a parent but that has an investment in an associate and therefore must prepare financial statements that include the associate or on an equity accounting basis. These financial statements are referred to as 'economic interest' financial statements.

The Company did not meet any of the exemptions for entities that only have investments in associates or joint ventures from the requirement to prepare 'economic interest' financial statements.

Two sets of financial statements are included in this document as follows: consolidated financial statements that are equivalent to the 'economic interest' financial statements, and company financial statements. The investment in Flash Holdings Limited (Note 12) is accounted for at cost in the company financial statements, while the share in net profit of Flash are included and presented in the consolidated financial statements.

Investment in associate

An associate is an entity over which the Group has significant influence but not control or joint control. This is generally the case where the Group holds between 20% and 50% of the voting rights. Investment in associate is accounted for using the equity method of accounting, after initially being recognised at cost.

The Group's share of its associate's post-acquisition profits or losses is recognised in the income statement, and its share of post-acquisition movements in reserves is recognised in other comprehensive income. The cumulative post-acquisition movements are adjusted against the carrying amount of the investment. When the Group's share of losses in the associate equal or exceeds its interest in the associate, including any other unsecured receivables, the Group does not recognise further losses, unless it has incurred obligations or made payments on behalf of the associate. Dividends received or receivable from the associate are recognised as a reduction in the carrying amount of the investment.

Unrealised gains on transactions between the Group and its associate are eliminated to the extent of the Group's interest in the associate. Unrealised losses are also eliminated unless the transaction provides evidence of an impairment of the asset transferred. In the Company's statement of financial position, investments in associates are shown at cost.

The results of the associate with financial reporting year-end that is different from the Group are determined by prorating the results for the audited period as well as the period covered by management accounts (in the event that the accounting year ends more than three months prior to 31 March) to ensure that a full year of operations is accounted for, where applicable.

Interest in joint arrangements

A joint arrangement is an arrangement of which there is contractually agreed sharing of control by the Group with one or more parties, where decisions about the relevant activities relating to the joint arrangement require unanimous consent of the parties sharing control. The classification of a joint arrangement as a joint operation or a joint venture depends upon the rights and obligations of the parties to the arrangement.

A joint venture is a joint arrangement whereby the joint venturers have rights to the net assets of the arrangement. A joint operation is a joint arrangement whereby the joint operators have rights to the assets and obligations for the liabilities, relating to the arrangement.

Wigton Windfarm Limited

Notes to the Financial Statements

31 March 2023

(expressed in Jamaican dollars unless otherwise indicated)

2. Summary of Significant Accounting Policies (Continued)

(b) Basis of consolidation (continued)

Interest in joint arrangements (continued)

The Group's interest in a joint venture is accounted for in the financial statements using the equity method of accounting. Under the equity method of accounting, interests in joint ventures are initially recognised at cost and adjusted thereafter to recognise the Group's share of the post-acquisition profits or losses and movements in other comprehensive income.

Page 14

When the Group's share of losses in a joint venture equals or exceeds its interests in the joint venture (which includes any long-term interests that, in substance, form part of the Group's net investment in the joint venture), the Group does not recognise further losses, unless it has incurred obligations or made payments on behalf of the joint venture. If the joint venture subsequently reports profits, the Group resumes recognising its share of those profits only after its share of profits equals the share of losses not recognised. Where an entity loses joint control over a joint venture but retains significant influence, the Group does not remeasure its continued ownership interest at fair value.

When the Group undertakes its activities under joint operations, the Group as a joint operator recognises in relation to its interest in a joint operation:

- its assets, including its share of any assets held jointly;
- its liabilities, including its share of any liabilities incurred jointly;
- its revenue from the sale of its share of the output arising from the joint operation;
- its share of the revenue from the sale of the output by the joint operation; and
- its expenses, including its share of any expenses incurred jointly.

The Group accounts for the assets, liabilities, revenue and expenses relating to its interest in a joint operation in accordance with the IFRS Standards applicable to the particular assets, liabilities, revenue and expenses.

When a Group entity transacts with a joint operation in which a Group entity is a joint operator (such as a purchase of assets), the Group does not recognise its share of the gains and losses until it resells those assets to a third party.

Unrealised gains on transactions between the Group and its joint ventures are eliminated to the extent of the Group's interest in the joint ventures. Unrealised losses are also eliminated unless the transaction provides evidence of an impairment of the asset transferred.

Impairment

The requirements of IAS 36 are applied to determine whether it is necessary to recognise any impairment loss with respect to the Group's investment in an associate, joint operations, or a joint venture. When necessary, the entire carrying amount of the investment (including goodwill) is tested for impairment in accordance with IAS 36 as a single asset by comparing its recoverable amount (higher of value in use and fair value less costs of disposal) with its carrying amount. Any impairment loss recognised is not allocated to any asset, including goodwill that forms part of the carrying amount of the investment. Any reversal of that impairment loss is recognised in accordance with IAS 36 to the extent that the recoverable amount of the investment subsequently increases.

85 | Annual Report 2023 | The road to Diversification Annual Report 2023 | The road to Diversification 86

Wigton Windfarm Limited

Notes to the Financial Statements 31 March 2023

(expressed in Jamaican dollars unless otherwise indicated)

2. Summary of Significant Accounting Policies (Continued)

(c) Financial instruments

A financial instrument is any contract that gives rise to both a financial asset in one entity and a financial liability or equity of another entity.

Financial instruments on the statement of financial position include cash and cash equivalents, receivables and payables. The recognition methods adopted are disclosed in the individual policy statements associated with each item. The determination of the fair values of the Group's financial instruments is discussed in Note 3(d).

Financial assets

87 | Annual Report 2023

The Group classifies its financial assets in the following measurement categories:

- At fair value (either through other comprehensive income or through profit or loss); and
- At amortised cost.

The classification is based on the Group's business model for managing the financial assets and the contractual terms of the cash flows.

Purchases and sales of financial assets are recognised on trade-date, the date on which the Group commits to purchase or sell the asset. Financial assets are derecognised when the rights to receive cash flows from the financial assets have expired or have been transferred and the Group has transferred substantially all the risks and rewards of ownership.

At initial recognition, the Group measures a financial asset at its fair value plus transaction cost directly attributable to the acquisition of the financial asset in the case of a financial asset not at fair value through profit or loss. Transaction costs that are directly attributable to the acquisition of the financial asset carried at fair value through profit or loss are expensed in profit or loss.

Wigton Windfarm Limited

Notes to the Financial Statements **31 March 2023**

(expressed in Jamaican dollars unless otherwise indicated)

2. Summary of Significant Accounting Policies (Continued)

(c) Financial instruments (continued)

Financial assets (continued)

Debt instruments

Subsequent measurement of debt instruments is based on the Group's business model for managing the asset and the cash flow characteristics of the asset. There are three measurement categories into which the Group classifies its debt instruments:

Amortised cost - Assets that are held for collection of contractual cash flows where those cash flows
represent solely payments of principal and interest (SPPI) are measured at amortised cost. Interest
income from these financial assets is included in investment income using the effective interest rate
method. Any gain or loss arising on derecognition is recognised directly in profit or loss. Impairment losses
are presented as a separate line item in profit or loss.

Trade Receivables

Trade receivables relate mainly to Jamaica Public Service (JPS), through which all of the Group's business is transacted. Receivables are generally due for settlement within 45 days and therefore are all classified as current. Trade receivables are recognised initially at the amount of consideration that is unconditional unless they contain significant financing components, in which case they are recognised at fair value. The Group holds the trade receivables with the objective to collect the contractual cash flows. The cash flows of the Group's trade receivables are SPPI. Subsequent to initial recognition at fair value, the Group measures trade receivables at amortised cost using the effective interest method.

Other Financial Assets at Amortised Cost

The Group classifies its other financial assets at amortised cost only if both the asset is held within a business model the objective of which is to collect the contractual cash flows and the contractual terms give rise to cash flows that are SPPI. Other financial assets at amortised cost include cash and bank balances, and other receivables.

- At fair value through other comprehensive income Financial assets that are held for collection of contractual cash flows and for selling, where the assets' cash flows represent SPPI, are measured at fair value through other comprehensive income. Movements in the carrying amount are taken through other comprehensive income, except for the recognition of impairment gains or losses, interest income and foreign exchange gains and losses which are recognised in profit or loss. When the financial asset is derecognised, the cumulative gain or loss previously recognised in other comprehensive income is reclassified from equity to profit or loss and recognized in investment income. Interest income from these financial assets is included in investment income using the effective interest rate method. Foreign exchange gains and losses are also presented in investment income and impairment expenses are presented as a separate line item in the statement of profit or loss.
- At fair value through profit or loss Assets that do not meet the criteria for amortised cost or at fair value through other comprehensive income are measured at fair value through profit or loss. Gains or losses on a debt investment that is subsequently measured at fair value through profit or loss are recognised in profit or loss and presented net within investment income in the period in which they arise.

| The road to Diversification | Annual Report 2023 | The road to Diversification | 8

Wigton Windfarm Limited

Notes to the Financial Statements 31 March 2023

(expressed in Jamaican dollars unless otherwise indicated)

2. Summary of Significant Accounting Policies (Continued)

(c) Financial instruments (Continued)

Financial assets (continued)

Equity instruments

The Group measures all equity investments at fair value. Where the group's management has elected to present fair value gains and losses on equity investments in other comprehensive income, there is no subsequent reclassification of fair value gains and losses to profit or loss following the derecognition of the investment. Dividends from such investments continue to be recognised in profit or loss when the Group's right to receive payment is established.

Changes in the fair value of financial assets at fair value through profit or loss are recognised in investment income in the profit or loss statement as applicable. Impairment losses (and reversal of impairment losses) on equity investments measured at fair value through other comprehensive income are not reported separately from other changes in fair value.

Financial Asset at Fair Value Through Other Comprehensive Income

This category pertains to the Group's investment in listed shares of Sygnus Real Estate Finance Limited which the Group is holding as a strategic investment and not held for trading.

Impairment

89 | Annual Report 2023

The Group's financial assets at amortised cost and financial assets at fair value through other comprehensive income are subject to the expected credit loss (ECL) model in the determination of impairment. The impairment methodology applied depends on whether there has been a significant increase in credit risk.

The Group applies the IFRS 9 simplified approach to measure expected credit losses which uses a lifetime expected loss allowance for all trade receivables. To measure the expected credit losses, trade receivables have been grouped based on shared credit risk characteristics and the days past due.

The expected loss rates for the ECL at 31 March 2023 and 2022 are based on the payment profiles for services provided over a period of 36 months respectively and the corresponding historical credit losses experienced within this period. The historical loss rates are adjusted to reflect current and forward-looking information on macroeconomic factors affecting the ability of JPS to settle the receivables. The Group has identified the GDP and the inflation rate to be the most relevant factors, and accordingly adjusts the historical loss rates based on expected changes in these factors.

Trade receivables are written off when there is no reasonable expectation of recovery. Indicators that there is no reasonable expectation of recovery include, amongst others, the failure of a debtor to engage in a repayment plan with the Group, and a failure to make contractual payments for a period of greater than 45 days past due. Based on the nature of the client business there were no significant increase in credit risk, and this is solely due to the fact that the Group has a Power Purchase Agreements with its singular customer, JPS.

Where impairment losses on trade receivables have been identified these are presented as net impairment losses within operating profit. Subsequent recoveries of amounts previously written off are credited against the same line item.

The road to Diversification

Wigton Windfarm Limited

Notes to the Financial Statements

31 March 2023

(expressed in Jamaican dollars unless otherwise indicated)

3. Summary of Significant Accounting Policies (Continued)

(c) Financial instruments (Continued)

Financial liabilities

The Group's financial liabilities are initially measured at fair value, net of transaction costs, and are subsequently measured at amortised cost using the effective interest method. At year end date, the following were classified as financial liabilities: accounts payable and long-term liabilities.

(d) Foreign currency translation

Functional and presentation currency

Items included in the financial statements of the Group are measured using the currency of the primary economic environment in which the entity operates ('the functional currency'). The financial statements are presented in Jamaican dollars, which is also the Group's functional currency.

Transactions and balances

Foreign currency transactions are translated into the functional currency using the exchange rates prevailing at the dates of the transactions. Foreign exchange gains and losses resulting from the settlement of such transactions and from the translation of monetary assets and liabilities denominated in foreign currencies are recognised in the profit or loss in the statement of comprehensive income.

(e) Revenue recognition

Revenue comprises the fair value of the consideration received or receivable for the provision of services in the ordinary course of the Group's activities.

The Group recognizes revenue as performance obligations that are satisfied over time. Where a customer contract contains multiple performance obligations, the transaction price is allocated to each distinct performance obligation based on the relative stand-alone selling prices of the service being provided to the customer. It is probable that the entity will recognise revenue when the following specific criteria have been met for each of the Group's activities as described below.

Sales of electricity

Sale of electricity is recognised when the Group has generated and transferred the electricity to its customer, the customer has accepted the electricity and collectability of the related receivables is reasonably assured.

Revenues are earned from the Group's single customer (JPS). There is a contractual agreement that there is a 45-day payment period for final settlement of invoices. There is no significant financing component included in the power purchase agreement with JPS.

Interest income and expense

Interest income and expense are recognised in the statement of comprehensive income for all interest-bearing instruments using the effective interest method. The effective interest method is a method of calculating the amortised cost of a financial asset or a financial liability and of allocating the interest income or interest expense over the relevant period. The effective interest rate is the rate that exactly discounts estimated future cash payments or receipts through the expected life of the financial instrument or, when appropriate, a shorter period to the net carrying amount of the financial asset or financial liability. When calculating the effective interest rate, the Group estimates cash flows considering all contractual terms of the financial instrument but does not consider future credit losses. The calculation includes all fees paid or received between parties to the contract that are an integral part of the effective interest rate, transaction costs and all other premiums or

Annual Report 2023

The road to Diversification

Bad debts are written off during the year in which they are identified. discounts.

Page 18

Notes to the Financial Statements

31 March 2023

(expressed in Jamaican dollars unless otherwise indicated)

2. Significant Accounting Policies (Continued)

(e) Revenue recognition (continued)

Interest income and expense (continued)

Once a financial asset or a group of similar financial assets has been written down as a result of an impairment loss, interest income is recognised using the rate of interest used to discount the future cash flows for the purpose of measuring the impairment loss.

Other operating income

Other operating income is recognised as they accrue unless collectability is in doubt.

(f) Property, plant and equipment and depreciation

All property, plant and equipment (except land) are recorded at cost less accumulated depreciation. The cost of an item of property, plant and equipment initially recognised includes its purchase price and any cost that is directly attributable to bringing the asset to the location and condition necessary for it to be capable of operating in the manner intended by management. Costs also include borrowing costs that are directly attributable to the acquisition, construction or production of a qualifying asset.

Where significant parts of an item of property, plant and equipment are required to be replaced at intervals, the Group recognises such parts in the carrying amount of the property, plant and equipment as a replacement when it is probable that future economic benefits associated with the parts will flow to the Group and the cost of the parts can be measured reliably. The carrying amount of the replaced part is derecognised. All other repairs and maintenance are recognised as expenses in profit or loss during the period in which they are incurred.

Land is not depreciated. Depreciation is calculated on the straight-line basis to write off the cost of each asset, to its residual value over its estimated useful life as follows:

Plant	20 years
Computers	5 years
Service equipment	20 years
Furniture, fixtures and equipment	10 years
Motor vehicles	5 years
Training lab	20 years

The useful lives of assets are reviewed and adjusted, as appropriate, at the balance sheet date.

Where the carrying amount of an asset is greater than its estimated recoverable amount, it is written down immediately to its recoverable amount.

Gains and losses on disposals are determined by comparing proceeds with the carrying amount and are included in profit or loss.

(g) Impairment of long-lived assets

Property, plant and equipment and other non-current assets, are reviewed for impairment losses whenever events or changes in circumstances indicate that the carrying amount may not be recoverable. An impairment loss is recognised for the amount by which the carrying amount of the asset exceeds its recoverable amount, which is the higher of an asset's net selling price and value in use. For the purposes of assessing impairment, assets are grouped at the lowest levels for which there are separately identifiable cash flows.

Wigton Windfarm Limited

Notes to the Financial Statements

31 March 2023

(expressed in Jamaican dollars unless otherwise indicated)

2. Significant Accounting Policies (Continued)

(h) Income taxes

Taxation expense in the statement of comprehensive income comprises current and deferred tax charges. Current and deferred tax is charged or credited to profit in the statement of comprehensive income, except where they relate to items charged or credited to other comprehensive income or equity, in which case, they are also dealt with in other comprehensive income or equity.

Current tax charges are based on taxable profits for the year, which differ from the profit before tax reported because it excludes items that are taxable or deductible in other years, and items that are never taxable or deductible. The Group's liability for current income tax is calculated at tax rates that have been enacted at year end.

Deferred tax is the tax expected to be paid or recovered on differences between the carrying amounts of assets and liabilities and the corresponding tax bases. Deferred income tax is provided in full, using the liability method, on temporary differences arising between the tax bases of assets and liabilities and their carrying amounts in the financial statements. Currently enacted tax rates are used in the determination of deferred income tax.

Deferred tax assets are recognised to the extent that it is probable that future taxable profit will be available against which the temporary differences can be utilised.

(i) Cash and cash equivalent

Cash and Cash equivalent are carried in the statement of financial position at cost. For the purposes of the cash flow statement, cash and cash equivalents comprise cash at bank and in hand, deposits held at call with banks and investments in money market instruments with original maturities of 90 days or less, net of bank overdraft.

(j) Inventories

Inventories, consisting of materials and supplies for use in the Group's wind farm operations, are stated at the lower of cost and net realisable value. The cost of purchased inventory items are determined in a first-in, first out method and comprise the purchase price, import duties and other taxes and transport, handling, and other costs directly attributable to the acquisition of the inventory. Trade discounts, rebates and other similar items are deducted in determining the costs of purchase. Net realisable value is the estimated selling price less the estimated costs of completion and the estimated costs to sell. Write-downs to net realisable value (and reversals) are immediately included in profit or loss.

(k) Grants

Capital grants comprise the following:

- (i) The cost less accumulated depreciation of, plant and equipment donated to the Group, and
- (ii) Amounts granted to the Group subject to conditions that must be met, the primary condition being that the grant must be used for the acquisition or construction of property, plant and equipment.

The amounts meeting conditions include sums received for the purchase of property, plant and equipment. For each reporting period, an amount equivalent to the depreciation charge on the relevant property, plant and equipment for that period is transferred from capital grants as a credit to income.

(I) Borrowings

Loans are recorded at proceeds received net of fees paid. Finance charges, including direct issue costs are accounted for on an accrual basis to the statement of total comprehensive income using the effective interest method and are added to the carrying amount of the loan to the extent that they are not settled in the period in which they arise.

Wigton Windfarm Limited

Notes to the Financial Statements 31 March 2023

(expressed in Jamaican dollars unless otherwise indicated)

2. Summary of Significant Accounting Policies (Continued)

(m) Leases (as lessee)

Leases are recognised as a right-of-use asset and a corresponding liability at the date at which the leased asset is available for use by the Group.

Assets and liabilities arising from a lease are initially measured on a present value basis. Lease liabilities include the net present value of the following lease payments:

- fixed payments (including in-substance fixed payments),
- variable lease payment that are based on a rate, initially measured using the rate as at the commencement date
- the exercise price of a purchase option if the Group is reasonably certain to exercise that option, and
- payments of penalties for terminating the lease, if the lease term reflects the Group exercising that option.

The lease payments are discounted using the interest rate implicit in the lease. If that rate cannot be readily determined, which is generally the case for leases in the Group, the Group's incremental borrowing rate is used, being the rate that the individual Company would have to pay to borrow the funds necessary to obtain an asset of similar value to the right-of-use asset in a similar economic environment with similar terms, security and conditions.

To determine the incremental borrowing rate, the Group:

- where possible, uses recent third-party financing received by the individual lessee as a starting point,
- uses a build-up approach that starts with a risk-free interest rate adjusted for credit risk for leases
- makes adjustments specific to the lease, for example term, country, currency and security.

Lease payments are allocated between principal and finance cost. The finance cost is charged to profit or loss over the lease period so as to produce a constant periodic rate of interest on the remaining balance of the liability for each period.

Right-of-use assets are measured at cost comprising the following:

- the amount of the initial measurement of lease liability
- any lease payments made at or before the commencement date less any lease incentives received

Right-of-use assets are generally depreciated/amortised over the shorter of the asset's useful life and the lease term on a straight-line basis.

Wigton Windfarm Limited

Notes to the Financial Statements **31 March 2023**

(expressed in Jamaican dollars unless otherwise indicated)

2. Summary of Significant Accounting Policies (Continued)

(n) Employee benefits

Pension benefits

The Group participates in a defined benefit pension scheme. The scheme is funded through payments to trustee-administered funds, determined by periodic actuarial calculations. A defined benefit plan is a pension plan that defines an amount of pension benefit to be provided, usually as a function of one or more factors such as age, years of service or compensation.

Page 22

The asset or liability in respect of defined benefit plans is the difference between present value of the defined benefit obligation at the reporting date and the fair value of plan assets. Where a pension asset arises, the amount recognised is limited to the present value of any economic benefits available in the form of refunds from the plan or reduction in future contributions to the plan. The pension costs are assessed using the Projected Unit Credit Method. Under this method, the cost of providing pensions is charged in arriving at profit or loss so as to spread the regular cost over the service lives of the employees in accordance with the advice of the actuaries, who carry out a full valuation of the plans every year. The pension obligation is measured at the present value of the estimated future cash outflows using discount estimated rates based on market yields on government securities which have terms to maturity approximating the terms of the related liability.

Actuarial gains and losses arising from experience adjustments and changes in actuarial assumptions are charged or credited to other comprehensive income in the period in which they arise. Past-service costs are recognised immediately in profit or loss.

Other post-employment benefits

The Group provides post-employment medical benefits to its retirees through participation in a scheme operated by the former parent company. The entitlement to these benefits is usually based on the employee remaining in service up to retirement age and the completion of a minimum service period. The expected costs of these benefits are accrued over the period of employment, using an accounting methodology similar to that for the defined benefit pension plan. Actuarial gains and losses arising from experience adjustment and changes in actuarial assumptions are charged or credited to other comprehensive income in the period in which they arise. These obligations are valued annually by independent qualified actuaries.

(o) Dividend distribution

Dividend distribution to the Group's shareholders is recognised as a liability in the Group's financial statements in the period in which the dividends are approved by the Group's Board of Directors.

(p) Segment information

Operating segments are reported in a manner consistent with the internal reporting provided to the chief operating decision-maker. The chief operating decision maker is the Managing Director.

93 | Annual Report 2023 | The road to Diversification | Annual Report 2023 | The road to Diversification |

Page 24

Wigton Windfarm Limited

Notes to the Financial Statements 31 March 2023

(expressed in Jamaican dollars unless otherwise indicated)

3. Financial Risk Management

The Group's activities expose it to a variety of financial risks: market risk (including currency risk, fair value interest rate risk, cash flow interest rate risk and price risk), credit risk and liquidity risk. The Group's overall risk management programme focuses on the unpredictability of financial markets and seeks to minimise potential adverse effects on the Group's financial performance.

The Group's risk management policies are designed to identify and analyse these risks, to set appropriate risk limits and controls, and to monitor the risks and adherence to limits by means of reliable and up-to-date information systems. The Group regularly reviews its risk management policies and systems to reflect changes in markets, products and emerging best practice.

The Board of Directors is ultimately responsible for the establishment and oversight of the Group's risk management framework. The Board provides principles for overall risk management, as well as policies covering specific areas, such as foreign exchange risk, interest rate risk, credit risk, and investment of excess liquidity.

(a) Credit risk

The Group takes on exposure to credit risk, which is the risk that its customer, client or counter party will cause a financial loss for the Group by failing to discharge their contractual obligations. Credit exposures arise principally from trade receivables, financial asset at fair value through other comprehensive income, and cash and bank. The Group structures the levels of credit risk it undertakes by placing limits on the amount of risk accepted in relation to a single counterparty or groups of related counterparties.

Credit review process

The Group's operation is such that it only has one customer. As a result of this there is no formal credit review process employed by the Group.

Maximum exposure to credit risk

The Group and the Company's maximum exposure to credit risk at the year end was as follows:

	The Group and	The Group and the Company		
	2023 \$'000	2022 \$'000		
Trade and other receivables	193,764	264,249		
Financial asset at fair value through other comprehensive income	9,647	16,890		
Cash subject to restrictions	311,078	-		
Cash and cash equivalents	3,822,730	3,829,935		
	4,337,219	4,111,074		

The above table represents a worst-case scenario of credit risk exposure to the Group and to the Company as at 31 March 2023 and 2022.

Wigton Windfarm Limited

Notes to the Financial Statements **31 March 2023**

(expressed in Jamaican dollars unless otherwise indicated)

3. Financial Risk Management (Continued)

(a) Credit risk (continued)

Impairment of financial assets

The Group and the Company's trade receivables from the sale of electricity are subject to IFRS 9's expected credit loss model.

Trade receivables

The Group's average credit period on sale of electrical energy is 45 days. The Group applies the IFRS 9 simplified approach to measuring expected credit losses which uses a lifetime expected loss allowance for all trade receivables. To measure the expected credit losses, the Group first considers whether any individual customer accounts require specific provisions. Loss rates are then assigned to these accounts based on an internal risk rating system considering various qualitative and quantitative factors. All other non-specific trade receivables are then grouped based on shared credit risk characteristics and the days past due. The assumptions used in determining the expected credit loss are discussed within note 2(b).

Aging analysis of receivables that are past due but not impaired

Receivables that are less than three months past due are considered to have a loss allowance of nil (2022 – nil) based on a probability of default of 0.000%. To measure the expected credit losses, trade and other receivables have been grouped based on shared credit risk characteristics.

As at 31 March 2023, the Group and the Company had current trade and other receivables of \$193,764,000 (2022 – \$264,249,000). The trade and other receivables that were past due amounts to nil (2022 – nil).

Notes to the Financial Statements

31 March 2023

(expressed in Jamaican dollars unless otherwise indicated)

3. Financial Risk Management (Continued)

(b) Liquidity risk

Liquidity risk is the risk that the Group is unable to meet its payment obligations associated with its financial liabilities when they fall due. Prudent liquidity risk management implies maintaining sufficient cash and secured funding.

Liquidity risk management process

The Group's liquidity management process includes procedures to monitor future cash flows and liquidity on a regular basis.

The maturities of assets and liabilities are important factors in assessing the liquidity of the Group and its exposure to changes in interest rates and exchange rates.

As at 31 March 2023, the Group has cash balances held subject to restrictions amounting to \$311,078,000 (2022 - \$nil) (Note 12).

Undiscounted cash flows of financial liabilities

The maturity profile of the Group and the Company's financial liabilities at year end based on contractual undiscounted payments was as follows:

	The Group					
	1 to 3 Months \$'000	4 to 12 Months \$'000	1 to 5 Years \$'000	Over 5 Years \$'000	Total \$'000	
At 31 March 2023:						
Accounts payable	42,206	-	-	-	42,206	
Lease liabilities	5,325	15,976	88,993	49,150	159,444	
Long-term liabilities	300,105	881,292	4,665,609	-	5,847,006	
	347,636	897,268	4,754,602	49,150	6,048,656	
At 31 March 2022:						
Accounts payable	230,200	-	-	-	230,200	
Lease liabilities	4,922	14,766	75,752	72,250	167,690	
Long-term liabilities	312,863	918,081	5,840,541	-	7,071,485	
	547,985	932,847	5,916,293	72,250	7,469,375	

Wigton Windfarm Limited

Notes to the Financial Statements

31 March 2023

(expressed in Jamaican dollars unless otherwise indicated)

(3) Financial Risk Management (Continued)

(b) Liquidity risk (continued)

Undiscounted cash flows of financial liabilities (continued)

	The Company					
	1 to 3 Months \$'000	4 to 12 Months \$'000	1 to 5 Years \$'000	Over 5 Years \$'000	Total \$'000	
At 31 March 2023:						
Accounts payable	22,635	-	-	-	22,635	
Lease liabilities	5,325	15,976	88,993	49,150	159,444	
Long-term liabilities	300,105	881,292	4,665,609	-	5,847,006	
	328,065	897,268	4,754,602	49,150	6,029,085	
At 31 March 2022:						
Accounts payable	230,200	-	-	-	230,200	
Lease liabilities	4,922	14,766	75,752	72,250	167,690	
Long-term liabilities	312,863	918,081	5,840,541	_	7,071,485	
	547,985	932,847	5,916,293	72,250	7,469,375	

(c) Market risk

The Group takes on exposure to market risks, which is the risk that the fair value or future cash flows of a financial instrument will fluctuate because of changes in market prices. Market risks mainly arise from changes in foreign currency exchange rates and interest rates. Market risk is monitored by the treasury department which carries out extensive research and monitors the price movement of financial assets on the local and international markets. Market risk exposures are measured using sensitivity analysis.

There has been no change to the Group's exposure to market risks or the manner in which it manages and measures the risk.

(i) Currency risi

Currency risk is the risk that the fair value or future cash flows of a financial instrument will fluctuate because of changes in foreign exchange rates.

The Group is exposed to foreign exchange risk arising from various currency exposures, primarily with respect to the US dollar. Foreign exchange risk arises from future commercial transactions and recognised assets and liabilities. The Group manages its foreign exchange risk by ensuring that the net exposure in foreign assets and liabilities is kept to an acceptable level by monitoring currency positions. The Group further manages this risk by maximising foreign currency earnings and holding foreign currency balances.

97 | Annual Report 2023 | The road to Diversification | Annual Report 2023 | The road to Diversification |

Wigton Windfarm Limited

Notes to the Financial Statements 31 March 2023

(expressed in Jamaican dollars unless otherwise indicated)

3. Financial Risk Management (Continued)

(c) Market risk (continued)

(i) Currency risk (continued)

Concentrations of currency risk

The table below summarises the Group and the Company's balances that are denominated in Jamaican dollar and in different foreign currencies (that are subject to exchange rate risk) at 31 March.

		The Gro	up	
	Jamaican\$	US\$	Euros	Total
	J\$'000	J\$'000	J\$'000	J\$'000
At 31 March 2023:				
Financial Assets				
Financial assets at fair value through other comprehensive income	9,647	_	_	9,647
Accounts receivable	193,764	-	-	193,764
Cash subject to restrictions	-	311,078	-	311,078
Cash and cash equivalents	1,369,039	2,453,691	-	3,822,730
Total financial assets	1,572,450	2,764,769	-	4,337,219
Financial Liabilities				
Accounts payable	39,566	1,820	820	42,206
Lease liabilities	2,008	113,052	-	115,060
Long-term liabilities	4,635,020	-	-	4,635,020
Total financial liabilities	4,676,594	114,872	820	4,792,286
Net financial position	(3,104,144)	2,649,897	(820)	
	Jamaican\$	US\$	Euros	Total
	J\$'000	J\$'000	J\$'000	J\$'000
At 31 March 2022:				
Financial Assets				
Financial assets at fair value through other comprehensive income	16,890	_	_	16,890
Accounts receivable	264,249	_	_	264,249
Cash and cash equivalents	843,069	2,986,866	_	3,829,935
Total financial assets	1,124,208	2,986,866	_	4,111,074
Financial Liabilities	· · · · · · · · · · · · · · · · · · ·	· · ·		. ,
Accounts payable	174,348	55,547	305	230,200
	3,428	114,338	-	117,766
Lease liabilities	3,420			,
Lease liabilities	ŕ	, -	-	5,311,588
• •	5,311,588 5,489,364	169,885	305	5,311,588 5,659,554

Wigton Windfarm Limited

Notes to the Financial Statements 31 March 2023

(expressed in Jamaican dollars unless otherwise indicated)

3. Financial Risk Management (Continued)

- (c) Market risk (continued)
 - (i) Currency risk (continued)

Concentrations of currency risk (continued)

	The Company				
	Jamaican\$	US\$	Euros	Total	
	J\$'000	J\$'000	J\$'000	J\$'000	
At 31 March 2023:					
Financial Assets					
Financial assets at fair value through other comprehensive income	9,647	-	-	9,647	
Accounts receivable	193,764	-	-	193,764	
Cash subject to restrictions	-	311,078	-	311,078	
Cash and cash equivalents	1,369,039	2,453,691	-	3,822,730	
Total financial assets	1,572,450	2,764,769	-	4,337,219	
Financial Liabilities					
Accounts payable	19,995	1,820	820	22,635	
Lease liabilities	2,008	113,052	-	115,060	
Long-term liabilities	4,635,020	-	-	4,635,020	
Total financial liabilities	4,657,023	114,872	820	4,772,715	
Net financial position	(3,084,573)	2,649,897	(820)		
	Jamaican\$	US\$	Euros	Total	
	J\$'000	J\$'000	J\$'000	J\$'000	
At 31 March 2022:					
Financial Assets					
Financial assets at fair value through	40.000			40.000	
other comprehensive income Accounts receivable	16,890	-	-	16,890	
	264,249	-	-	264,249	
Cash and cash equivalents	843,069	2,986,866	<u>-</u>	3,829,935	
Total financial assets	1,124,208	2,986,866	-	4,111,074	
Financial Liabilities					
Accounts payables	174,348	55,547	305	230,200	
Lease liabilities	3,428	114,338	-	117,766	
Long-term liabilities	E 211 E00	_	-	5,311,588	
	5,311,588				
Total financial liabilities Net financial position	5,489,364 (4,365,156)	169,885 2,816,981	305 (305)	5,659,554	

Wigton Windfarm Limited

Notes to the Financial Statements 31 March 2023

(expressed in Jamaican dollars unless otherwise indicated)

3. Financial Risk Management (Continued)

(c) Market risk (continued)

(i) Currency risk (continued)

Foreign currency sensitivity

The following tables indicate the currencies to which the Group had significant exposure on its monetary assets and liabilities and its forecast cash flows. The change in currency rate below represents management's assessment of the possible change in foreign exchange rates. The sensitivity analysis represents outstanding foreign currency denominated monetary items and adjusts their translation at the year end for a 4% devaluation and 1% revaluation (2022 – 8% devaluation and 2% revaluation) change in foreign currency rates. The sensitivity of the profit was as a result of foreign exchange gains/losses on translation of US dollar-denominated financial assets and liabilities.

	The Group and the Company								
	% Change in	Effect on Profit before	% Change in	Effect on Profit before					
	Currency Rate	Taxation	Currency Rate	Taxation					
	2023	2023	2022	2022					
	%	\$'000	%	\$'000					
Currency:									
USD	+4%	105,996	+8%	225,358					
USD	-1%	(26,499)	-2%	(56,340)					

(ii) Price risk

Price risk is the risk that the value of a financial instrument will fluctuate as a result of changes in market prices, whether those changes are caused by factors specific to the individual instrument or its issuer or factors affecting all instruments traded in the market. The Group's exposure to price risk arises from investment in listed equity securities held by the Group and classified as at fair value through other comprehensive income (Note 13). The Group manages its price risk by trading these instruments when appropriate to reduce the impact of any adverse price fluctuations.

The impact on total equity (before tax) of a 6% (2022 - 5%) increase and decrease in equity prices (with all other variables held constant) is an increase and decrease of \$579,000 for the Group and Company (2022 - \$845,000).

Wigton Windfarm Limited

Notes to the Financial Statements

31 March 2023

(expressed in Jamaican dollars unless otherwise indicated)

3. Financial Risk Management (Continued)

(c) Market risk (continued)

(iii) Interest rate risk

Interest rate risk is the risk that the value or future cash flows of a financial instrument will fluctuate because of changes in market interest rates. Floating rate instruments expose the Group to cash flow interest risk, whereas fixed interest rate instruments expose the Group to fair value interest risk.

Page 30

The following table summarises the Group and the Company's exposure to interest rate risk. It includes the Group and the Company's financial instruments and other assets at carrying amounts, categorised by the earlier of contractual repricing or maturity dates.

_	The Group					
-	1 to 3 Months \$'000	4 to 12 Months \$'000	1 to 5 Years \$'000	Over 5 Years \$'000	Non-Interest Bearing \$'000	Total \$'000
At 31 March 2023:	•	•	•	•		
Financial Assets						
Financial assets at fair value through other comprehensive income	-	_	-	-	9,647	9,647
Accounts receivable	-	-	-	-	193,764	193,764
Cash subject to restrictions	-	311,078	-	-	-	311,078
Cash and cash equivalents	3,822,695	-	-	-	35	3,822,730
Total assets	3,822,695	311,078	-	-	203,446	4,337,219
Financial Liabilities						
Accounts payable	-	-	-	-	42,206	42,206
Lease liabilities	3,167	9,866	62,689	39,338	-	115,060
Long term liabilities	217,000	651,000	3,767,020	-	-	4,635,020
Total liabilities	220,167	660,866	3,829,709	39,338	42,206	4,792,286
Total interest repricing gap	3,602,528	(349,788)	(3,829,709)	(39,338)	161,240	(455,067)
Cumulative repricing gap	3,602,528	3,252,740	(576,969)	(616,307)	(455,067)	

101 | Annual Report 2023 The road to Diversification Annual Report 2023 The road to Diversification 102

Notes to the Financial Statements

31 March 2023

(expressed in Jamaican dollars unless otherwise indicated)

- 3. Financial Risk Management (Continued)
- (c) Market risk (continued)

(iii) Interest rate risk (continued)

	The Company					
•	1 to 3	4 to 12	1 to 5	Over 5	Non-Interest	
	Months	Months	Years	Years	Bearing	Total
	\$'000	\$'000	\$'000	\$'000	\$'000	\$'000
At 31 March 2023:						
Financial Assets						
Financial assets at fair value through						
other comprehensive income	-	-	-	-	9,647	9,647
Accounts receivable	-	-	-	-	193,764	193,764
Cash subject to restrictions	-	311,078	-	-	-	311,078
Cash and cash equivalents	3,822,695	-	-	-	35	3,822,730
Total assets	3,822,695	311,078	-	-	203,446	4,337,219
Financial Liabilities						
Accounts payable	-	-	-	-	22,635	22,635
Lease liabilities	3,167	9,866	62,689	39,338	-	115,060
Long term liabilities	217,000	651,000	3,767,020	-	=	4,635,020
Total liabilities	220,167	660,866	3,829,709	39,338	22,635	4,772,715
Total interest repricing gap	3,602,528	(349,788)	(3,829,709)	(39,338)	180,811	(435,496)
Cumulative repricing gap	3,602,528	3,252,740	(576,969)	(616,307)	(435,496)	

Wigton Windform Limited

Wigton Windfarm Limited

Page 31

Notes to the Financial Statements 31 March 2023

(expressed in Jamaican dollars unless otherwise indicated)

- 3. Financial Risk Management (Continued)
 - (c) Market risk (continued)
 - (iii) Interest rate risk (continued)

_	The Group and the Company						
-	1 to 3 Months	4 to 12 Months	1 to 5 Years	Over 5 Years	Non-Interest Bearing	Total	
<u>-</u>	\$'000	\$'000	\$'000	\$'000	\$'000	\$'000	
At 31 March 2022:							
Financial Assets							
Financial assets at fair value through other comprehensive income	-	-	-	-	16,890	16,890	
Accounts receivable	-	-	-	-	264,249	264,249	
Cash and cash equivalents	3,829,900	-	-	-	35	3,829,935	
Total assets	3,829,900	-	=	=	281,174	4,111,074	
Financial Liabilities							
Accounts payable	-	-	-	-	230,200	230,200	
Lease liabilities	2,710	8,443	50,750	55,863	-	117,766	
Long term liabilities	228,280	658,128	4,425,180	-	-	5,311,588	
Total liabilities	230,990	666,571	4,475,930	55,863	230,200	5,659,554	
Total interest repricing gap	3,598,910	(666,571)	(4,475,930)	(55,863)	50,974	(1,548,480)	
Cumulative repricing gap	3,598,910	2,932,339	(1,543,591)	(1,599,454)	(1,548,480)		

Page 32

Page 34

Wigton Windfarm Limited

Notes to the Financial Statements **31 March 2023**

(expressed in Jamaican dollars unless otherwise indicated)

3. Financial Risk Management (Continued)

(c) Market risk (continued)

(iii) Interest rate risk (continued)

The following table indicates the sensitivity to a reasonable possible change in interest rates, with all other variables held constant, on the income statement and stockholders' equity.

The sensitivity of the profit or loss is the effect of the assumed changes in interest rate on net income based on the floating rate of non-trading financial assets and financial liabilities. The sensitivity of other comprehensive income is calculated by revaluing fixed rate financial assets at fair value through other comprehensive income for the effects of the assumed changes in interest rates. The Group and the Company does not have financial assets at fair value through other comprehensive income that are subject to interest rate risk.

	The Group and the Company				
	2	023	20	2022	
	Effect on Profit before Taxation	Other Comprehensive Income before Tax	Effect on Profit before Taxation	Other Comprehensive Income before Tax	
	\$'000	\$'000	\$'000	\$'000	
Change in basis points (J\$):					
Decrease: 50 (2022: -50)	(30,020)	-	(30,173)	-	
Increase: 100 (2022: +300)	60,041	-	181,036	-	
Change in basis points (US\$):					
Decrease: 50 (2022: -50)	(12,268)	-	(14,934)	-	
Increase: 100 (2022: +150)	24,537	-	44,803	-	

Wigton Windfarm Limited

Notes to the Financial Statements

31 March 2023

(expressed in Jamaican dollars unless otherwise indicated)

3. Financial Risk Management (Continued)

(d) Fair value estimation

Fair value is the amount for which an asset could be exchanged, or a liability settled, between knowledgeable, willing parties in an arm's length transaction.

The financial instruments that, subsequent to initial recognition, are measured at fair value are grouped into levels 1 to 3 based on the degree to which the fair value is observable, as follows:

- Level 1 fair value measurements are those derived from quoted prices (unadjusted) in active markets for identical instruments;
- Level 2 fair value measurements are those derived from inputs other than quoted prices included within level 1 that are observable for the instrument, either directly (i.e., as prices) or indirectly (i.e., derived from prices); and
- Level 3 fair value measurements are those derived from valuation techniques that include inputs for the instrument that are not based on observable market data (unobservable inputs).

The fair value of the Group's financial instruments that, subsequent to initial recognition, are not measured at fair value is determined by using valuation techniques. The Group uses a variety of methods and makes assumptions that are based on market conditions existing at each statement of financial position date. The fair values of these financial instruments are determined as follows:

- (i) The investment in financial assets at fair value through other comprehensive income is based on listed prices (Level 1).
- (ii) The amounts included in the financial statements for cash and cash equivalents, accounts receivable and payable reflect their approximate fair values due to the short-term nature of these instruments.
- (iii) The fair values of long-term liabilities as disclosed in note 24 approximate their fair values as they are carried at amortised cost and the interest rates are reflective of the current market rates for similar transactions.

(e) Capital management

The Group has no specific capital management strategy and is exposed to externally imposed capital requirements through debt covenants as outlined in the loan agreement with JCSD Trustee Services Limited on behalf of the bondholders. The financial covenants include: current ratio, interest coverage ratio, the debt ratio and level of dividends and capital withdrawals.

The Group was in compliance with the financial covenants as at and for the years ended 31 March 2023 and 2022.

Notes to the Financial Statements 31 March 2023

(expressed in Jamaican dollars unless otherwise indicated)

4. Critical Accounting Estimates and Assumptions in Applying Accounting Policies

The Group makes judgements and estimates concerning the future. Judgements and estimates are continually evaluated and are based on historical experience and other factors, including expectation of future events that are believed to be reasonable under the circumstances. The resulting accounting estimates will, by definition, seldom equal the related actual results.

Key sources of estimation uncertainty

(a) Income taxes

Estimates are required in determining the provision for income taxes. There are some transactions and calculations for which the ultimate tax determination is uncertain during the ordinary course of business. The Group recognises liabilities for possible tax issues based on estimates of whether additional taxes will be due. Where the final tax outcome of these matters is different from the amounts that were initially recorded, such differences will impact the income tax and deferred tax provisions in the period in which such determination is made.

In 2023, it was established that the Company is subject to the 33 1/3% tax rate that is applicable to regulated entities. Accordingly, the financial statements as at 1 April 2021 and for the year ended 31 March 2022 were restated as discussed in Note 28. In addition, it was established that the Company is a tax-exempt entity from 2014 up to the period prior to its public listing in May 2019 (as a subsidiary of Petroleum Corporation of Jamaica, a government entity). As a result of this the deferred taxes previously recognised were reversed while tax losses accumulated up to 2013 were assessed to be still available for set off up to 2023. Beginning taxable year 2024, the Company is subject to the 25% tax rate (see Note 29).

In addition, management submitted its claim to recover income taxes previously paid during the taxable years where the Company was a government subsidiary (i.e., taxable years prior to May 2019). The tax regulator has approved this refund in 2023 and as such, a tax recoverable amount of \$282,966,000 was recognised and is presented as part of tax recoverable balances as at 31 March 2023.

The tax balances as at and for the year ended 31 March 2023 and 2022 are shown below:

	The Group and	The Group and the Company	
	2023 \$'000	2022 \$'000	
Statement of financial position -			
Taxation recoverable	281,330	64,398	
Deferred tax liabilities	1,458,241	962,359	
Statement of comprehensive income -			
Income tax expense	327,948	104,557	
		•	

(b) Existence of significant influence

Through the shareholder agreement, the Company is guaranteed two seats on the board of Flash Holdings Limited and participates in all significant financial and operating decisions. The Company has therefore determined that it has significant influence over Flash Holdings Limited.

Wigton Windfarm Limited

Notes to the Financial Statements

31 March 2023

(expressed in Jamaican dollars unless otherwise indicated)

4. Critical Accounting Estimates and Assumptions in Applying Accounting Policies (Continued)

(c) Value-in-use calculations for investment in associate

The Group assesses whether there is an objective evidence of impairment on its investment in associate. An impairment loss is recognised for the amount by which the asset's carrying amount exceeds its recoverable amount.

As at 31 March 2023, the recoverable amount of the investment amounting to \$165,187,000 (2022 - \$187,524,000) was determined based on value-in-use calculations which require the use of the following assumptions:

- Terminal value growth rates of 3.0% (2022 2.5%)
- Discount rate of 18% (2022 17%)

The terminal value growth rate and discount rate used are consistent with forecasts included in industry reports specific to the industry in which the associate operates.

The carrying value of the investment at year-end is shown below:

	The Gr	The Group		oup The Company		pany
	2023	2022	2023	2022		
	\$'000	\$'000	\$'000	\$'000		
Investment in associate	128,104	137,492	137,532	137,532		

Management believes that no reasonably possible or foreseeable change in any of the assumptions included above would cause the carrying value of the investment to materially exceed its carrying amount.

(d) Depreciable assets

Estimates of the useful life and the residual value of property, plant and equipment are required in order to apply an adequate rate of transferring the economic benefits embodied in these assets in the relevant periods. The Group applies a variety of methods in an effort to arrive at these estimates. The Group reassesses the useful lives and residual values annually and makes changes based on factors such as technological change, expected level of usage and physical condition of the assets concerned.

As at 31 March 2023, the net book values of property, plant and equipment amounts to \$6,059,000,000 (2022 - \$6,442,605,000). Depreciation expense for the year ended 31 March 2023 amounts to \$730,756,000 (2022 - \$692,815,000).

(e) Determining the lease term

In determining the lease term, management considers all facts and circumstances that create an economic incentive to exercise an extension option, or not exercise a termination option. Extension options (or periods after termination options) are only included in the lease term if the lease is reasonably certain to be extended (or not terminated).

For leases of land, the following factors are normally the most relevant:

- If there are significant penalties to terminate (or not to extend), the Group is typically reasonably certain to extend (or not to terminate).
- Otherwise, the Group considers other factors including historical lease durations and the costs and business disruption required to replace the leased asset.

Page 38

Wigton Windfarm Limited

Notes to the Financial Statements **31 March 2023**

(expressed in Jamaican dollars unless otherwise indicated)

4. Critical Accounting Estimates and Assumptions in Applying Accounting Policies (Continued)

(e) Determining the lease term (continued)

As at 31 March 2023, the Group has lease liabilities amounting to \$115,060,000 (2022 - \$117,766,000) and right-of-use assets amounting to \$100,660,000 (2022 - \$105,698,000).

5. Segment Financial Reporting

Management has determined the operating segments based on the reports reviewed by the Board of Directors that are used to make strategic decisions. The Group is organised and managed in three main reportable segments based on the respective windfarms.

The designated segments are as follows:

- Phase I,
- Phase II, and
- Phase III.

The Group measures the performance of its operating segments through a measure of segment profit or loss which is profit before taxation.

A measure of segment assets is only required to be disclosed if the measure is regularly provided to the chief operating decision-maker (CODM). Segment assets include items of Property, Plant and Equipment.

No other information is reported to or used by the CODM in order to assess performance and allocate resources.

Segment liabilities that are reviewed by the CODM include interest-bearing liabilities.

Revenues are earned from the Group's single customer (JPS). There is a contractual agreement that there is a 45-day payment period for final settlement of invoices.

Wigton Windfarm Limited

Notes to the Financial Statements

31 March 2023

(expressed in Jamaican dollars unless otherwise indicated)

5. Segment Financial Reporting (Continued)

		202	23	
	Phase I	Phase II	Phase III	Total
	\$'000	\$'000	\$'000	\$'000
Gross external revenues	787,484	482,048	948,903	2,218,435
Other income	20,174	-	4,204	24,378
Allocated other income	99,700	86,695	115,594	301,989
Total revenue	907,358	568,743	1,068,701	2,544,802
Segment Results	523,288	76,288	465,769	1,065,345
Interest expense				(424,371)
Share in net profit of associate				(9,388)
Share in net profit of joint venture				5,007
Profit before tax			_	636,593
Taxation			_	(327,948)
Net profit			_	308,645
			-	
Segment Assets	234,335	2,136,039	3,601,447	5,971,821
Unallocated Assets			_	5,003,406
Total assets			<u>-</u>	10,975,227
Segment liabilities	1,550,805	1,358,834	1,838,433	4,748,072
Unallocated liabilities			_	1,797,946
Total liabilities			=	6,546,018
Other segment items-				
Capital expenditure	114,617	99,667	132,890	347,174
Depreciation	141,464	263,946	325,347	730,757

Wigton Windfarm Limited

Notes to the Financial Statements **31 March 2023**

(expressed in Jamaican dollars unless otherwise indicated)

5. Segment Financial Reporting (Continued)

		Restated 2022			
	Phase I	Phase II	Phase III	Total	
	\$'000	\$'000	\$'000	\$'000	
Gross external revenues	752,798	459,242	837,192	2,049,232	
Other income	20,174	-	7,554	27,728	
Allocated other income	75,236	65,422	87,229	227,887	
Total revenue	848,208	524,664	931,975	2,304,847	
Segment Results	487,184	58,821	331,486	877,491	
Interest expense				(335,494)	
Share in net loss of associate				(40)	
Profit before tax			-	541,957	
Taxation				(104,557)	
Net profit			=	437,400	
Segment Assets	430,561	2,338,876	3,882,277	6,651,714	
Unallocated Assets				4,289,675	
Total assets			- -	10,941,389	
Segment liabilities	1,775,935	1,553,814	2,096,507	5,426,256	
Unallocated liabilities				1,335,066	
Total liabilities			=	6,761,322	
Other segment items-					
Capital expenditure	73,321	63,757	85,009	222,087	
Depreciation	128,826	253,310	310,679	692,815	
1		,-	,	,	

Segment assets are measured in the same way as in the financial statements. These assets are allocated based on the operations of the segment and the physical location of the asset.

Segment liabilities are measured in the same way as in the financial statements. These liabilities are allocated based on the operations of the segment.

The primary customer of the Group is JPS which operates in Jamaica.

Wigton Windfarm Limited

Notes to the Financial Statements **31 March 2023**

(expressed in Jamaican dollars unless otherwise indicated)

5. Segment Financial Reporting (Continued)

	2023 \$'000	Restated 2022 \$'000
Reconciliation of unallocated amounts:		
Unallocated assets -		
Property plant and equipment	367,155	148,584
Right-of-use assets	1,431	2,715
Pension plan assets	7,343	10,014
Investment in associate	128,104	137,492
Financial asset at fair value through other comprehensive income	9,647	16,890
Inventories	32,591	22,563
Accounts receivable	41,998	57,084
Taxation recoverable	281,330	64,398
Cash subject to restrictions	311,078	-
Cash and cash equivalents	3,822,729	3,829,935
Total unallocated assets	5,003,406	4,289,675
Jnallocated liabilities -		
Accounts payable	306,465	306,121
Post-employment benefit obligation	8,837	20,919
Lease liabilities	2,008	3,098
Capital grant	22,395	42,569
Deferred tax liabilities	1,458,241	962,359
Total unallocated liabilities	1,797,946	1,335,066

6. Other Income

	The Group		The Comp	oany
	2023 \$'000	2022 \$'000	2023 \$'000	2022 \$'000
Grant amortisation (Note 23)	20,174	20,174	20,174	20,174
Interest income	206,844	131,100	206,844	131,100
Income from sale of carbon credits	142,153	-	142,153	-
Miscellaneous	4,206	8,469	9,213	8,469
Foreign exchange (loss)/gain	(47,010)	95,872	(47,010)	95,872
	326,367	255,615	331,374	255,615

In 2023, the Company entered into contracts with third party entities for the sale of the Company's carbon credits arising from its windfarm operations.

Notes to the Financial Statements **31 March 2023**

(expressed in Jamaican dollars unless otherwise indicated)

7. Expenses by Nature

	The G	roup	The Con	npany
	2023 \$'000	2022 \$'000	2023 \$'000	2022 \$'000
Auditors' remuneration	2,772	2,645	2,772	2,645
Depreciation (Note 11)	730,757	692,815	730,757	692,815
Directors' emoluments – Fees (Note 19)	12,153	12,600	12,153	12,600
Insurance	216,078	200,995	216,078	200,995
Other expense	139,513	109,740	132,014	109,740
Professional fees	23,176	14,082	23,176	14,082
Rental and utility charges	10,770	10,214	10,770	10,214
Repairs and maintenance	73,099	103,651	73,099	103,651
Staff costs (Note 8)	188,252	212,421	188,252	212,421
Security costs	11,813	11,691	11,813	11,691
Amortisation of right-of-use assets (Note 25)	14,513	13,151	14,513	13,151
Electricity	56,561	43,351	56,561	43,351
	1,479,457	1,427,356	1,471,958	1,427,356

The amounts shown above as presented in profit or loss as follows:

	The Gr	The Group		npany
	2023 \$'000	2022 \$'000	2023 \$'000	2022 \$'000
Cost of sales	860,330	819,572	860,330	819,572
General administrative expenses	619,127	607,784	611,628	607,784
	1,479,457	1,427,356	1,471,958	1,427,356

8. Staff Costs

	The Group and the Company	
	2023 \$'000	2022 \$'000
Salaries and wages	160,789	178,975
Payroll taxes – Employer's Contribution	16,845	14,404
Pension and other post-employment benefits (Note 15)	10,618	14,782
Other		4,260
	188,252	212,421

The average number of employees in 2023 was 29 (2022 - 27).

Wigton Windfarm Limited

Notes to the Financial Statements

31 March 2023

(expressed in Jamaican dollars unless otherwise indicated)

9. Finance Expense, net

	The Group and the Company	
	2023 \$'000	2022 \$'000
Amortisation of upfront fees on loan (Note 24)	47,673	15,734
Interest charge on lease liability (Note 25)	9,169	5,771
Interest expense on loans (Note 24)	367,504	442,165
Gain on restatement of long-term liabilities (Note 24)	-	(128,176)
Others	25	-
	424,371	335,494

10. Taxation

Taxation is based on the profit for the year adjusted for taxation purposes and comprises income tax at 33 1/3%. Refer to Note 29 for a description of the subsequent event detailing incoming changes to the applicable tax rate that would be used from financial year ending 31 March 2024 onwards.

	The Group and	The Group and the Company		
	2023 \$'000	Restated 2022 \$'000		
Current tax	115,282	4,942		
Over-accrual of prior years' taxes	(282,966)	-		
Deferred taxation (Note 16)	495,632	99,615		
Income tax (credit)/expense	327,948	104,557		

Tax recoverable amount

In 2020, management submitted its claim to recover income taxes previously paid during the taxable years while the Company was a government subsidiary of the Petroleum Corporation of Jamaica (and therefore not subject to tax, covering taxable years prior to May 2019). This tax recoverable amount was not previously recognised in the financial statements in line with the requirements of IAS 37, *Provisions, Contingent Liabilities and Contingent Assets*, as the recognition is contingent on the confirmation from Tax Administration Jamaica.

In 2023, after establishing that the Company is a tax-exempt entity prior to its public listing in May 2019, the Tax Administration Jamaica formally acknowledged that the Company is eligible for the refund of income taxes previously paid and as such, a tax recoverable amount of \$282,966,000 was recognised and is presented as part of tax recoverable balances as at 31 March 2023.

Notes to the Financial Statements 31 March 2023

(expressed in Jamaican dollars unless otherwise indicated)

10. Taxation (Continued)

The tax on the Group and Company's profit before tax differs from the theoretical amount that would arise using the basic statutory tax rate of 33 1/3% as follows:

	The Group		The Company	
	2023 \$'000	Restated 2022 \$'000	2023 \$'000	Restated 2022 \$'000
Profit before tax	636,593	541,957	653,480	541,997
Tax calculated at statutory tax rate	212,198	180,652	217,827	180,666
Adjusted for the effects of:				
Income not subject to tax	(6,725)	(6,724)	(6,725)	(6,724)
Expenses not deductible for tax purposes	21,388	11,595	21,388	11,595
Over-accrual of prior years' taxes	(282,966)	-	(282,966)	-
Other charges and allowances, net	384,053	(80,966)	378,424	(80,980)
Tax charge	327,948	104,557	327,948	104,557

As at 31 March 2023, subject to agreement with the Taxpayer Audit and Assessment Department, the Group has tax losses of \$nil (2022 - \$53,374,000) to carry forward indefinitely against future taxable income.

Wigton Windfarm Limited

Notes to the Financial Statements

31 March 2023

(expressed in Jamaican dollars unless otherwise indicated)

11. Property, Plant and Equipment

_	The Group and the Company							
	Land \$'000	Plant \$'000	Computer \$'000	Service Equipment \$'000	Furniture, Fixtures & Equipment \$'000	Training Lab \$'000	Motor Vehicles \$'000	Total \$'000
At Cost or Valuation -								
At 31 March 2021	-	11,231,324	101,179	773,112	100,167	100,032	57,972	12,363,786
Additions	-	-	9,037	203,591	9,459	-	-	222,087
Disposal	-	-	(93)	-	-	-	(3,106)	(3,199)
At 31 March 2022	-	11,231,324	110,123	976,703	109,626	100,032	54,866	12,582,674
Additions	243,678	-	3,198	99,385	913	-	-	347,174
Disposal	-	-	(1,668)	-	(27)	-	-	(1,695)
At 31 March 2023	243,678	11,231,324	111,653	1,076,088	110,512	100,032	54,866	12,928,153
Accumulated Depreciation -								
At 31 March 2021	-	4,865,455	79,211	386,666	57,812	22,979	38,266	5,450,389
Charge (Note 7)	-	561,566	8,016	100,974	12,242	5,106	4,911	692,815
Disposal	-	-	(29)	-	-	-	(3,106)	(3,135)
At 31 March 2022	-	5,427,021	87,198	487,640	70,054	28,085	40,071	6,140,069
Charge (Note 7)	-	561,566	7,909	139,991	11,824	5,007	4,460	730,757
Disposal	-	-	(1,654)	-	(19)	-		(1,673)
At 31 March 2023	-	5,988,587	93,453	627,631	81,859	33,092	44,531	6,869,153
Net Book Value -								
31 March 2023	243,678	5,242,737	18,200	448,457	28,653	66,940	10,335	6,059,000
31 March 2022	=	5,804,303	22,925	489,063	39,572	71,947	14,795	6,442,605

The road to Diversification 115 | Annual Report 2023 The road to Diversification Annual Report 2023 116

Wigton Windfarm Limited

Notes to the Financial Statements

31 March 2023

(expressed in Jamaican dollars unless otherwise indicated)

12. Investment in Associate and Joint Arrangements

Investment in associate

In March 2022, the Company acquired 21% of the shares of Flash Holdings Limited. Flash Holdings Limited, incorporated on 19 August 2021, is a holding company registered in St. Lucia.

The shareholders' agreement also grants the Company an equivalent share in Flash's wholly owned subsidiary, Flash Motors Company Limited. Flash Motors Company Limited, incorporated on 17 September 2021, is an operating entity registered in Jamaica and is involved in selling and distributing electric vehicles in Jamaica, Trinidad & Tobago, and Guyana.

The Company's notional goodwill included in the acquisition price at the investment date amounts to \$137,528,851.

Movements in the investment in associate balance during the year are shown below:

	The Group		The Company	
	2023 \$'000	2022 \$'000	2023 \$'000	2022 \$'000
At 1 April	137,492	-	137,532	-
Investments made during the year	-	137,532	-	137,532
Share in net loss	(9,388)	(40)	<u>-</u>	
At 31 March	128,104	137,492	137,532	137,532

The associate's year-end is 31 March.

The summarized unaudited consolidated information for the associate and its subsidiary is presented below. The information disclosed reflects the amounts presented in the financial statements of Flash Holdings Limited and not the Group's share of those amounts.

	2023 \$'000	2022 \$'000
Statement of financial position		
Total assets	98,408	137,547
Total liabilities	(1,484)	(175)
Net assets	96,924	137,372
Statement of comprehensive income		
Revenues	222,652	-
Expenses	263,217	(190)
Loss for the period being Total comprehensive income	(40,565)	(190)

As at 31 March 2023 and 2022, management has not recognised any impairment loss on the investment in associate.

Wigton Windfarm Limited

Notes to the Financial Statements

31 March 2023

(expressed in Jamaican dollars unless otherwise indicated)

12. Investment in Associate and Joint Arrangements (Continued)

Investment in associate (continued)

As at 31 March 2023, the recoverable amount of the investment amounts to \$165,187,000 (2022 - \$187,524,000) based on value-in-use calculation. The value-in-use calculation considered the terminal value growth rate of 3.0% (2022 - 2.5%) and a discount rate of 18% (2022 - 17%).

Page 46

The sensitivity of the recoverable amount to changes in the key assumptions used in the value-in-use calculation is shown below:

	Impact on recove	Impact on recoverable amount		
	2023 \$'000	2022 \$'000		
Terminal value growth rate				
+ 1%	6,202	7,489		
- 1%	(5,446)	(6,725)		
Discount rate				
+ 1%	(19,665)	(28,274)		
- 1%	22,842	33,317		

Investment in joint operations

On 5 April 2022, the Company and Innovative Energy Company DBA IEC SPEI Limited (formerly IEC SPEI Limited) ("IEC") entered into a joint agreement (as joint operators) for the design, installation, operation, and maintenance of green energy solutions for the benefit of third parties who intend to generate green energy for their own consumption or to sell power to JPS.

The joint arrangement was registered as Wigton-IEC Joint Venture under and in accordance with the Registration of Business Names Act on 24 May 2022.

Wigton's contribution to capital is \$600,000, for a 60% stake in the joint arrangement. The Company holds three (3) of the five (5) seats in the joint operations' board.

On 13 March 2023, the Wigton-IEC Joint Venture entered into a contract with the Ministry of Agriculture and Fisheries (MOAF) for the design, supply, and installation of distributive solar photovoltaic systems (including storage) at certain Essex Valley Agriculture Development Project locations which the Company and IEC will execute as a project of the Wigton-IEC Joint Venture.

The agreement between the joint operators provides that on a project-by-project basis, the parties can agree to change the contribution percentage. For the MOAF project, the joint operators agreed that the Company's capital contribution would be increased to \$990,000 (for a 99% share on the MOAF project).

The Company's interest in assets and liabilities of the joint operations are included in the consolidated financial statements under their respective asset categories.

Page 48

Wigton Windfarm Limited

Notes to the Financial Statements **31 March 2023**

(expressed in Jamaican dollars unless otherwise indicated)

12. Investment in Associate and Joint Arrangements (Continued)

Investment in joint operations (continued)

As at 31 March 2023, total cash subject to restrictions held by the Group and Company in relation to the MOAF project consists of the following:

	Amount \$'000
(a) Performance security	109,900
(b) Amount received from MOAF, pending satisfaction of performance obligations (Note 21)	201,178
	311,078

- (a) The Company, as a party to the contract, is required to post an amount totaling \$109,900,000 as performance security. This amount will be released upon completion of the contract.
- (b) As at 31 March 2023, the Wigton-IEC Joint Venture, through the Company, has received an amount totaling \$201,178,000 in line with the stipulations of the contract. This is presented as part of restricted cash with a corresponding contract liability recognised (Note 21) until such time that the Company and IEC, through the Wigton-IEC Joint Venture, has satisfied its performance obligations in relation to the contract phase. Consequently, at such time, Wigton-IEC Joint Venture will recognise the amount as revenue. As at 31 March 2023, no revenues have been recognised in line with the contract liabilities.

Investment in joint venture

On 5 April 2022, the Company and IEC entered into a single-project joint venture agreement where the Company's role is primarily the provision of project management and project oversight services in relation to the design, supply, install, test, and commission of a two-megawatt photovoltaic system at the Norman Manley International Airport (NMIA) in Kingston, Jamaica.

Movement in the investment balance during the year are shown below:

	The Group		The Company	
	2023 \$'000	2022 \$'000	2023 \$'000	2022 \$'000
At 1 April	-	-	-	-
Investments made during the year	30,664	-	30,664	-
Return of capital and share of profit	(35,671)	-	(30,664)	-
Share in net profit	5,007	-	<u>-</u>	
At 31 March	-	-	-	-

As at 31 December 2022, the NMIA project was deemed complete, and the Company received back its capital investment from the joint venture along with the Company's share in the net profit arising from the project amounting to \$5,007,000.

Wigton Windfarm Limited

Notes to the Financial Statements

31 March 2023

(expressed in Jamaican dollars unless otherwise indicated)

13. Financial Asset at Fair Value Through Other Comprehensive Income

In August 2022, the Group invested in the listed shares of Sygnus Real Estate Finance Limited.

Movements in the investment balance during the year are shown below:

	The Group and the Company		
	2023 \$'000	2022 \$'000	
At 1 April	16,890	-	
Investments made during the year	-	19,999	
Changes in fair value recognised in other comprehensive income	(7,243)	(3,109)	
At 31 March	9,647	16,890	

14. Earnings per Stock Unit

Basic earnings per stock unit is calculated by dividing the net profit attributable to ordinary shareholders by the weighted average number of ordinary shares in issue during the period.

	The Group		
Net profit attributable to shareholders	2023 \$'000 308,645	Restated 2022 \$'000 437,400	
Weighted average number of ordinary shares in issue ('000)	11,000,000	11,000,000	
Basic earnings per stock unit	\$0.03	\$0.04	
Zacio camingo por cascionami	Ψ0:00	Ψ0.0-1	

Notes to the Financial Statements **31 March 2023**

(expressed in Jamaican dollars unless otherwise indicated)

15. Pension and Other Post-Employment Benefits

	The Group and the Compar		
	2023 \$'000	2022 \$'000	
Amounts recognised in the statement of financial position -			
Pension plan assets	(7,343)	(10,014)	
Post-employment benefit obligation	8,837	20,919	
Amounts recognised in profit or loss -	<u></u>		
Pension plan asset	6,554	7,875	
Post-employment benefit obligation	4,064	6,907	
Total, included in staff costs (Note 8)	10,618	14,782	
Amounts recognised in other comprehensive income -	<u></u>		
Pension plan asset	7,961	(6,622)	
Post-employment benefit obligation	(15,956)	(18,956)	
	(7,995)	(25,578)	

Pension benefits

The Wigton Windfarm Limited pension scheme is open to all permanent employees and is administered by trustees. The pension scheme is funded by contributions from employees at a fixed rate, with the employer contributing such funds as are necessary to meet the balance of the liabilities of the plan. The plan is valued annually by an independent actuary. Pension benefits are based on salary at the date of retirement.

The amounts recognised in the statement of financial position are determined as follows:

	The Group and	The Group and the Company		
	2023 \$'000	2022 \$'000		
Fair value of plan assets	(48,942)	(107,579)		
Present value of funded obligations	41,599	97,565		
Asset recognised in the statement of financial position	(7,343)	(10,014)		

Wigton Windfarm Limited

Notes to the Financial Statements

31 March 2023

(expressed in Jamaican dollars unless otherwise indicated)

15. Pension and Other Post-Employment Benefits (Continued)

Pension benefits (Continued)

The movement in the account during the year in shown in the table below:

	Present Value of the Defined Benefit Obligation \$'000	Fair Value of Plan Assets \$'000	Net Amount \$'000
At 1 April 2021	110,237	(109,419)	818
Amounts recognised in profit or loss -			
Current service cost	8,510	-	8,510
Interest cost/(income)	8,462	(9,097)	(635)
	16,972	(9,097)	7,875
Amounts recognised in other comprehensive income -			
Losses from change in financial assumptions	4,438	-	4,438
Experience (losses)/gains	(17,099)	6,039	(11,060)
	(12,661)	6,039	(6,622)
Contributions	4,837	(16,922)	(12,085)
Benefits paid	(21,820)	21,820	-
At 31 March 2022	97,565	(107,579)	(10,014)
Amounts recognised in profit or loss -			
Current service cost	8,012	-	8,012
Interest cost/(income)	7,778	(9,236)	(1,458)
	15,790	(9,236)	6,554
Amounts recognised in other comprehensive income -			
Losses from change in financial assumptions	(75,100)	-	(75,100)
Effect of asset ceiling	-	67,353	67,353
Experience (losses)/gains	(864)	16,572	15,708
	(75,964)	83,925	7,961
Contributions	4,890	(16,734)	(11,844)
Benefits paid	(682)	682	
At 31 March 2023	41,599	(48,942)	(7,343)
			

The Group has a surplus pension asset that is not recognised as a prepayment, on the basis that future economic benefits are not available to the Group in the form of a reduction in future contributions or a cash refund.

Expected future employer contributions to the pension scheme for the year ending 31 March 2023 amount to \$17,147,000 (2022 - \$17,561,000).

Page 52

Wigton Windfarm Limited

Notes to the Financial Statements 31 March 2023

(expressed in Jamaican dollars unless otherwise indicated)

15. Pension and Other Post-Employment Benefits (Continued)

Pension benefits (Continued)

The distribution of plan assets was as follows:

	ine Group and the Company			
	2023		2022	2
	\$'000	%	\$'000	%
Equity Fund	30,378	26	31,949	31
Fixed Income Fund	14,829	13	25,890	24
Foreign Currency Fund	20,169	17	20,964	19
Mortgage & Real Estate Fund	7,515	6	-	_
Money Market Fund	6,160	5	-	_
CPI Index Fund	37,491	33	26,238	24
Other	(247)	_	2,538	2
	116,295	100	107,579	100
Impact of asset ceiling	(67,353)		<u> </u>	-
	48,942	100	107,579	100

Other post-employment benefits

The Group operates a medical post-employment benefit scheme. Funds are not built up to cover the obligations under this retirement benefit scheme. The method of accounting and the frequency of valuations are similar to those used for defined benefit pension schemes.

The amount recognised in the statement of financial position arising from other post-employment benefit obligation amounts to \$8,837,000 (2022 - \$20,919,000).

The movement in the defined benefit obligation over the year is as follows:

	The Group and th	The Group and the Company		
	2023 \$'000	2022 \$'000		
At 1 April	20,919	33,158		
Amounts recognised in profit or loss -				
Current service cost	2,398	4,096		
Interest cost	1,666	2,811		
	4,064	6,907		
Amounts recognised in other comprehensive income -				
Losses from change in financial assumptions	(15,405)	5,041		
Experience losses	(551)	(23,997)		
	(15,956)	(18,956)		
Benefits paid	(190)	(190)		
At 31 March	8,837	20,919		

Wigton Windfarm Limited

Notes to the Financial Statements

31 March 2023

(expressed in Jamaican dollars unless otherwise indicated)

15. Pension and Other Post-Employment Benefits (Continued)

Principal actuarial assumptions

The principal actuarial assumptions used were as follows:

	The Group and th	The Group and the Company		
	2023	2022		
Discount rate	13.0%	8.0%		
Future salary increases	6.0%	5.5%		
Future pension increases	0.0%	0.0%		
Inflation rate	5.5%	5.0%		
Medical cost rate	6.5%	6.0%		

The sensitivity of the defined benefit obligation to changes in the principal assumptions is shown below:

	The Group and the Company					
	Pension b	enefits	Other post-employment benefits			
	2023 \$'000	2022 \$'000	2023 \$'000	2022 \$'000		
Discount rate						
+1%	(5,977)	(21,721)	(1,375)	(4,529)		
-1%	8,161	29,457	1,768	6,287		
Future salary increase						
+1%	5,221	17,481	-	-		
-1%	(4,279)	(14,692)	-	-		
Future pension increase						
+1%	2,636	10,107	-	-		
-1%	-	-	-	-		
Medical cost rate						
+1%	-	-	1,872	6,357		
-1%			(1,461)	(4,638)		

The above sensitivity analyses are based on a change in an assumption while holding all other assumptions constant. In practice, this is unlikely to occur, and changes in some of the assumptions may be correlated. When calculating the sensitivity of the defined benefit obligation to significant actuarial assumptions the same method (present value of the defined benefit obligation calculated with the projected unit credit method at the end of the reporting period) has been applied as when calculating the pension liability recognised within the statement of financial position.

Wigton Windfarm Limited

Notes to the Financial Statements

31 March 2023

(expressed in Jamaican dollars unless otherwise indicated)

15. Pension and Other Post-Employment Benefits (Continued)

Risks associated with pension and other post-employment benefit plans

Through its defined benefit pension plan and other post-employment benefit plans, the Group is exposed to a number of risks, the most significant of which are detailed below:

Asset volatility

The plan liabilities are calculated using a discount rate set with reference to Government of Jamaica bond yields; if plan assets underperform this yield, this will create a deficit.

As the plan matures, the Group intends to reduce the level of investment risk by investing more in assets that better match the liabilities.

The Group believes that due to the long-term nature of the plan liabilities, a level of continuing equity investment is an appropriate element of the Group's long-term strategy to manage the plans efficiently. See below for more details on the Group's asset-liability matching strategy.

Changes in bond yields

A decrease in Government of Jamaica bond yields will increase plan liabilities, although this will be partially offset by an increase in the value of the plans' Fixed Income Fund holdings.

Higher inflation will lead to higher liabilities. The majority of the plan's assets are unaffected by fixed interest investments, meaning that an increase in inflation will reduce the surplus or create a deficit.

Life expectancy

125 | Annual Report 2023

The majority of the plan's obligations are to provide benefits for the life of the member, so increases in life expectancy will result in an increase in the plan's liabilities. This is particularly significant, where inflationary increases result in higher sensitivity to changes in life expectancy.

The Group ensures that the investment positions are managed within an asset-liability matching (ALM) framework that has been developed to achieve long-term investments that are in line with the obligations under the pension scheme. Within this framework, the Group's ALM objective is to match assets to the pension obligations by investing in long-term fixed interest securities with maturities that match the benefit payments as they fall due. The Group actively monitors how the duration and the expected yield of the investments are matching the expected cash outflows arising from the pension obligations. The Group has not changed the processes used to manage its risks from previous periods. The Group does not use derivatives to manage its risk. Investments are well diversified, such that the failure of any single investment would not have a material impact on the overall level of assets. A large portion of assets in 2023 were invested in the Equity Fund.

The weighted average duration of the pension defined benefit obligation is 44 years, and the weighted average duration of the medical defined benefit obligation is 36 years.

Wigton Windfarm Limited

Notes to the Financial Statements

31 March 2023

(expressed in Jamaican dollars unless otherwise indicated)

16. Deferred Income Taxes

Deferred income taxes are calculated in full on temporary differences under the liability method using a principal tax rate of 33 1/3%.

The movement on the net deferred income tax liability account is as follows:

	The Group and	The Group and the Company		
	2023 \$'000	Restated 2022 \$'000		
At 1 April	962,359	855,254		
Charged to profit or loss (Note 10)	495,632	99,615		
Credited to other comprehensive income	250	7,490		
At 31 March	1,458,241	962,359		

Deferred income tax assets and liabilities are offset when there is a legally enforceable right to set off current tax assets against current tax liabilities and when the deferred income taxes relate to the same fiscal authority. The following amounts, determined after appropriate offsetting, are shown in the statement of financial position:

	The Group and	The Group and the Company		
	2023 \$'000	Restated 2022 \$'000		
Deferred income tax assets	46,960	72,827		
Deferred income tax liabilities	(1,505,201)	(1,035,186)		
	(1,458,241)	(962,359)		

The timing of recoverability and settlement of recognised deferred income tax assets and liabilities, respectively, that are assessed to be more than 12 months from year-end, are shown below:

	The Group and	The Group and the Company		
	2023 \$'000	Restated 2022 \$'000		
Deferred income tax assets	44,748	65,054		
Deferred income tax liabilities	(1,485,970)	(1,028,265)		

Annual Report 2023 The road to Diversification The road to Diversification 126

Wigton Windfarm Limited Notes to the Financial Statements

31 March 2023

(expressed in Jamaican dollars unless otherwise indicated)

16. Deferred Income Taxes (Continued)

The movement in deferred tax assets and liabilities during the period is as follows:

	The Group and the Company					
Deferred tax liabilities -	Pension Plan Asset \$'000	Unrealised Foreign Exchange Losses/ (Gains) \$'000	Accelerated Tax Depreciation \$'000	Right-of-Use Asset \$'000	Interest Receivable \$'000	Total \$'000
At 1 April 2021, as restated	273	381,305	(1,282,740)	(49,979)	(466)	(951,607)
Recognised in profit or loss	(1,403)	(388,022)	293,046	14,746	261	(81,372)
Recognised in other comprehensive income	(2,207)	-	-	-	-	(2,207)
At 31 March 2022, as restated	(3,337)	(6,717)	(989,694)	(35,233)	(205)	(1,035,186)
Recognised in profit or loss	(1,763)	(8,953)	(460,275)	1,680	(3,357)	(472,668)
Recognised in other comprehensive income	2,653	-	-	-	-	2,653
At 31 March 2023	(2,447)	(15,670)	(1,449,969)	(33,553)	(3,562)	(1,505,201)

Page 55

Wigton Windfarm Limited
Notes to the Financial Statements
31 March 2023

(expressed in Jamaican dollars unless otherwise indicated)

16. Deferred Income Taxes (Continued)`

	The Group and the Company					
Deferred tax assets -	Interest Payable \$'000	Post- Employment Benefit Obligation \$'000	Lease Liability \$'000	Tax Losses \$'000	Others \$'000	Total \$'000
At 1 April 2021, as restated	6,920	11,053	54,103	22,733	1,544	96,353
Recognised in profit or loss	(784)	2,239	(14,848)	(4,942)	92	(18,243)
Recognised in other comprehensive income	-	(6,319)	-	-	1,036	(5,283)
At 31 March 2022, as restated	6,136	6,973	39,255	17,791	2,672	72,827
Recognised in profit or loss	(5,532)	1,291	(902)	(17,791)	(30)	(22,964)
Recognised in other comprehensive income	-	(5,318)	-	-	2,415	(2,903)
At 31 March 2023	604	2,946	38,353	-	5,057	46,960

Page 56

127 | Annual Report 2023 The road to Diversification Annual Report 2023 The road to Diversification 128

Page 58

Wigton Windfarm Limited

Notes to the Financial Statements 31 March 2023

(expressed in Jamaican dollars unless otherwise indicated)

16. Deferred Income Taxes (Continued)`

Tax (credit)/charge relating to components of other comprehensive income is as follows:

	The Gro	up and the Comp	any
		2023	
	Before Tax \$'000	Tax Effect \$'000	After Tax \$'000
Changes in the fair value of financial assets at fair value through other comprehensive income (Note 13) Remeasurements of pension and other post-employment	7,243	(2,415)	4,828
benefits (Note 15)	(7,995)	2,665	(5,330)
	(752)	250	(502)
	F	Restated 2022	
	Before Tax \$'000	Tax Effect \$'000	After Tax \$'000
Changes in the fair value of financial assets at fair value through other comprehensive income (Note 13) Remeasurements of pension and other post-employment	3,109	(1,036)	2,073
benefits (Note 15)	(25,578)	8,526	(17,052)
	(22,469)	7,490	(14,979)

17. Accounts Receivable

	The Group and the Company		
	2023 \$'000	2022 \$'000	
Trade	180,742	254,710	
Prepayments	24,884	44,773	
Taxation recoverable - General Consumption Tax	4,096	2,772	
Other	13,022	9,539	
	222,744	311,794	

18. Inventories

	The Group The Compa		any	
	2023 \$'000	2022 \$'000	2023 \$'000	2022 \$'000
Solar panels	13,062	-	-	-
Oil and other supplies	19,529	22,563	19,529	22,563
	32,591	22,563	19,529	22,563

There was no write-down of inventories for the years ended 31 March 2023 and 2022.

No inventory item has been pledged as security for any liabilities of the Group and Company.

Wigton Windfarm Limited

Notes to the Financial Statements

31 March 2023

(expressed in Jamaican dollars unless otherwise indicated)

19. Related Party Transactions and Balances

Key management personnel compensation

The remuneration of members of key management during the year was as follows:

	The Group and the Company	
	2023 \$'000	2022 \$'000
Wages and salaries	41,093	45,944
Pension benefits	3,383	3,534
Payroll taxes – Employer's Contribution	2,246	2,848
Other post-employment benefits	3120	1,066
Other	8,207	20,045
	58,049	73,437
		<u></u>

The following have been charged in arriving at profit before income tax:

	The Group and	The Group and the Company	
	2023 \$'000	2022 \$'000	
Directors' emoluments –			
Director fees (Note 7)	12,153	12,600	
Management remuneration	19,072	21,530	

20. Cash and Cash Equivalents

	The Group and the Company	
	2023 \$'000	2022 \$'000
Cash at bank and in hand	253,308	182,085
Short-term deposits	1,400,996	582,772
Resale agreements	2,168,426	3,065,078
	3,822,730	3,829,935

The weighted average effective interest rate at the year-end was 4.33% (2022 - 3.75%) on US\$, 6.00% (2022 - 5.03%) on J\$ short-term deposits.

Notes to the Financial Statements **31 March 2023**

(expressed in Jamaican dollars unless otherwise indicated)

21. Accounts Payable

	The Group		The Company	
	2023 \$'000	2022 \$'000	2023 \$'000	2022 \$'000
Accruals	38,037	41,222	38,037	41,222
Contract liabilities (Note 12)	201,178	-	201,178	-
General Consumption Tax	25,044	34,699	25,044	34,699
Transaction fee payable - bond restatement	-	163,618	-	163,618
Other payables	42,206	66,582	22,635	66,582
<u> </u>	306,465	306,121	286,894	306,121

Contract liabilities

As disclosed in Note 12, as at 31 March 2023, the Wigton-IEC Joint Venture, through the Company, has received an amount totaling \$201,178,000 in line with the stipulations of the contract. This is presented as part of restricted cash with a corresponding liability recognised until such time that the Company and IEC, through the Wigton-IEC Joint Venture, has satisfied its performance obligations in relation to the contract phase. Consequently, at such time, Wigton-IEC Joint Venture will recognise the amount as revenue.

As at 31 March 2023, no revenues have been recognised in line with the recognised contract liabilities.

22. Share Capital

	The Group and the Company Stated Number of Capital -			
	Number of Authorised Shares \$'000	Number of Issued Shares \$'000		Total \$'000
At the beginning and end of the year	11,000,000	11,000,000	202,598	202,598

On 22 May 2019, the Group became a listed entity on the Jamaica Stock Exchange (JSE) on the main market, all ordinary shares were authorised for issue with no par value.

There were no new shares issued as at and for the year ended 31 March 2023 and 2022.

Wigton Windfarm Limited

Notes to the Financial Statements

31 March 2023

(expressed in Jamaican dollars unless otherwise indicated)

23. Capital Grants

This represents a grant received from the Dutch Government to assist in the construction of the wind turbines and will be amortised over the useful lives of the assets.

	The Group and the Company	
	2023 \$'000	2022 \$'000
Cost of grant	403,495	403,495
Accumulated amortisation -		
At 1 April	360,926	340,752
Amortisation charge for the year (Note 6)	20,174	20,174
At 31 March	381,100	360,926
Net book value	22,395	42,569

24. Long-Term Liabilities

These represent capital raised by the Group by way of a placement of a series of JMD-denominated senior secured bonds:

	Bond A	Bond B
Principal - payable in quarterly instalments	3,900,000	-
Principal - payable in full at maturity	-	1,900,000
Interest rate - coupon payment on a quarterly basis	6.30%	7.25%
Maturity date	13 September	14 March
	2026	2027

The table below details changes in the Group's liabilities during the year:

	The Group and the Company	
	2023 \$'000	2022 \$'000
At 1 April	5,311,588	5,600,001
Interest charges for the year (Note 9)	367,504	442,165
Amortisation of upfront fees (Note 9)	47,673	15,734
Payment of principal	(868,000)	-
Payment of interest	(385,503)	(444,339)
Additional loans received during the year	161,758	-
Gain on restatement of long-term liabilities (Note 9)	-	(128,176)
Additional upfront fees on loan	-	(173,797)
At 31 March	4,635,020	5,311,588
Less: Current portion	(869,812)	(886,408)
	3,765,208	4,425,180
	<u> </u>	

Notes to the Financial Statements 31 March 2023

(expressed in Jamaican dollars unless otherwise indicated)

24. Long-Term Liabilities (Continued)

Long-term liabilities

The reconciliation of the outstanding balances as at 31 March are shown below:

	The Group and the Company	
	2023 \$'000	2022 \$'000
Senior Secured Bonds:		
Bond A	2,163,996	2,877,486
Bond B	1,899,990	1,899,990
Unamortised upfront fees on loan	(298,778)	(352,296)
	3,765,208	4,425,180
Principal payable	868,000	868,000
Interest payable	1,812	18,408
	4,635,020	5,311,588

The maturity profile of the Group's borrowings at the end of the reporting period are as follows:

	The Group and	the Company
	2023 \$'000	2022 \$'000
0-12 months	869,812	886,408
1-5 years	3,765,208	4,425,180
	4,635,020	5,311,588

The carrying amounts and fair value of the non-current borrowings are as follows:

The Group and the Company

Carrying	amount	Fair	value
2023 \$'000	2022 \$'000	2023 \$'000	2022 \$'000
3,765,208	4,425,180	5,545,259	6,688,046

Wigton Windfarm Limited

Notes to the Financial Statements

31 March 2023

(expressed in Jamaican dollars unless otherwise indicated)

25. Leases

The Group leases an office space as well as parcels of land for its wind farm operations. These lease contracts are typically made for fixed periods of 5 and 20 years, respectively.

The following table shows the reconciliation of the amounts recognised in the statement of financial position:

The Group and the Company	
2023 \$'000	2022 \$'000
100,660	105,698
19,802	19,802
95,258	97,964
115,060	117,766
	2023 \$'000 100,660 19,802 95,258

The movement of the amounts recognised relating to leases are shown below:

	The Group and the Company	
	Lease liabilities \$'000	Right-of- use assets \$'000
At 1 April 2021	162,310	149,936
Impact of remeasurements	(31,087)	(31,087)
Payment of lease principal	(19,228)	-
Interest charges for the year (Note 9)	5,771	-
Amortisation of right-of-use assets (Note 7)	-	(13,151)
At 31 March 2022	117,766	105,698
Impact of remeasurements	10,496	10,496
Payment of lease principal	(21,204)	-
Interest charges for the year (Note 9)	9,169	-
Amortisation of right-of-use assets (Note 7)	-	(14,513)
Others	(1,167)	(1,021)
At 31 March 2023	115,060	100,660

26. Dividends

2023	2022
\$'000	\$'000
60,005	200,200
0.0055	0.0182
1 December 2022	13 December 2021
6 January 2023	17 January 2022
	\$'000 60,005 0.0055 1 December 2022

There were no dividends declared subsequent to the year end.

Wigton Windfarm Limited

Notes to the Financial Statements **31 March 2023**

(expressed in Jamaican dollars unless otherwise indicated)

27. Cash Flows from Operating Activities

(a) The Group

	2023 \$'000	Restated 2022 \$'000
Net profit	308,645	437,400
Items not affecting cash:		
Depreciation (Notes 7 and 11)	730,757	692,815
Gain on sale of property, plant and equipment	-	(650)
Share in net loss of associate (Note 12)	9,388	40
Share in net profit of joint venture (Note 12)	(5,007)	-
Interest income (Note 6)	(206,844)	(131,100)
Interest expense on loans (Notes 9 and 24)	367,504	442,165
Interest charge on lease liability (Notes 9 and 25)	9,169	5,771
Gain on restatement of long-term liabilities (Notes 9 and 24)	-	(128,176)
Pension plan liability	6,554	7,875
Post-employee benefit obligation	4,064	6,907
Taxation (Note 10)	327,948	104,557
Amortisation of upfront fees on loan (Notes 9 and 24)	47,673	15,734
Amortisation of grant (Notes 6 and 23)	(20,174)	(20,174)
Amortisation of right-of-use asset (Note 25)	14,513	13,151
Exchange loss/(gain) on foreign balances	47,010	(95,872)
	1,641,200	1,350,443
Change in operating assets and liabilities:		
Inventory	(10,028)	(14,530)
Accounts receivable	89,050	122,257
Accounts payable	344	224,344
	1,720,566	1,682,514
Contributions to retirement fund, net of benefit payments	(12,034)	(12,275)
Tax paid	(49,248)	(92,235)
Cash provided by operating activities	1,659,284	1,578,004

Wigton Windfarm Limited

Notes to the Financial Statements 31 March 2023

(expressed in Jamaican dollars unless otherwise indicated)

27. Cash Flows from Operating Activities (Continued)

(b) The Company

	2023 \$'000	Restated 2022 \$'000
Net profit	325,532	437,440
Items not affecting cash:		
Depreciation (Notes 7 and 11)	730,757	692,815
Gain on sale of property, plant and equipment	-	(650)
Interest income (Note 6)	(206,844)	(131,100)
Interest expense on loans (Notes 9 and 24)	367,504	442,165
Interest charge on lease liability (Notes 9 and 25)	9,169	5,771
Gain on restatement of long-term liabilities (Notes 9 and 24)	-	(128,176)
Pension plan liability	6,554	7,875
Post-employee benefit obligation	4,064	6,907
Taxation (Note 10)	327,948	104,557
Amortisation of upfront fees on loan (Notes 9 and 24)	47,673	15,734
Amortisation of grant (Notes 6 and 23)	(20,174)	(20,174)
Amortisation of right-of-use asset (Note 25)	14,513	13,151
Exchange (gain)/loss on foreign balances	47,010	(95,872)
	1,653,706	1,350,443
Change in operating assets and liabilities:		
Inventory	3,034	(14,530)
Accounts receivable	89,050	122,257
Accounts payable	(19,227)	224,344
	1,726,563	1,682,514
Contributions to retirement fund, net of benefit payments	(12,034)	(12,275)
Tax paid	(49,248)	(92,235)
Cash provided by operating activities	1,665,281	1,578,004

Wigton Windfarm Limited

Notes to the Financial Statements **31 March 2023**

(expressed in Jamaican dollars unless otherwise indicated)

28. Restatement

A restatement was made to the Group and Company's financial statements for the year ended 31 March 2022. The elements underlying the restatement are as follows:

- In 2023, Tax Administration Jamaica communicated to the Company that independent power producers (IPPs) whose business is the generation of electricity (like the Company), come within the scope of Office of Utilities Regulation (OUR) (as regulated entities) and are therefore subject to tax at the rate of 33 1/3% (compared to the 25% tax rate for unregulated entities). The Company has historically utilised a tax rate of 25%.
- In addition, prior to the Company becoming a listed entity in May 2019, it was a subsidiary of a government entity. As a subsidiary of a government entity, the Company should have been subjected to a 0% tax rate up until 31 March 2019. Beginning 2020 to 2022, the Company, as a listed regulated entity, would have been subject to the 33 1/3% tax rate. This has resulted in no recognition of income tax during the financial years prior to May 2019. As a result of this, the deferred taxes previously recognised were reversed while tax losses accumulated up to 2013 were assessed to be still available for set off up to 2023.

The above restatement had an impact on net profit for the period ended 31 March 2022 and the statement of financial position for 31 March 2022 and 1 April 2021.

The tables below reflect the effects of the above restatement on the Consolidated and Company Statements of Comprehensive Income for the year ended 31 March 2022, the Consolidated and Company Statement of Financial Position as at 31 March 2022 and 1 April 2021, and the Consolidated and Company Statement of Cash Flows for the year ended 31 March 2022.

Wigton Windfarm Limited

Notes to the Financial Statements

31 March 2023

(expressed in Jamaican dollars unless otherwise indicated)

28. Restatement (Continued)

The table below reflects the effect of the above restatement on the Consolidated Statement of Comprehensive Income for the year ended 31 March 2022:

	As previously stated \$'000	Restatement \$'000	Restated \$'000
Sales	2,049,232	-	2,049,232
Cost of sales	(819,572)	-	(819,572)
Gross Profit	1,229,660	_	1,229,660
Other income	255,615	-	255,615
General administrative expenses	(607,784)	-	(607,784)
Operating Profit	877,491	-	877,491
Finance expense, net	(335,494)	-	(335,494)
Share of net loss of associate	(40)		(40)
Profit before Taxation	541,957	-	541,957
Taxation	(69,871)	(34,686)	(104,557)
Net Profit	472,086	(34,686)	437,400
Other Comprehensive Income, net of taxes - Items that will not be reclassified to profit or loss - Changes in the fair value of equity investments at fair			
value through other comprehensive income Remeasurements of pension and other post-employment	(2,332)	259	(2,073)
benefits	19,183	(2,131)	17,052
Total other comprehensive income, net of taxes	16,851	(1,872)	14,979
Total Comprehensive Income	488,937	(36,558)	452,379
Earnings per stock unit	\$0.04	\$0.00	\$0.04

Page 68 **Wigton Windfarm Limited**

Wigton Windfarm Limited

Notes to the Financial Statements 31 March 2023

(expressed in Jamaican dollars unless otherwise indicated)

28. Restatement (Continued)

The table below reflects the effect of the above restatement on the Company Statement of Comprehensive Income for the year ended 31 March 2022:

	As previously stated \$'000	Restatement \$'000	Restated \$'000
Sales	2,049,232	-	2,049,232
Cost of sales	(819,572)	-	(819,572)
Gross Profit	1,229,660	_	1,229,660
Other income	255,615	-	255,615
General administrative expenses	(607,784)	-	(607,784)
Operating Profit	877,491	-	877,491
Finance expense, net	(335,494)	-	(335,494)
Profit before Taxation	541,997		541,997
Taxation	(69,871)	(34,686)	(104,557)
Net Profit	472,126	(34,686)	437,440
Other Comprehensive Income, net of taxes - Items that will not be reclassified to profit or loss - Changes in the fair value of equity investments at fair			
value through other comprehensive income Remeasurements of pension and other post-employment	(2,332)	259	(2,073)
benefits	19,183	(2,131)	17,052
Total other comprehensive income, net of taxes	16,851	(1,872)	14,979
Total Comprehensive Income	488,977	(36,558)	452,419

Notes to the Financial Statements

31 March 2023

(expressed in Jamaican dollars unless otherwise indicated)

28. Restatement (Continued)

The table below reflects the effect of the above restatement on the Consolidated Statement of Financial Position as at 31 March 2022:

Non-current assetsProperty, plant and equipment6,442,605-6,442,6Investment in associate137,492-137,4	492
Investment in associate 137,492 - 137,	492 698 014
-,-	698 014
	014
Right-of-use assets 105,698 - 105,0	
·	890
Financial assets at fair value through other	890
	–
Total non-current assets	<u> 699</u>
Current assets	
Inventories 22,563 - 22,	563
Accounts receivable 311,794 - 311,	
	398
Cash and cash equivalents 3,829,935 3,829,935 3,829,935	
Total current assets 4,313,709 (85,019) 4,228,	
Current liabilities	
Accounts payable 304,087 2,034 306,	121
	802
Current portion of long-term liabilities 886,408 - 886,	
Total current liabilities 1,210,297 2,034 1,212,	
Net current assets 3,103,412 (87,053) 3,016,	
Total assets, net of current liabilities 9,816,111 (87,053) 9,729,	
Equity Share capital 202,598 - 202,	508
Retained earnings 4,305,112 (327,643) 3,977,	
Total equity 4,507,710 (327,643) 4,180,0	J07
Non-current liabilities	
Capital grants 42,569 - 42,5	569
Lease liabilities 97,964 - 97,9	
Long-term liabilities 4,425,180 - 4,425,	
Post-employment benefit obligation 20,919 - 20,9	
Deferred tax liabilities 721,769 240,590 962,3	359
Total non-current liabilities 5,308,401 240,590 5,548,9	991
Total equity and non-current liabilities 9,816,111 (87,053) 9,729,0	058

139 | Annual Report 2023 The road to Diversification Annual Report 2023 The road to Diversification

Wigton Windfarm Limited

Notes to the Financial Statements 31 March 2023

(expressed in Jamaican dollars unless otherwise indicated)

28. Restatement (Continued)

The table below reflects the effect of the above restatement on the Company Statement of Financial Position as at 31 March 2022:

	As previously stated \$'000	Restatement \$'000	Restated \$'000
Non-current assets	•	·	·
Property, plant and equipment	6,442,605	-	6,442,605
Investment in associate	137,532	-	137,532
Right-of-use assets	105,698	-	105,698
Pension plan assets	10,014	-	10,014
Financial assets at fair value through other comprehensive			
income	16,890		16,890
Total non-current assets	6,712,739	<u> </u>	6,712,739
Current assets			
Inventories	22,563	-	22,563
Accounts receivable	311,794	-	311,794
Taxation recoverable	149,417	(85,019)	64,398
Cash and cash equivalents	3,829,935	-	3,829,935
Total current assets	4,313,709	(85,019)	4,228,690
Current liabilities			
Accounts payable	304,087	2,034	306,121
Current portion of lease liabilities	19,802	-	19,802
Current portion of long-term liabilities	886,408	-	886,408
Total current liabilities	1,210,297	2,034	1,212,331
Net current assets	3,103,412	(87,053)	3,016,359
Total assets, net of current liabilities	9,816,151	(87,053)	9,729,098
Equitor			
Equity Share capital	202,598	_	202,598
Retained earnings	4,305,152	(327,643)	3,977,509
Total equity	4,507,750	(327,643)	4,180,107
Non-current liabilities			
Capital grants	42,569		42,569
Lease liabilities	97,964	<u>-</u>	42,569 97,964
Long-term liabilities	4,425,180	- -	4,425,180
Post-employment benefit obligation	20,919	- -	20,919
Deferred tax liabilities	721,769	240,590	962,359
Total non-current liabilities	5,308,401	240,590	5,548,991
Total equity and non-current liabilities	9,816,151	(87,053)	9,729,098

Wigton Windfarm Limited

Notes to the Financial Statements

31 March 2023

(expressed in Jamaican dollars unless otherwise indicated)

28. Restatement (Continued)

The table below reflects the effect of the above restatement on the Consolidated Statement of Cash Flows for the year ended 31 March 2022:

Net profit	As previously stated \$'000 472,086	Restatement \$'000 (34,686)	Restated \$'000 437,400
Items not affecting cash:	600.045		600.045
Depreciation	692,815	-	692,815
Gain on sale of property, plant and equipment	(650)	-	(650)
Share in net loss of associate	40	-	40
Interest income	(131,100)	-	(131,100)
Interest expense on loan	442,165	-	442,165
Interest charge on lease liability	5,771	-	5,771
Gain on restatement of long-term liabilities	(128,176)	-	(128,176)
Pension plan liability	7,875	-	7,875
Post-employee benefit obligation	6,907	-	6,907
Taxation	69,871	34,686	104,557
Amortisation of upfront fees on loan	15,734	-	15,734
Amortisation of grant	(20,174)	_	(20,174)
Amortisation of right-of-use asset	13,151	-	13,151
Exchange gain on foreign balances	(95,872)	-	(95,872)
	1,350,443		1,350,443
Change in operating assets and liabilities:			
Inventory	(14,530)	-	(14,530)
Accounts receivable	122,257	_	122,257
Accounts payable	224,344	_	224,344
	1,682,514		1,682,514
Contributions to retirement fund, net of benefit payments	(12,275)	-	(12,275)
Tax paid	(92,235)	-	(92,235)
Cash provided by operating activities	1,578,004		1,578,004

The road to Diversification **141** | Annual Report 2023 The road to Diversification Annual Report 2023

Wigton Windfarm Limited

Notes to the Financial Statements **31 March 2023**

(expressed in Jamaican dollars unless otherwise indicated)

28. Restatement (Continued)

The table below reflects the effect of the above restatement on the Company Statement of Cash Flows for the year ended 31 March 2022:

	As previously stated \$'000	Restatement \$'000	Restated \$'000
Net profit	472,126	(34,686)	437,440
Items not affecting cash:			
Depreciation	692,815	-	692,815
Gain on sale of property, plant and equipment	(650)	-	(650)
Interest income	(131,100)	-	(131,100)
Interest expense on loan	442,165	-	442,165
Interest charge on lease liability	5,771	-	5,771
Gain on restatement of long-term liabilities	(128,176)	-	(128,176)
Pension plan liability	7,875	-	7,875
Post-employee benefit obligation	6,907	-	6,907
Taxation	69,871	34,686	104,557
Amortisation of upfront fees on loan	15,734	-	15,734
Amortisation of grant	(20,174)	-	(20,174)
Amortisation of right-of-use asset	13,151	-	13,151
Exchange gain on foreign balances	(95,872)	-	(95,872)
	1,350,443	-	1,350,443
Change in operating assets and liabilities:			
Inventory	(14,530)	-	(14,530)
Accounts receivable	122,257	-	122,257
Accounts payable	224,344	-	224,344
	1,682,514		1,682,514
Contributions to retirement fund, net of benefit payments	(12,275)	-	(12,275)
Tax paid	(92,235)		(92,235)
Cash provided by operating activities	1,578,004		1,578,004

Wigton Windfarm Limited

Notes to the Financial Statements **31 March 2023**

(expressed in Jamaican dollars unless otherwise indicated)

28. Restatement (Continued)

The table below reflects the effect of the above restatement on the Consolidated and Company Statements of Financial Position as at 1 April 2021:

Non-current assets	As previously stated \$'000	Restatement \$'000	Restated \$'000
	6,913,397		6,913,397
Property, plant and equipment Right-of-use assets	149,936	-	149,936
Total non-current assets			
Total non-current assets	7,063,333		7,063,333
Current assets			
Inventories	8,033	-	8,033
Accounts receivable	434,051	_	434,051
Taxation recoverable	51,167	(51,167)	-
Cash and cash equivalents	3,241,427	-	3,241,427
Total current assets	3,734,678	(51,167)	3,683,511
Current liabilities			
Accounts payable	79,743	_	79,743
Taxation payable		24,929	24,929
Current portion of lease liabilities	16,405	- 1,025	16,405
Current portion of long-term liabilities	20,760	-	20,760
Total current liabilities	116,908	24,929	141,837
Net current assets	3,617,770	(76,096)	3,541,674
Total assets, net of current liabilities	10,681,103	(76,096)	10,605,007
Equity			
Share capital	202,598	_	202,598
Retained earnings	4,016,375	(291,085)	3,725,290
Total equity	4,218,973	(291,085)	3,927,888
		(===,===)	3,021,000
Non-current liabilities			
Capital grants	62,743	_	62,743
Lease liabilities	145,905	_	145,905
Long-term liabilities	5,579,241	_	5,579,241
Post-employment benefit obligation	33,158	-	33,158
Pension plan liability	818	_	818
Deferred tax liabilities	640,265	214,989	855,254
Total non-current liabilities	6,462,130	214,989	6,677,119
Total equity and non-current liabilities	10,681,103	(76,096)	10,605,007

Wigton Windfarm Limited

Notes to the Financial Statements **31 March 2023**

(expressed in Jamaican dollars unless otherwise indicated)

29. Subsequent event

The Company had always been using the statutory tax rate of 25%, and during the current year, received communication from the Tax Administration Jamaica that the rate applicable to independent power producers should be 33 1/3% as discussed in Note 28. As a result, the financial statements for the year ended 31 March 2023, are prepared utilising the tax rate of 33 1/3%.

On 14 July 2023, the Company received a formal correspondence from the Tax Administration Jamaica stating that the Honourable Minister of Finance and Public Service has indicated his intention that effective for taxable years ending in 2023, to amend the income tax rate applicable for independent power producers regulated by the Office of Utilities Regulation which generate electrical energy wholly or mainly from renewable sources, to a standard corporate tax rate of 25% from the higher tax regime 33 1/3% utilised by certain regulated entities, in keeping with the Government of Jamaica's policy to facilitate growth in the renewable energy sector.

As the date of announcement was made subsequent to year-end, the tax balances of the Company were determined using the 33 1/3% prevailing tax rate in place as at 31 March 2023. This was assessed to be in line with the provisions of IAS 12, *Income Taxes*, as the announcement of the lower tax rate was not deemed substantively enacted as at 31 March 2023. Upon enactment into law, it is expected that the standard corporate income tax rate of 25% would be effective and the relevant adjustments to the tax rate would be made for the 2023 tax filing utilising the lower tax rate of 25%. The related effects of the rate reduction will be recognized in the consolidated and company financial statements upon enactment or substantive enactment if earlier, which is anticipated to occur during the financial year ending 31 March 2024 (adjusted beginning second quarter of fiscal year ending 31 March 2024).

Had this rate change been substantively enacted as at 31 March 2023 and hence the tax balances been reflected using the 25% income tax rate, the balances as at and for the year ended 31 March 2023, would be as follows:

		The Group	
	Balances determined under 33 1/3% tax rate	Balances determined under 25% tax rate	Change
	\$'000	\$'000	\$'000
Profit before taxation	636,593	636,593	-
Income tax (expense)/credit	(327,948)	65,370	393,318
Net profit for the year	308,645	701,963	393,318
Other comprehensive income, net of taxes	502	564	62
Total comprehensive income	309,147	702,527	393,380
Earnings per stock unit	\$0.03	\$0.06	\$0.03
Taxation recoverable	281,330	310,150	28,820
Deferred tax liabilities	1,458,241	1,093,681	(364,560)

Wigton Windfarm Limited

Notes to the Financial Statements **31 March 2023**

(expressed in Jamaican dollars unless otherwise indicated)

29. Subsequent event (Continued)

Had this rate change been substantively enacted as at 31 March 2023 and hence the tax balances been reflected using the 25% income tax rate, the balances as at and for the year ended 31 March 2023, would be as follows:

	The Company		
	Balances determined under 33 1/3% tax rate	Balances determined under 25% tax rate	Change
	\$'000	\$'000	\$'000
Profit before taxation	653,480	653,480	-
Income tax (expense)/credit	(327,948)	65,370	393,318
Net profit for the year	325,532	718,850	393,318
Other comprehensive income, net of taxes	502	564	62
Total comprehensive income	326,034	719,414	393,380
Taxation recoverable	281,330	310,150	28,820
Deferred tax liabilities	1,458,241	1,093,681	(364,560)

WIGTON WINDFARM LIMITED

FORM OF PROXY

l	of		being a
mer	nber of Wigton Windfarm Limited hereby appoint		
(TRI	N or failin	g him	
	(TRN) of		
my l	Proxy to vote for me and on my behalf at the Annual General Meetir	ng of the C	Company to be
helc	l on Wednesday, April 14, 2024 at 11 a.m. and at any adjournment th	nereof.	
The	Proxy will vote on the undermentioned resolutions as indicated:		
	·	FOR	A C A INICT
	SOLUTIONS*	FOR	AGAINST
1.	Adoption of the Audited Financial Statements for the year ended		
	March 31, 2023 and the Reports of the Auditors and Directors		
	thereon		
2.	Ratification and Declaration of Dividend		
3.	Retirement and Re-election of M. Georgia Gibson Henlin		
4.	Retirement and Re-election of Jacqueline M. Stewart Lechler		
5.	Retirement and Re-election of Omar Azan		
6.	Approval of the Directors' Remuneration set out in the Audited		
	Financial Statements for the year ended March 31, 2023		
7.	Directors' Remuneration for the year ended March 31, 2025 be		
	fixed by the Nominations, Compensation and Human Resources		
	Committee of the Board of Directors		
8.	Appointment and Remuneration of the Auditors		
	the full text of the Resolutions please refer to the Notice of the Annual General Mo	eeting which	is included in the
Sian	and this day of 2024 Signature		

Notes:

- (a) This Form of Proxy shall, unless the contrary is stated thereon, be valid as well for any adjournment of the meeting as for the meeting to which it relates and need not be witnessed.
- (b) If the appointer is a corporation, this form must be under its common seal or under the hand of an officer or attorney duly authorized.
- (c) To be valid, this Form of Proxy must be lodged with the Secretary of the Company at 36 Trafalgar Road, Kingston 10, St. Andrew or via email to wwfja.com not less than forty-eight (48) hours before the time fixed for the Meeting.
- (d) The Form of Proxy must bear stamp duty of one hundred dollars (J\$100.00) which may be in the form of adhesive stamp duty cancelled by the person signing the Proxy Form.

GREEN ENERGY

